#### **AGENDA**

#### VANCE COUNTY BOARD OF COMMISSIONERS

#### February 2, 2015

	Invocation		Rev. Mary Anderson, Associate Pastor Shiloh Baptist Church
1.	Appointment	6:00 p.m.	Special Recognition Rock Bridge Cemetery Preservation, Inc.
2.	Public Hearing	6:15 p.m.	Frankie Nobles, Animal Control Chief Animal Control Ordinance Amendment
3.	Public Hearing	6:45 p.m.	Diane Cox, Council of Governments CDBG Closeout

- 4. Public Comments (for those registered to speak by 5:45 p.m. each speaker is limited to five minutes)
- 5. Water District Board
  - a. Water Planning Committee Report
- **6.** Committee Reports and Recommendations
  - a. Human Resources Committee
  - b. Properties Committee
  - c. Public Safety Committee
  - d. Education Committee
- 7. County Attorney's Report
  - a. REO Properties
- 8. County Manager's Report
  - a. Comments
  - b. Farmers Market HVAC
- 9. Consent Agenda Items
  - a. Budget Amendments
  - b. Tax Refunds and Releases
  - c. Ambulance Charge-Offs
  - d. Monthly Reports
  - e. Minutes

- **10.**
- Miscellaneous
  a. Appointments
- 11.
- Closed Session
  a. Legal Matter

#### AGENDA APPOINTMENT FORM

February 2, 2015

Name: Chairman Archie B. Taylor, Jr.

Name of Organization:

Purpose of appearance: Recognition of Rock Bridge Cemetery Preservation, Inc.

**Request of Board**: No Request

#### Rock Bridge Cemetery Preservation, Inc.

- Rock Bridge Cemetery Preservation, Inc. is a group consisting of dedicated volunteers who have worked for over two years now to renovate the historic cemetery;
- Members of the group are survivors of those buried in the historic cemetery, begun in 1900 by Harriet & Henderson Yarns, Inc. as a burial site for its workers and their families;
- They have led efforts and continue to do so to change the cemetery from an overgrown, wooded area, with very few gravesites visible, to a four-acre cemetery covered with grassy areas now free of thick underbrush and overgrown trees;
- They have worked with other local groups, including associates at the Walmart Distribution Center, to do major work in the cemetery to eliminate unwanted vegetation, fill in sunken graves, spread gravel for pathways through the cemetery and taken steps to maintain the grounds to keep them free of weeds and growth;
- Many of the unmarked graves now have white, wooden crosses marking them;
- Rock Bridge Cemetery Preservation, Inc. has plans to continue beautification of the cemetery;
- Rock Bridge Cemetery Preservation, Inc. has recently obtained status as a 501C-3 nonprofit organization.

The people active in the Rock Bridge Cemetery Preservation, Inc., symbolize how a group of dedicated people can work together to make a positive impact and transform a neglected cemetery into a once again beautiful resting place for loved ones. They truly exemplify the pride and dedication that is sought from all of our citizens to improve the appearance of our county.

#### AGENDA APPOINTMENT FORM

February 2, 2015

*Name*: Frankie Nobles

*Name of Organization*: Vance County Animal Control

Purpose of appearance: Public Hearing - Animal Control Ordinance Amendment

**Request of Board**: Approve Amendment



#### **Vance County Animal Control**

#### **Ordinance Amendment**

#### **February 2, 2015**

It shall be unlawful for any equine owner to fail to provide the minimum standard of care for equines which consists of the following:

- a) All equine(s) shall have access to appropriate shelter from excessively wet environments and extreme temperatures at or below 32° F or at or above 95° F. Trees and natural weather barriers may, in some cases, be considered adequate shelter. If appropriate natural weather barriers are not available, a three sided run-in shed with a roof shall be provided. All shelters shall be free of standing water, accumulated waste, sharp objects, and debris. Shelter shall also provide protection from inclement weather conditions such as prevailing wind, sleet, snow, rain, and temperature extremes.
- b) It is the responsibility of the owner/custodian to ensure that each equine, taking into consideration age, breed/type, sex, and health, has access to adequate shelter and is not excluded from shelter by more dominant equine.
- c) Enclosed areas should be constructed or modified as necessary to allow for adequate air flow. Whenever possible, extreme temperature, humidity, and air stagnation shall be avoided.
- d) Equines shall have access to fresh clean water at all times. All water receptacles shall be kept clean and free of contaminants and be positioned or affixed to minimize spillage.
- e) Equine(s) shall have access to adequate natural forage, be fed daily, or as recommended. Feed shall be provided in sufficient quantity and be of appropriate and sufficient nutritional value (wholesome, palatable, and free from contamination such as feces, mold, mildew, insects, etc.).

- f) Equines shall not be allowed to be loose outside fences. All fencing shall be well maintained and in good repair at all times.
- g) Equines shall be allowed to exercise and have freedom of movement as necessary to reduce stress and maintain good physical condition. Space and provisions for exercise must be appropriate and sufficient for age, breed/type, quality, condition, and size of the equine(s). County Ordinance prohibits any person in care, custody, and control of an equine from tethering, fastening, chaining, tying, or otherwise restraining an equine as means of confinement.
- h) An equine shall be afforded immediate veterinary care at the expense of the owner or caretaker if there is a known or suspected injury or illness that should require professional medical treatment.

Any owner or individual in charge for the provision of the care of one or more equines who fails to provide the standards listed in sections a-h above will be in noncompliance with the minimum standards of care of this Ordinance and shall be subject to removal of the animals from the premises, the costs of removal, transport, needed medical attention and treatment, and the care thereof until such time as the minimum standards will be provided and verified. In addition, failure to provide the minimum standard of care shall be a Misdemeanor, subject to the fines and forfeiture of the equines.

#### AGENDA APPOINTMENT FORM

February 2, 2015

Name: Diane Cox

Name of Organization: Council of Governments

Purpose of appearance: Public Hearing - CDBG Closeout

**Request of Board**: Approve Closeout

#### NOTICE OF PUBLIC HEARING CDBG – NC CATALYST PROGRAM NC TOMORROW COUNTY OF VANCE

Notice is hereby given that on Monday, February 2, 2015 at 6:45 pm, the Vance County Board of Commissioners will hold a Public Hearing as per the requirements of the N.C. Community Development Block Grant (CDBG) Program. The public hearing will be held at the Vance County Administrative Building, Commissioners Room, located at 122 Young Street, 2nd floor, Henderson, N. C..

The purpose of the hearing is to provide an opportunity for public comments on the close out of the CDBG – NC CATALYST PROGRAM - NC Tomorrow Grant #11-C-2282. The planning grant was an initiative to develop the Regional NC Tomorrow Sustain-

able Strategic Plan.

Any and all interested citizens are invited to attend this Public Hearing. Assistance or special aids for the handicapped are available upon request. Vance County uses the state TDD number which is: 1-800-735-2962. Questions or comments concerning this Public Hearing or the Community Development Block Grant program should be addressed to:

Vance County Manager 122 Young Street, Suite B

Henderson, North Carolina 27536

Vance County is an equal opportunity employer and service provider. Public improvements, housing rehabilitation assistance and other public programs are administered without regard to age, race, color, creed, sex, religion, familial status, handicap, sexual preferences or national origin. Minority, female and underutilized businesses, along with businesses who utilize the employment of women and or minorities are encouraged to inquire about and bid on CDBG-I programs. Assistance or special aids for the handicapped are available upon request prior to meetings. Esta información está disponible en español o en cualquier otro idioma bajo petición. Por favor, póngase en contacto con Kelly Grissom al 1-252-738-2003 o en 122 Young St, Henderson, NC 27536 de alojamiento para esta solicitud.

Archie B. Taylor, Jr., Chairperson Vance County Board of Commissioners Jan.23,2015

## Water District Board

## Vance County Committee Reports and Recommendations February 2, 2015

#### **Water Planning Committee**

This committee met January 26, 2015 at 3PM to review the monthly construction and operation reports and to review budget and change order information for the addition of 10 miles of waterlines in Phase 2.

(1) Construction and Operation Reports (Phase 1A, 2A & 2B). The committee reviewed and discussed the construction reports with the project engineers. During the discussion on Phase 1A, the project engineer with Hobbs, Upchurch Associates presented a report on the breach to the Weaver Creek (Stewart Farm Road) bore that occurred on January 10, 2015. According to the engineer report the break occurred as a result of a faulty weld of the HDPE pipe seam. The committee discussed the break with the engineer and the contractor (H.G. Reynolds) and was made aware that the break was fixed on January 22, 2015 and will be put back in service following pressure tests and bacteriological tests. The committee will provide further recommendations for the full board at a later time regarding any extended warranties that are determined with the contractor. Additionally the committee discussed a few areas of concern within phase 1 and 2 where a final inspection is necessary by NCDOT. In regard to Phase 2 the project engineer continues to work with the City of Henderson to allow the system to go-live without the SCADA system in place initially. In addition to the construction reports, the committee reviewed the operation reports including an aging report, revenue and expenditures report and a water flushing report. In reviewing the aging report, the committee requested Envirolink to review accounts that have been shut-off to ensure that there are no structures/individuals without a source of water. As a result of having a full year of flushing data, Envirolink presented information showing that less than 10% (8.31%) of water purchased is being flushed within phase 1A. It was noted that this is well within industry standards for flushing of a water system. For the past calendar year, the water that has been flushed has averaged \$414 a month in purchased water. For Your Information

#### (2) Change Orders for Road Additions - Phase 2A and 2B

The committee reviewed a request for adding 5 miles of waterlines within Phase 2A which currently includes 90 customers signed up to receive water (Stagecoach Road, Willow Creek Run Subdivision, Cedar Hills MHP, Pine Ridge Trail, Carolina Woods Subdivision, and Dabney Woods Subdivision). The project engineer provided a detailed working budget showing a total cost of \$827,354 for the road additions leaving approximately \$411,847 in grant funds remaining within Phase 2A after adding on the 5 additional miles. Taking into consideration adjustments to the construction contract for previous cost underruns the net increase to the contract will be \$245,932 for the road additions in this phase. In addition to recommending these roads to be added, the committee discussed the importance of hearing back from USDA in regard to areas where the remaining funds can be spent

and discussed the importance of receiving USDA approval for change orders. Recommendation #1: To approve Contract 2 - Change Order #2 for Phase 2A with Tony Hawley Construction in an amount not to exceed \$245,932 for road additions and to adjust the contract for work completed to date subject to USDA approval. Recommendation #2: To approve Amendment 2 to the Phase 2A owner-engineer agreement providing an additional inspection amount not to exceed \$35,000 and additional construction administration funds not to exceed \$7,500.

The committee reviewed a request for adding 5 miles of waterlines within Phase 2B which currently includes 99 customers who have signed up to receive water (NB Harrison Ln, SB Harrison Ln, Somerset Ln, Tyler Ct, Ulysses Ct, Sunset Ln, Terry Ln, E. Terry Ln, Pine Trl, Water's Edge Rd, Water's Edge Loop Rd, Woodhaven Rd, and Flanagan Rd). The project engineer provided a detailed working budget showing a total cost of \$654,888 for the road additions leaving approximately \$841,390 in grant funds remaining within Phase 2A after adding on the 5 additional miles. Taking into consideration adjustments to the construction contract for previous cost underruns the net increase to the contract will be \$178,542 for the road additions in this phase. Recommendation #3: To approve Contract 1 - Change Order #2 for Phase 2B with Gaines and Company in an amount not to exceed \$178,542 for road additions and to adjust the contract for work completed to date subject to USDA approval.

**Recommendation #4:** To approve Amendment 2 to the Phase 2B owner-engineer agreement providing an additional inspection amount not to exceed \$35,000 and additional construction administration funds not to exceed \$7,500.

#### (3) Additional Roads – Phase 1A

The committee is anticipating a decision from USDA as to whether remaining grant funds from Phase 2 can be transferred between phases of the water project or whether funds can be used in areas that were not originally within the scope of the preliminary engineering report and environmental assessments. Upon receiving this decision which is anticipated within the next few weeks, the committee will be better positioned to provide a recommendation for roads to utilize remaining grant funds from Phase 1A. Currently the county has until September 30, 2015 to spend all remaining Federal ARRA stimulus money from phase 2 and has a similar deadline for Phase 1 grant funds from the Department of Commerce. For Your Information

(4) Water Pricing Options. During the January 5, 2015 meeting the committee decided to work with staff and Envirolink to strategize additional potential incentives and pricing options/alternatives to encourage additional participation into the system. In order to assist this discussion Envirolink has been preparing updated financial information including a 5 year income statement, cash flow, and customer projections. The committee was updated on the progress in preparing this information and will have an in-depth discussion at the next water planning committee meeting in this regard. The committee has requested that Envirolink prepare actual pricing alternatives that the committee can discuss and review. For Your Information



January 23, 2015

Mr. Jordan McMillen, Deputy County Manager Vance County 156 Church Street, Suite 3 Henderson, NC 27536

RE:

Vance County

Phase I Contracts I & II

Status Report through January 23, 2015

Dear Mr. McMillen:

#### **Status Report**

The Pre-construction meeting on site was conducted on Tuesday, January 13, 2015. The fully executed change order was also received from USDA on January 13, 2015. The wet tap of the water line along Vincent Hoyle Road was made on Monday January 19<sup>th</sup>, with 6" water line being installed to the MHP. Work is proceeding on the MHP and is expected to be complete within one month, weather permitting.

On Thursday, January 22th, the water main break in the HDPE pipe was repaired. While I was not present for the repair, Hobbs Upchurch Associates did have an inspector on site during the process. This break is further outlined under separate cover.

Should you have any questions or concerns, or need additional information, please contact me by cell phone or email at your convenience.

Sincerely, HOBBS UPCHURCH ASSOCIATES

Tony Patnode, PE

Tay Patal



January 23, 2015

Mr. Jordan McMillen, Deputy County Manager Vance County 156 Church Street, Suite 3 Henderson, NC 27536

RE:

Vance County
Stewart Farm Road
HDPE Water Main Break

Dear Mr. McMillen:

The morning of Saturday, January 10, 2015 a water main break occurred on a section of HDPE pipe near the creek crossing on Stewart Farm Road between Aycock Road and South Cokesbury Road. The temperature at the time was in the 20s, and it was approximately 2 ½ hours before the break was isolated and the water was turned off. Upon examination, the break occurred at one of the HDPE seams. The pipe at this location is 10" HDPE, and the line along Stewart Farm Road is 8" PVC.

This failure at an HDPE seam is the same type failure as the one that occurred on Rock Mill Road, the difference being that Rock Mill Road is 14" HDPE pipe and 12" PVC water main. Hi-Tech, Inc. was the subcontractor that installed both these sections of line, and the subcontractor that "welded" the pipe sections together. HDPE pipe failures are normally rare, and available manufacturer and supplier information indicates that the "welded" seams are as strong or stronger that the pipe itself. The HDPE pipe comes in 40 foot sections, and these sections are "welded" together prior to installation. The contractor then makes the bore, back reams the bore, and extends the drilling apparatus through the bore hole again. This time when retracting the drilling apparatus, the full length of the pipe is pulled into the bore hole as the drilling apparatus is extracted. If a "welded" seam is faulty, it will likely fail with the lateral tension applied during this procedure. Once the HDPE pipe is in place, it is connected to 50 feet ductile iron pipe on each end using restraining joints and stress collars, which are in turn connected to the PVC water line. The pipe is them pressure tested, chlorinated, flushed, and bacteriologically tested, prior to being placed in service. Thus, each of these "welded" seams withstood the lateral pressure applied during installation, and passed the pressure test just as every other section of pipe on the system.

The break on Stewart Farm Road was repaired on Thursday, January 22<sup>nd</sup>, but the pipe has not been placed back into service, it will need to be pressure tested, then chlorinated, and flushed prior to being put in service. A technician for the pipe supplier installed the repair sleeve. I was not present for the repair on Thursday, but a Hobbs Upchurch Associates inspector, Thomas Reynolds was on site for the repair. Thomas has conducted inspections for me in the past when I

Mr. Jordan McMillen January 23, 2015 Page 2

was on vacation. The technician that made the repair on Thursday stated that cause of the break was a faulty "weld", but had no explanation as to why it was faulty.

Based on my conversations with JP McCann with Envirolink, he has no knowledge of any breaks on the Phase I system other than this one on Stewart Farm Road, and the one on Rock Mill Road, both of which occurred at HDPE "welded" seams. I am not aware of any tests that can be conducted at this time that would detect a faulty seam. As I explained earlier, a faulty seam will likely fail during the installation process, or during the pressure testing conducted prior to being placed in service. However, we know of these two seams that held during installation and pressure testing then failed later. Since these two cases occurred on different sizes of HDPE pipe, it is unlikely that it is the pipe itself that is defective; it is the "welds".

Should you have any questions or concerns, or need additional information, please contact me by cell phone or email at your convenience.

Sincerely, HOBBS UPCHURCH ASSOCIATES

Tony Patnode, PE

Tay Patrul\_



## January 22, 2015 Operations Report Vance County Water District Vance County, North Carolina

Operations Highlights:	Total-to Date	Dec 2014 (Dec 24- Jan21)
Work Order Completions:		
Flush Lines	14	0
Set Meters	359	6
Locate Lines	141	12
Odor In Water / Chlorine Check	5	1
Check Usage / Leaks	149	11
Replace Meter Lid	3	0
Low pressure/No Water	11	0
Water Main Break	2	1
Distribute Boil Water Notices	9	0
Distribute Rescind Notices	9	0
Move in / move out	30	0
Phase 1 and 2 construction responses	: 128	0
Satellite Office Activity:		
Information requests	129	7
Bill pays	643	63
Applications received	143	8
Water line repairs	2	0
Shut off Notices	50	0
Actual Shut offs	17	0
Restores	13	0
Cross Connection Checks	2	0

#### **Billing Summaries**

October Billing 09/05/2014 through 10/28/2014 555 Total bills of which 342 were metered services

Gallons billed 1,107,810 Average usage 3,239 @ .00719 = \$23.28 plus \$30 base = \$53.28

November Billing 10/29/2014 through 11/21/2014 582 Total bills of which 364 were metered services

Gallons billed 1,126,460 Average usage 3,095 @ .00719 = \$22.25 plus \$30 base = \$52.25

December Billing 11/21/2014 through 12/24/2014 617 Total bills of which 363 were metered services

Gallons billed 1,054,880 Average usage 2,906 @ .00719 = \$20.89 plus \$ 30 base = \$ 50.89

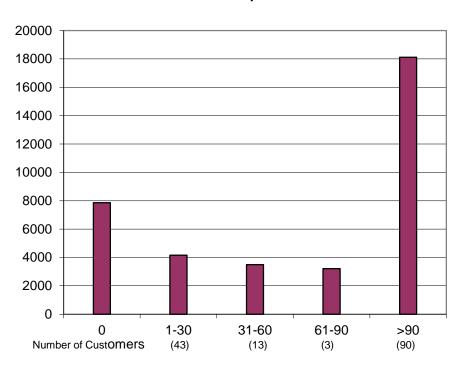
January Billing 12/24/2014 through 1/21/2015 613 Total bills of which 361 were metered services

Gallons billed 1,137,841 Average usage 3,152 @ .00719 = \$22.66 plus \$ 30 Base = \$52.66

Customer disconnection letters will be compiled on 01/20/2015 and mailed for a shut off date on January 29. The current availability customer count is 255. The current past due balance amount is shown in the attached account aging report.

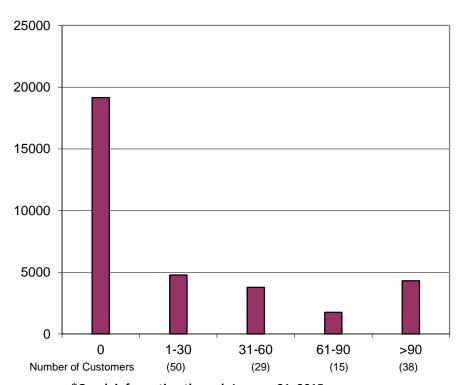
#### Vance County Water District Operations Report January 2015

#### Aging Report for Vance County Availability Accounts



Availability A	accounts AR*
Age	Current Month
0	\$7,861.57
1-30	\$4,164.00
31-60	\$3,489.00
61-90	\$3,214.00
>90	\$18,119.00
Total Availab \$ 36,84 January billing	17.57

#### Aging Report for Vance County Metered Services



\*Graph information through January 21, 2015

Metered S	Services AR*		
Age	Current Month		
0	\$19,152.84		
1-30 \$-	\$4,778.25		
31-60	\$3,774.58		
61-90	\$1,753.27		
>90	\$4,304.37		
Total Metered Acct. to Date \$ 33,763.31			
<b>Both Accounts</b>			
Total AR \$ 70	,610.88		
January billing	\$ 19,456.03		
Total Jan. billing	g \$ 27,498.93		
<b>Both Accounts</b>			
Total AR Adjust	ed \$43,111.38		

VANCE COUNTY REVENUE & EXPENDITURE STATEMENT 12/01/2014 TO 12/31/2014

16 WATER FUND
REVENUE:

NEVENOE.	OUTILITY I LINIOD	IL/III IO D/IIL	DODOLILD	IOIOOLD
16-329-432900 INVESTMENT EARNINGS	0.00	4.84	20.00	24
16-367-436701 WATER LINE REIMB-CITY	0.00	0.00	14,266.00	0
16-375-437500 METERED WATER SALES	21,773.20	120,046.71	239,000.00	50
16-375-437501 NON-METERED WATER REVENUE	6,298.62	8,779.93	80,640.00	11
16-376-437505 CONNECTION FEES	750.00	3,570.00	0.00	0
16-376-437506 RECONNECT FEES	0.00	0.00	3,200.00	0
16-376-437507 NSF CHECK FEES	50.00	50.00	1,600.00	3
16-376-437508 LATE PAYMENT FEES	680.38	4,923.17	1,600.00	308
16-397-439710 TRANSFER FROM GENERAL FUND	0.00	0.00	188,979.00	0
TOTAL REVENUE	29,552.20	137,374.65	529,305.00	26
EXPENDITURE:				
16-665-500011 TELEPHONE & POSTAGE	0.00	0.00	5,500.00	0
16-665-500013 UTILITIES	291.95	641.50	13,350.00	5
16-665-500026 ADVERTISING	0.00	0.00	5,500.00	0
16-665-500033 DEPARTMENTAL SUPPLIES	0.00	1,567.89	28,875.00	5
16-665-500044 SPECIAL CONTRACTED SERVICES	3,868.20	21,306.60	40,896.00	52
16-665-500045 CONTRACTED SERVICES	4,003.40	19,961.23	46,800.00	43
16-665-500054 INSURANCE & BONDS	0.00	0.00	1,500.00	0
16-665-500079 PURCHASED WATER	4,686.40	29,756.41	66,385.00	45
16-665-500088 BANK SERVICE CHARGES	29.80	196.95	250.00	79
16-665-500282 BAD DEBT EXPENSE	0.00	0.00	5,000.00	0
16-665-500283 DEBT SERVICE RESERVE	0.00	0.00	21,000.00	0
16-665-500284 CAPACITY FEE-CITY	0.00	0.00	52,875.00	0
16-665-500286 SYSTEM MAINTENANCE	0.00	0.00	28,125.00	0
16-665-500347 PERMITS	0.00	780.00	870.00	90
16-665-500390 DEPRECIATION EXPENSE	0.00	0.00	23,400.00	0
16-696-500063 TRANSFER TO DEBT SER GENERAL	0.00	0.00	188,979.00	0
TOTAL EXPENDITURE	12,879.75	74,210.58	529,305.00	14
EXCESS (DEFICIT) OF REVENUE	16,672.45	63,164.07	0.00	

CURRENT PERIOD

YEAR-TO-DATE

BUDGETED

**PCTUSED** 

#### **VCWD 2014 Hydrant Flushing Record**

Location	Jan. I	Feb. I	March /	April	May	June	July	Aug	Sept	Oct	Nov	Dec	Annual Total
V01 - End of Vicksboro Rd.	16,100	2,300	1,200	5,300	17,600	83,100	120,300	129,000	206,000	205,000	183,000	59,800	
V02 - End of Big Buck Lane		1,400	1,000	1,000	13,900	40,400	58,000	72,000	60,000	84,000	49,200	28,500	
V03 - Tower Rd.	13,800	1,400	1,000	1,300	900	5,000	27,300	42,000	48,000	49,000	4,650	10,200	
V04 - Warrenton Rd./S. Cokesbury Rd.		900	900	1,600	1,500	400	2000	600	800	600	400	900	
V05 - Brookston Rd./CarverSchoolRd.	11,000	1,400	1,000	1,100	600	400	800	600	800	8,300	19,600	14,000	
Total Flushing (Gallons)	40,900	7,400	5,100	10,300	34,500	129,300	208,400	244,200	315,600	346,900	256,850	113,400	1,712,850

Monthly average flushed in gallons Monthly Flushing Cost Annual Flushing Cost Total Gallons purchased Percentage Water Flushed 142,738 \$414.00 \$4,967.00 20,621,040 8.31%

# Vance County Water District Phase 2A Capital Project Budget WORKING PROJECT BUDGET Projection of Funds as of 1-26-15

	Description	Contracted Q	uantities and Costs	Projection at Completion of Original Scope	Projection of Remaining Funds
1		Quantity	<u>Cost</u>		
A.	Construction	(miles)			
a.1	Phase 2A Contract 1 - Water Mains	12	\$2,017,475.00	\$1,710,416	
a.1.a	Change Order #1 Booster Pump Station		\$90,356.25	\$0	
a.1.b	• • • •				-\$397,415
a.2	Phase 2A Contract 2 - Water Mains	8	\$1,069,014.30	\$487,593	-\$581,421
a.3	Change Order #2 - Additional Water Mains	5		\$827,354	\$827,354
a.4	Sub-Total Project Costs	25	\$3,176,846	\$3,025,363	\$151,483
a.5	Construction Contingencies		\$285,365	\$25,000	\$260,365
	Engineering Design (Lump Sum)		<u>\$204,408</u>	\$204,408	
b.1	Design through Permitting (paid to HUA)	70%	\$143,086	\$143,086	\$0
b.2	Bidding and Award (paid to HUA)	10%	\$20,441	\$20,441	\$0
b.3	Construction Admin. (LKC Engineering)	15%	\$30,661	\$30,661	\$0
b.4	Closeout (LKC Engineering)	5%	\$10,220	\$10,220	\$0
b.5	Engineering Amendment #1 - Design of Additional Roads		\$44,600	\$44,600	\$0
b.6	Engineering Amendment #2 - Construction Admin.		\$7,500	\$7,500	
b.7	Reimbursible Engineering Design Fee Paid to Date (\$208,457 -b.1+b.2)	\$208,457	\$44,930	\$44,930	\$0
1 c.	Resident Inspection - (LKC Engineering)		\$168,938	\$168,938	\$0
c.1	Engineering Amendment #2 - Additional Inspection		\$35,000	\$35,000	\$0 \$0
	engineering Amendment #2 - Additional Inspection		\$33,000	\$33,000	\$0
D.	Legal (Bond Counsel and General Counsel)		\$25,000	\$25,000	\$0
E.	Land and Rights of Ways		4		_
	Meter Vault Sites		\$6,280	\$6,280	\$0
F.	First Years Capitalized Interest (interim constuction financing)	1.5%	\$58,003	\$58,003	\$0
G.	TOTAL PROJECT COSTS		\$4,049,369	\$3,637,522	\$411,847
Н.	Revenue/Funding				
h.1		(V	\$2,196,000	\$3,637,522.00	-\$1,441,522
h.2			\$1,622,800	\$1,441,522.00	\$181,278
h.3			\$255,569	\$0.00	\$255,569
h.4	TOTAL PROJECT FUNDING		\$4,074,369		\$4,074,369
	FUNDING SHORTFALL/SURPLUS		\$25,000		

### CHANGE ORDER

				No. <u>2</u>	
Date of Issuance:	01/19/15	Effective	Date:		
Decinate		Oversia com	Owner's Contract N		
Project:		Owner:	Owner's Contract N	0.:	
Vance County	y Water District - Phase 2A	Vance County Water District		2	
Contract:	CONTRACT 2 -	WATER MAIN EXTENSIONS	Date of Contract:	12/4/2013	
Contractor:	Tony F	E. Hawley Construction	Engineer's Project No.:	VaCo13.01	
The Contract Docu	uments are modified as follows u	pon execution of this Change Order:			
Description:	2A (See plans and layout sheet) over from the completion of the	Idition of approximately 5 miles of various and the funding of these water mains will be original scope of work. Roads to be complete Pine Ridge Trail, Carolina Woods Subdivision	done through utilization of eted include: Stage Coach	remaining funds that were left Road, Willow Creek Run	
Attachments: (List	documents supporting change):				
		Contractors pricing for additional roads e work completed to date for the original sc			
CHANGE IN CO	NTRACT PRICE:		IANGE IN CONTRACT	TIMES:	
Original Contract P	rice:	Original Contract Times:		Calendar Days  240 days	
	\$1,069,014.30		Substantial completion (days or date):  Ready for final payment (days):		
Increase from prev	iously approved Change Orders: \$0.00	1-1 Increase from previously Substantial completion (da Ready for final payment (da)		No1 to No. 1 60 days 60 days	
Contract Price prior	r to this Change Order:	Contract Times prior to th	is Change Order:		
	\$1,069,014.30	Substantial completion (da	Substantial completion (days): Ready for final payment (days):		
<b>Increase</b> of this Ch	ange Order:	<b>Increase</b> of this Change C	Order:		
	\$245,931.72	Substantial completion (da Ready for final payment (d	ays):	120 days 120 days	
Contract Price inco	rporating this Change Order:	Contract Times with all ap	proved Change Orders:		
	\$1,314,946.02	Substantial completion (da Ready for final payment (d	ays):	420 days 450 days	
RECOMMENDED	: LKC Engineering, PLLC	ACCEPTED: Vance County Water Distric	et ACCEPTED: Tony	E Hawley Construction	
Ву	r:	Ву:	By:		
Engineer	(Authorized Signature)	Owner (Authorized Signature)	Contractor	(Authorized Signature)	
Date	:	Date:	Date:		
Approved by Fu	unding Agency (if applicable):		Date:		

## Vance County Water District Phase 2B

## Capital Project Budget Working Project Budget Projection of Funds as of 1.26.15

	Description	Quanti	ties and Costs	Projection at Completion of Original Scope	
		<u>Quantity</u>	<u>Cost</u>		
A.	Construction	(miles)			
a.1	Phase 2B Contract 1 - Water Mains	14	\$2,590,301.59	\$2,113,955	\$476,347
a.1.a	Change Order #2 Additional Water Mains	5		\$654,888	-\$654,888
a.2	Phase 2B Contract 3 - Elevated Tank		\$874,250.00	\$824,250	\$50,000
a.3	Total Construction Costs	19	\$3,464,552	\$3,593,093	-\$128,541
a.4	Construction Contingencies		\$876,000	\$60,000	\$687,459
<u>B.</u>	Engineering Design (interpolated fee from USDA Table)	6.11%	\$211,684	\$211,684	\$0
b.1	Design through Permitting (paid to HUA)	70%	\$148,179	\$148,179	\$0
b.2	Bidding and Award (paid to HUA)	10%	\$21,168	\$21,168	\$0
b.3	Construction Admin. (LKC Engineering)	15%	\$31,753	\$31,753	\$0
b.4	Closeout (LKC Engineering)	5%	\$10,584	\$10,584	\$0
b.5	Additional Services		\$32,958	\$32,958	\$0
b.5.a	Engineering Amendment #1 - Design of Additional Roads		\$21,720	\$21,720	\$0
b.5.b	Engineering Amendment #2 - CA of Additional Roads		\$7,500	\$7,500	\$0
b.6	Reimbursible Engineering Design Fee - Original Scope Paid to Date (\$292,156 -b.1+b.2)	\$292,156	\$122,809	\$122,809	\$0
c.	Resident Inspection - (LKC Engineering)		\$153,076	\$153,076	\$0
c.1	Additional Inspection for new Mains - Eng. Amend. #1		\$35,076 \$35,000	\$35,000	\$0 \$0
D.	Legal (Bond Counsel and General Counsel)		\$25,000	\$25,000	\$0
E.	Land and Rights of Ways				
	COE Easement for Kerr Lake Crossing		\$17,550	\$17,550	\$0
F.	Meter Procurement & Equipment		\$60,000	\$59,068	\$932
G.	Miscellaneous Maintenance Equipment - To Purchase SCADA - Tanks, Central Monitor, BPS & Meter Vaults		\$228,000	\$75,000	\$153,000
					·
Н.	Tap Fee to City of Henderson		\$140,000	\$140,000	\$0
I.	First Years Capitalized Interest (interim constuction financing)	1.5%	\$88,867	\$88,867	\$0
J.	TOTAL PROJECT COSTS		\$5,484,715	\$4,643,325	\$841,390
K.	Revenue/Funding				
k.1	USDA Loan		\$3,937,000	\$4,643,325	-\$706,325
k.2	USDA Grant		\$1,987,450	\$706,325	\$1,281,125
k.3	Owner Contribution		\$110,300	\$110,300	\$0
k.4	TOTAL PROJECT FUNDING		\$6,034,750	\$0	\$6,034,750

				C	HANGE ORDER
					No. 2
Date of Issuance:	01/26/15		Effective I	Date:	
Project:		Owner:		Owner's Contract	No.:
Vance County Wate	er District - Phase 2B	Vance	County Water District		1
Contract:	ontract: CONTRACT 1 - WATER MAIN			Date of Contract:	12/4/2013
Contractor:	Gair	nes and Compan	y, Inc.	Engineer's Project No.:	VaCo13.02
The Contract Documents	s are modified as follows t	ipon execution o	of this Change Order:		
The a Description:  Attachments: (List docum	attachments will show the n	evised contracted	ximately 5 miles of water ma I pricing. The new roads are of Pricing for new roads, roa	as shown in the attachn	
CHANGE IN CONTRAC	CT PRICE:			NGE IN CONTRACT	
Original Contract Price:	\$2,590,301.60		Original Contract Times: Substantial completion (day Ready for final payment (day	s or date):	Calendar Days  240 days  270 days
Increase from previously	approved Change Orders: \$0.00	0 - 0	<b>Increase</b> from previously ap Substantial completion (day Ready for final payment (day	/s):	No. 1 to No. 1  60 days  60 days
Contract Price prior to this	s Change Order: \$2,590,301.60		Contract Times prior to this Substantial completion (day Ready for final payment (day	/s):	300 days 330 days
<b>Increase</b> of this Change C	order: \$178,541.40		<b>Increase</b> of this Change Or Substantial completion (day Ready for final payment (day	/s):	90 days 90 days
Contract Price incorporati	ng this Change Order: \$2,768,843.00		Contract Times with all app Substantial completion (day Ready for final payment (day	/s):	390 days 420 days
RECOMMENDED: LKC	Engineering, PLLC	ACCEPTED: V	ance County Water District	ACCEPTED: Ton	y E Hawley Construction
Ву:		Ву:		By:	
Engineer (Autho	orized Signature)	Owner	(Authorized Signature)	Contracto	r (Authorized Signature)
Date:		Date:		Date:	
Approved by Funding	Agency (if applicable):			Date:	

# Committee Reports and Recommendations

## Vance County Committee Reports and Recommendations February 2, 2015

#### **Human Resources Committee**

**Position Vacancies.** (A) Social Services has a position vacancy for an **Income Maintenance Caseworker II.** This position plays a crucial role in the Transportation
Department of Medicaid, handling invoices, vendor and client audits. Medicaid
Transportation serves an average of 479 people and schedules about 4,000 trips each
month. (B) Economic Development has a position vacancy for a **Senior Administrative Support Specialist.** This position is one of a two-person office requiring someone to
perform administrative and secretarial tasks assisting the Director. (C) The Jail has a
position vacancy for a **Detention Sergeant**. This is a supervisory position that is critical to
safety and security of the Jail. (D) Social services has a position vacancy for an **Office Assistant IV.** This position handles incoming and outgoing mail, answers Child Support
dedicated phone line, provide customer services to walk-ins and other clerical support
duties for the unit. [Recommendations are contingent upon endorsement by the Human
Resources Committee.] Authorize the filling of the vacant positions as requested.

#### **Education Committee**

School Construction Request (Multi-purpose Room). This committee (Wilder [C], Garrison, and Taylor) met on Tuesday, January 20, to review the request from the Vance County Board of Education for County approval of the use of \$883,469 in Education Lottery Funds for a multi-purpose room at Carver Elementary School. In attendance at the meeting were the principal, a teacher, and a volunteer from the school. During the committee's discussion, the County Manager clarified that the Commissioners' role in this request is funding-related, which can encompass not only funds for construction, but also for operation and maintenance. The committee expressed a willingness to give further consideration to the request, but asked that the County Manager and Finance Director meet with their counterparts at the School System to obtain specific regarding cost projections and any other related information. That information will be taken back to the Education Committee for further review and a report to the full Board. Committee Recommendation: For information only.

#### **Public Safety Committee**

Addition of Horses to Animal Control Ordinance. This committee (Brummitt [C], Brown, and Hester) met on Friday, January 16, to review proposed standards of care and related procedures for Animal Control to handle the growing number of cases involving horses. Staff presented its proposal, committee members made suggestions,

and in the advertised notice for the public hearing it was stated that a draft copy of the revisions is available for public review. The committee's desire is to consider comments made in the public hearing on February 2<sup>nd</sup> and have a final recommendation made to the full Board in its March 2<sup>nd</sup> meeting. *Committee Recommendation: Take the proposal under consideration and also receive input from the public hearing before finalizing the addition to the current Animal Control Ordinance.* 

Animal Shelter Contributions. As anticipated contributions for the animal shelter project are received, there was consideration given to establishing a formal validation process. It was agreed that the Finance Director will provide a quarterly report of contributions received and number of contributors to the Board of County Commissioners. Committee Recommendation: For information only.

**Incident Billing for Fire.** Finance Director David Beck discussed the concept of billing for fire services under certain situations. After preliminary discussions, the committee authorized Mr. Beck to research this matter further and report back to the committee later. **Committee Recommendation:** For information only.

#### **Properties Committee**

**Review of Tax Foreclosure Process.** The Properties Committee (Brown [C], Brummitt, and Hester) met on January 12 to review the County's tax foreclosure process. After considerable discussion, the Tax Administrator was asked to develop an aging report with the number of delinquent cases by year and a summary of the outstanding balances (the report is not to be case specific). The Tax Administrator was asked to review the foreclosure process that nearby Tier 1 counties use and compare that information to Vance County's approaches. **Committee Recommendation:** For information only.

Sales of Foreclosed Properties. The process of how properties are sold was discussed. Concern was expressed about recent sales of foreclosed properties by the Board of Commissioners in regards to the low prices the properties are bringing and other related aspects of the sales. It was also discussed that a more formalized marketing plan should be developed to help better dispose of foreclosed properties that the County (and City) own, realizing that the objective is to have the properties become productive again as quickly as possible. Committee Recommendation: For information only.

Untimely Tax Exemption Applications. As requested by the full Board, the committee discussed the process for approving applications for tax exemptions. It was decided that the Tax Administrator will provide a list of all exemptions and possibly have a quarterly approval process for the applications to be addressed by the Board instead of monthly. It was suggested that better education of the taxpayers regarding exemption eligibility be provided and that there possibly could be some way to incorporate notice of available exemptions in the annual billing process. Committee Recommendation: For full Board consideration.

# County Attorney's Report

### RESOLUTION ACCEPTING BID FOR COUNTY OWNED REAL PROPERTY

**WHEREAS**, the Vance County Board of County Commissioners received an offer for the purchase and sale of County owned real property, which is more particularly described below:

149 Horner Street, Henderson, North Carolina 27536, Vance County Tax Department Parcel Number 0003-08003A.

WHEREAS, pursuant to NCGS 160A-269, a notice was published in the *Daily Dispatch* on *January 8, 2015*, stating that said offer had been received and that any person wishing to submit an upset bid should do so within 10 days; and

WHEREAS, no upset bids were received within the statutorily prescribed time period;

**THEREFORE, BE IT RESOLVED** by the Vance County Board of Commissioners, pursuant to NCGS 160A-269 that:

The bid submitted by *Susan Silva* in the amount of \$750.00 subject to the terms and conditions contained in the submitted bid, attached hereto as Exhibit "A", is hereby accepted for the property described herein and the Board's Chairperson shall execute the documents necessary to complete the transfer of title to such property.

Adopted this the 2<sup>nd</sup> day of day of February, 2015.

	Archie B. Taylor, Jr., Chairman
	Vance County Board of Commissioners
ATTEST:	
Kelly H. Grissom, Clerk to the Board	

### RESOLUTION ACCEPTING BID FOR COUNTY OWNED REAL PROPERTY

**WHEREAS**, the Vance County Board of County Commissioners received an offer for the purchase and sale of County owned real property, which is more particularly described below:

839 Andrews Avenue, Henderson, North Carolina 27536, Vance County Tax Department Parcel Number 0079-03008.

WHEREAS, pursuant to NCGS 160A-269, a notice was published in the *Daily Dispatch* on *January 8, 2015*, stating that said offer had been received and that any person wishing to submit an upset bid should do so within 10 days; and

WHEREAS, no upset bids were received within the statutorily prescribed time period;

**THEREFORE, BE IT RESOLVED** by the Vance County Board of Commissioners, pursuant to NCGS 160A-269 that:

The bid submitted by *Susan Silva* in the amount of \$750.00 subject to the terms and conditions contained in the submitted bid, attached hereto as Exhibit "A", is hereby accepted for the property described herein and the Board's Chairperson shall execute the documents necessary to complete the transfer of title to such property.

Adopted this the 2<sup>nd</sup> day of February, 2015.

	Archie B. Taylor, Jr., Chairman
	•
	Vance County Board of Commissioners
ATTEST:	
Kelly H. Grissom, Clerk to the Board	

#### RESOLUTION AUTHORIZING UPSET BID PROCESS FOR SALE OF REAL PROPERTY 255 Andrews Avenue, Henderson, NC 27536

WHEREAS, Vance County owns certain real property with an address of 255 Andrews Avenue, Henderson, North Carolina, and more particularly described by the Vance County Tax Department as Parcel Number 0078 01 012; and,

**WHEREAS**, North Carolina General Statute §160A-269 permits the county to sell real property by upset bid, after receipt of an offer for the property; and,

**WHEREAS**, the County has received an offer to purchase the real property described herein above in the amount of \$5,000.00 subject to the terms and conditions as included in the submitted offer to purchase bid, submitted by *Helene Jones*; and,

WHEREAS, *Helene Jones* has paid the required deposit in the amount of \$750.00 with his offer.

### THEREFORE, THE VANCE COUNTY BOARD OF COMMISSIONERS RESOLVES THAT:

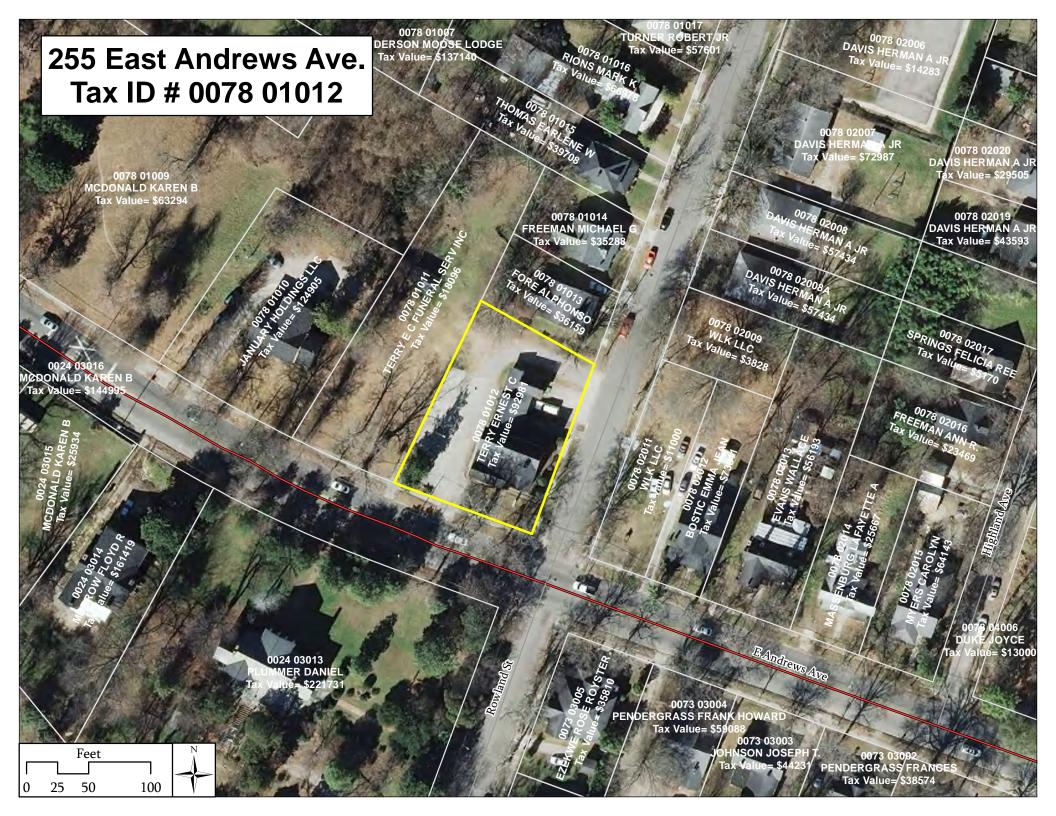
- 1. The Board of County Commissioners declares the real property described above surplus and authorizes its sale through the upset bid procedure of North Carolina General Statute §160A-269, after the City of Henderson agrees to convey their interest as well.
- 2. A notice of the proposed sale shall be published which shall describe the property and the amount of the offer and shall require any upset offer be subject to the same terms and conditions as contained therein except for the purchase price.
- 3. Any person may submit an upset bid to the Clerk to the Board of County Commissioners within 10 days after the notice of sale is published. Once a qualifying higher bid has been received, that bid will become the new offer.
- 4. If a qualifying upset bid is received, a new notice of upset bid shall be published, and shall continue to do so until a 10-day period has passed without any qualifying upset bid having been received. At that time, the amount of the final high bid shall be reported to the Board of County Commissioners.
- 5. A qualifying higher bid is one that raises the existing offer by the greater of \$750 or ten percent (10%) of the first \$1,000.00 of that offer and five percent (5%) of the remainder of the offer and is subject to the same terms and conditions of the previous bid.
- 6. A qualifying higher bid must also be accompanied by a deposit in the amount of the greater of \$750 or five percent (5%) of the bid, which may be made by cash, cashier's check

or certified funds. The County will return the deposit of any bid not accepted and will return the bid of an offer subject to upset if a qualifying higher bid is received.

- 7. The terms of the final sale are that the Board of County Commissioners must approve the final high offer before the sale is closed and the buyer must pay with certified funds or wire transfer the bid amount and any other amounts as required pursuant to the terms and conditions of the bid at the time of closing, which shall be no later than 30 days following the approval by this Board of the final bid. The real property is sold in its current condition, as is, and the County gives no warranty with respect to the usability of the real property or title. Title will be delivered at closing by **a Non Warranty Deed**, subject to exceptions for ad valorem taxes, assessments, zoning regulations, restrictive covenants, street easements, rights of others in possession and any other encumbrances of record. Buyer shall pay for preparation and recording of the Deed and revenue stamps.
- 8. The County reserves the right to withdraw the property from sale at any time before the final high bid is accepted **and the right to reject all bids at any time**.
- 9. If no qualifying upset bid is received, the Board of County Commissioners will accept or reject the bid submitted within 60 days after the close of the 10-day upset period.

This the 2<sup>nd</sup> day of February, 2015.

Archie B. Taylor, Jr., Chairman
Vance County Board of Commissioners
value county 2 out a commissioners



# County Manager's Report

## Consent Agenda Items

Budget Amendments and Transfers
Ambulance Charge-Offs
Tax Refunds and Releases
Minutes

**Monthly Reports** 

911 Emergency Operations
Administrative Ambulance Charge-Offs
Cooperative Extension
Health Department
Human Resources
Information Technology
Planning and Development
Parks and Recreation
Social Services
Tax Office
Veterans Service

#### VANCE COUNTY BUDGET AMENDMENT REQUEST

2014 - 2015 Fiscal Year

A request to amend the 2014-201	5 Vance County Budget is hereb	y submitted to the	Vance County Board o	f Commissioners as follows:			
Department Name: Admin/Finance							
Revenue Amendment Request							
ACCOUNT TITLE	ACCOUNT NUMBER		REVENUE INCREASE (DECREASE)				
KARTS RGP Grant	10380-438020	(18,722.00)					
EDTAP	10348-434827	22,087.00					
Work First Employ/Transp	10348-434840	12,799.00					
TOTAL REVENUE INCREASE (DECREASE)		\$	16,164.00				
Reason for Revenue Amendment	Request:	To adjust budg	eted amounts for ROA	P Grant to reflect actual			
allocations for FY 14-15.				_			
Expenditure Amendment Requ	nest						
Expenditure function in requ	ucst	EXE	PENSE				
ACCOUNT TITLE	ACCOUNT NUMBER		(DECREASE)				
DOT-KARTS RGP Grant	10600-500228	(18,722.00)					
EDTAP	10610-500147		22,087.00				
Work First Transportation	10610-500438	12,799.00					
TOTAL		\$	16,164.00				
Reason for Expense Amendment Request:		See above					
Requested by:			Date				
APPROVED: VANCE COUNTY BOARD OF COMMISSIONERS IN MEETING OF		Reviewed by Finance Office					
Kelly Grissom , Clerk VANCE COUNTY BOARD OF	F COMMISIONERS						

# VANCE COUNTY DEPARTMENTAL LINE-ITEM TRANSFER REQUEST 2014 - 2015 Fiscal Year

Department Name:	Fire & EMS	<u></u>	
Request for Funds to be Tran	sferred From:		
ACCOUNT TITLE	ACCOUNT NUMBER	AMOUNT	
Departmental Supplies	10530-500033	4,725.00	
Берагинента варриев	10330 300033	1,723.00	
TOTAL		\$ 4,725.00	
		т ,,,	
Explanation of transfer request:	To transfer funds to replace we	orn and broken chairs in the station house	e.
	•		
Request for Funds to be Tran	nsferred To:		
ACCOUNT TITLE	ACCOUNT NUMBER	AMOUNT	
Non-Capitalized Assets	10530-500085	4,725.00	
11011 Gaptainzed 1155ets	10330 300003	1,725.00	
	.1		
TOTAL		\$ 4,725.00	
E1	C 1		
Explanation of transfer request:	See above		
Requested by:		Date	
PRESENTED:		Reviewed by	
VANCE COUNTY BOARI	O OF COMMISSIONERS	Finance Office	
IN MEETING OF			

# VANCE COUNTY DEPARTMENTAL LINE-ITEM TRANSFER REQUEST 2014 - 2015 Fiscal Year

Department Name:	Social Services	<u></u>	
Request for Funds to be Tran	nsferred From:		
ACCOUNT TITLE	ACCOUNT NUMBER	AMOUNT	٦
Group Insurance	10610-500006	2,700.00	
Group insurance	10010-300000	2,700.00	<u>'</u>
			_
			1
			_
TOTAL		\$ 2,700.00	<u>)                                    </u>
Explanation of transfer request	: To transfer funds for the purch	nase of an additional phone console u	nit to better handle volume of calls
received and reduce waiting tim	ies.		
Request for Funds to be Tran	nsferred To:		
ACCOUNT TITLE	ACCOUNT NUMBER	AMOUNT	
Non-Capitalized Assets	10610-500085	2,700.00	
		, , , , , , , , , , , , , , , , , , , ,	1
			-
			_
			†
TOTAL		\$ 2,700.00	<u>)                                    </u>
Explanation of transfer request	: See above		
Requested by:		Date	
PRESENTED:		Reviewed by	
VANCE COUNTY BOAR IN MEETING OF	D OF COMMISSIONERS	Finance Office	

# VANCE COUNTY DEPARTMENTAL LINE-ITEM TRANSFER REQUEST 2014 - 2015 Fiscal Year

Department Name:	911/Emergency Operations	<u> </u>		
Request for Funds to be Trans ACCOUNT TITLE	sferred From:  ACCOUNT NUMBER	AMOU	NT	
		THVIOC		
Regular Salaries	10621-500001		12,000.00	
OTAL		\$	12,000.00	
Explanation of transfer request:	More funds are needed in overt	ime due to staff having	to work addition	nal hours as a result of vac
The increase in overtime is offse	t by a reduction in the expense for	or regular salaries.		
Request for Funds to be Trans				
ACCOUNT TITLE	ACCOUNT NUMBER	AMOU	NT	
Overtime	10621-500003		12,000.00	
ГОТАL		\$	12,000.00	
Explanation of transfer request:	See above			
Requested by:			Date	
PRESENTED: VANCE COUNTY BOARD IN MEETING OF	O OF COMMISSIONERS	Reviewed by Finance Office		

### **AMBULANCE CHARGE-OFFS**

## **DECEASED REQUIRING BOARD APPROVAL**

### **JANUARY 2015**

NAME	DATE OF SERVICE	<u>AMOUNT</u>	REASON
Josephine B. Baltzglier	10/07/2008	62.85	No estate listing
Cager M. Brown	07/26/2013	150.00	No estate listing
William L. Brown	12/24/2008	75.00	No estate listing
Rodney Burns	09/30/2010	595.74	No estate listing
Ruby S. Burroughs	06/25/2013	47.16	No estate listing No estate listing
Warren D. Carter	05/13/2013 & 05/23/2013	350.00	
Robert W. Crabbock Edith O. Faucette	04/22/2013 01/17/2008	150.00 100.00	No estate listing No estate listing
John Fields	05/26/2011	150.00	No estate listing No estate listing
Tonya Hershman	01/18/2013	200.00	
Luna M. Norwood David L. Perry	12/09/2004 – 03/18/2011 02/15/2010	2636.56 381.23	No estate listing No estate listing
Joseph C. Perry	04/26/2013	491.54	No estate listing No estate listing
Clarrine H. Ragland	08/04/2011 & 07/11/2012	275.00	
La'Darrius A. Talley	05/04/2013	150.00	
Estelle J. Terry James R. Tubbs	04/04/2013	150.00	No estate listing
	04/04/2013	150.00	No estate listing
	07/11/2013	100.00	No estate listing
Charlie L. Weaver James T. Williams, Jr.	07/01/2013 07/01/2011 – 04/04/2013 07/29/2013	465.90 150.00	No estate listing No estate listing No estate listing
Marie Williams Terrie L. Williams	06/02/2013 04/26/2013	150.00 150.00 95.41	No estate listing No estate listing

MONTHLY TOTAL \$ 6,926.39 FISCAL YTD TOTAL \$ 11,282.22

# **Tax Office Refund and Release Report for December 2014**

Taxpayer Name	Tax Year	Real	Personal	Motor Vehicle	MV Fee	Solid Waste Fee	Reason
Aiken Kirby G.	2014	1,035.56	0	0	0	105.00	correct value
B B & T (914-01)	2010	0	3,495.96	0	0	0	correct value
B B & T (914-01)	2011	0	2,819.98	0	0	0	correct value
B B & T (914-01)	2012	0	2,297.69	0	0	0	correct value
B B & T (914-01)	2013	0	1,820.86	0	0	0	correct value
Brown Mollie heirs	2014	0	0	0	0	105.00	remove solid was
Bullock Evelyn B.	2014	0	0	0	0	105.00	remove solid was
Cole Jane B.	2014	0	0	0	0	105.00	remove solid was
Crawford Harriet C. Trust	2014	1,230.12	0	0	0	0	val adj for pres
Crawford Harriet C. Trust	2014	760.16	0	0	0	0	val adj for pres
Crawford Harriet C. Trust	2014	1,050.66	0	0	0	0	val adj for pres
Crawford Harriet C. Trust	2014	71.11	0	0	0	0	val adj for pres
Crawford Harriet C. Trust	2014	114.16	0	0	0	0	val adj for pres
Crawford Harriet C. Trust	2014	117.69	0	0	0	0	val adj for pres
Crawford Harriet C. Trust	2014	433.12	0	0	0	0	val adj for pres
Crawford Harriet C. Trust	2014	243.69	0	0	0	0	val adj for pres
Crawford Harriet C. Trust	2014	147.97	0	0	0	0	val adj for pres
Crawford Harriet C. Trust	2014	147.97	0	0	0	0	val adj for pres
Crawford Harriet C. Trust	2014	147.97	0	0	0	0	val adj for pres
Crawford Harriet C. Trust	2014	147.97	0	0	0	0	val adj for pres
Crawford Harriet C. Trust	2014	39.81	0	0	0	0	val adj for pres
Crawford Harriet C. Trust	2014	1,480.86	0	0	0	0	val adj for pres
Crawford Harriet C. Trust	2014	77.25	0	0	0	0	val adj for pres
Crawford Harriet C. Trust	2014	339.86	0	0	0	0	val adj for pres
Crawford Harriet C. Trust	2014	1,222.23	0	0	0	0	val adj for pres
Crawford Harriet C. Trust	2014	1,388.93	0	0	0	0	val adj for pres
Crawford Harriet C. Trust	2014	39.81	0	0	0	0	val adj for pres
Crawford Harriet C. Trust	2014	31.49	0	0	0	0	val adj for pres
Crawford Harriet C. Trust	2014	30.94	0	0	0	0	val adj for pres
Crawford Harriet C. Trust	2014	31.49	0	0	0	0	val adj for pres
Crawford Harriet C. Trust	2014	31.49	0	0	0	0	val adj for pres
Crawford Harriet C. Trust	2014	31.49	0	0	0	0	val adj for pres
Crawford Harriet C. Trust	2014	31.49	0	0	0	0	val adj for pres
Crawford Harriet C. Trust	2014	31.49	0	0	0	0	val adj for pres
Crawford Harriet C. Trust	2014	30.83	0	0	0	0	val adj for pres
Crawford James W. III	2014	76.68	0	0	0	0	val adj for pres
Crawford James W. III	2014	56.62	0	0	0	0	val adj for pres
Crawford James W. III	2014	27.33	0	0	0	0	val adj for pres
Crawford James W. III	2014	31.49	0	0	0	0	val adj for pres
Crawford James W. III	2014	39.81	0	0	0	0	val adj for pres
Crawford James W. III	2014	19.01	0	0	0	0	val adj for pres
Crawford James W. III	2014	2.37	0	0	0	0	val adj for pres
Crawford James W. III	2014	31.49	0	0	0	0	val adj for pres
Crawford James W. III	2014	23.17	0	0	0	0	val adj for pres
Crawford James W. III	2014	31.49	0	0	0	0	val adj for pres
Crawford James W. III	2014	31.49	0	0	0	0	val adj for pres
Crawford James W. Jr.	2014	255.66	0	0	0	0	val adj for pres
Crawford James W. Jr.	2014	54.57	0	0	0	0	val adj for pres
Deans James Elton	2014	37.28	0	0	0	0	real prop - bill
Dewell Teresa Lynn	2013	0	0	4.08	0	0	pro-rate
Dorsey W. L. Jr.	2014	0	0	0	0	105.00	remove solid was
Eatmon Don A.	2014	0	0	0	0	105.00	remove solid was
1	1 1		20.75	0	0	0	i

				Motor		Solid	
Taxpayer Name	Tax Year	Real	Personal	Vehicle	MV Fee	Waste Fee	Reason
Ellington John K.	2014	0	11.27	0	0	0	correct value
Foster Enterprises LLC	2014	0	158.00	0	0	105.00	pers prop billed
Franklin Thomas W.	2014	0	0	0	0	105.00	remove solid was
Frisbie Robert N.	2014	1,056.64	0	0	0	105.00	correct value
Frisbie Robert N.	2014	87.87	0	0	0	105.00	correct value
Gentry James L. Mrs.	2014	0	17.90	0	0	105.00	pers prop billed
Gentry James L. Mrs.	2014	0	17.90	0	0	105.00	pers prop billed
Gillis Earl Bradford	2014	0	4.16	0	0	0	pers prop billed
Grant Nathaniel Vaughn	2013	0	0	27.05	0	0	transfer out
Greenway Larry Thomas	2014	0	6.49	0	0	0	pers prop billed
Gupton's Auto Upholstery	2014	0	22.88	0	0	0	pers prop billed
Gupton's Auto Upholstery	2014	0	0.91	0	0	0	pers prop billed
Hamlett Investments LLC	2014	0	0	0	0	105.00	remove solid was
Hamlett Investments LLC	2014	209.48	0	0	0	0	correct value
Hamlett Investments LLC	2014	88.94	0	0	0	0	correct value
Harpers Crane Service	2014	0	1,984.47	0	0	0	pers prop billed
Harpers Crane Service	2014	0	2,138.85	0	0	0	pers prop billed
Harpers Crane Service	2014	0	2,317.09	0	0	0	pers prop billed
Harpers Crane Service	2014	0	2,452.82	0	0	0	pers prop billed
Harpers Crane Service	2014	0	2,628.02	0	0	0	pers prop billed
Harpers Crane Service	2014	0	2,803.22	0	0	0	pers prop billed
Hart Sue heirs	2014	338.52	0	0	0	105.00	correct value
Hart Sue heirs	2011		0	0	0	105.00	
	2012	344.38	0	0	0		correct value
Hart Sue heirs		344.38	0		0	105.00	correct value
Hart Sue heirs	2014	58.24		0		0	correct value
Hernandez Benito Lopez	2008	0	41.32	0	0	102.50	change of owners
Hernandez Benito Lopez	2008	0	41.32	0	0	102.50	correct ownershi
Hernandez Benito Lopez	2008	0	41.32	0	0	102.50	pers prop billed
Hernandez Benito Lopez	2009	0	44.57	0	0	102.50	pers prop billed
Hernandez Benito Lopez	2010	0	44.57	0	0	102.50	pers prop billed
Hernandez Benito Lopez	2012	0	45.35	0	0	105.00	pers prop billed
Hernandez Benito Lopez	2013	0	45.35	0	0	105.00	pers prop billed
Hicks F. H. and Irma Estate	2014	420.08	0	0	0	0	correct value
Hicks F. H. and Irma Estate	2014	411.92	0	0	0	0	correct value
Hicks F. H. and Irma Estate	2014	411.92	0	0	0	0	correct value
Hicks F. H. and Irma Estate	2014	411.92	0	0	0	0	correct value
Hicks F. H. and Irma Estate	2014	419.05	0	0	0	0	correct value
Hicks F. H. and Irma Estate	2014	419.05	0	0	0	0	correct value
Hicks F. H. and Irma Estate	2014	20.80	0	0	0	0	correct value
Hight Robert Lee	2010	0	0	0	0	102.50	remove solid was
Hight Robert Lee	2011	0	0	0	0	105.00	remove solid was
Hight Robert Lee	2012	0	0	0	0	105.00	remove solid was
Hight Robert Lee	2013	0	0	0	0	105.00	remove solid was
Hightower Katherine K.	2014	0	0	0	0	105.00	remove solid was
Hopkins Sandra Hewitt	2013	0	0	44.19	0	0	pro-rate
Ivey Kristine W.	2011	0	116.75	0	0	0	pers prop billed
Ivey Kristine W.	2011	0	0.89	0	0	0	pers prop billed
Ivey Kristine W.	2012	0	118.77	0	0	0	pers prop billed
Ivey Kristine W.	2012	0	0.90	0	0	0	pers prop billed
Ivey Kristine W.	2012	0	118.77	0	0	0	pers prop billed
Ivey Kristine W.	2013	0	0.90	0	0	0	^ ^
•					0		pers prop billed
Keeton Marshall D. Jr.	2014	570.67	0	92.20		0	correct value
Lyons Kenyana Warren	2013	0	0 00	83.39	0	0	pro-rate
Noel William W. III	2011	0	0.89	0	0	0	pers prop billed
Noel William W. III	2011	0	33.53	0	0	0	pers prop billed

Noel William W. III	Taxpayer Name	Tax Year	Real	Personal	Motor Vehicle	MV Fee	Solid Waste Fee	Reason
Noel William W. III	* *							
Noet William W. III								* * *
Noel William W. III								* * *
Noel William W. III								* * *
Noel William W. III			-					
Noel William W. III								^ ^
Noel William W. III								^ ^
Noel William W. III								
Noel William W. III								^ ^
Noel William W. III								^ ^
Noel William W. III							-	
Noel William W. III								
Noel William W. III								^ ^
Noel William W. III								* * *
Noel William W. III								
Noel William W. III								^ ^
Peak Leasing LLC							-	
Pendergrass Ricky L								* * *
Perkinson Adam Jason   2014   0   22.07   0   0   0   0   pers prop billed								Ŭ
Perkinson Adam Jason   2014   0   5.86   0   0   0   0   pers prop billed	- ·							
Perry Annie O.   2014   0   18.83   0   0   0   0   correct/grant ex								
Pool Rock Plantation Inc.   2014   39.81   0   0   0   0   val adj for pres   Pool Rock Plantation Inc.   2014   48.13   0   0   0   0   val adj for pres   Pool Rock Plantation Inc.   2014   352.95   0   0   0   0   val adj for pres   Pool Rock Plantation Inc.   2014   31.49   0   0   0   0   val adj for pres   Pool Rock Plantation Inc.   2014   31.49   0   0   0   0   val adj for pres   Pool Rock Plantation Inc.   2014   31.49   0   0   0   0   val adj for pres   Pool Rock Plantation Inc.   2014   31.49   0   0   0   0   val adj for pres   Richardson Larry   2013   0   48.87   0   0   105.00   pers prop billed   Richardson Larry   2014   0   49.47   0   0   105.00   pers prop billed   Richardson Larry   2014   15.60   0   0   0   0   0   correct value   Smith Charles M.   2014   88.24   0   0   0   315.00   correct value   Smith Charles M.   2014   88.24   0   0   0   315.00   correct value   Smith Charles M.   2014   88.24   0   0   0   315.00   correct value   Smith Charles M.   2013   0   48.87   0   0   0   0   pers prop billed   Smith Joe Raymond   2006   0   0   0   0   0   0   0   pers prop billed   Stainback Ronald E.   2014   0   0   0   0   105.00   remove solid was   Stainback Ronald E.   2014   31.06   0   0   0   105.00   remove solid was   Stainback Ronald E.   2014   31.06   0   0   0   0   105.00   remove solid was   Stainback Ronald E.   2014   31.06   0   0   0   0   0   0   remove solid was   Stainback Ronald E.   2014   30.931   0   0   0   0   0   remove solid was   Stainback Ronald E.   2014   30.931   0   0   0   0   0   0   remove solid was   Stainback Ronald E.   2014   31.06   0   0   0   0   0   0   0   0   remove solid was   Stainback Ronald E.   2014   31.06   0   0   0   0   0   0   remove solid was   Stainback Ronald E.   2014   31.06   0   0   0   0   0   0   0   remove solid was   Stainback Ronald E.   2014   31.06   0   0   0   0   0   0   0   remove solid was   Stainback Ronald E.   2014   31.06   0   0   0   0   0   0   0   0   remove solid was   Stainback Ronald E.   2014								
Pool Rock Plantation Inc.   2014   48.13   0   0   0   0   0   val adj for pres   Pool Rock Plantation Inc.   2014   352.95   0   0   0   0   0   val adj for pres   Pool Rock Plantation Inc.   2014   31.49   0   0   0   0   0   val adj for pres   Pool Rock Plantation Inc.   2014   31.49   0   0   0   0   0   val adj for pres   Pool Rock Plantation Inc.   2014   31.49   0   0   0   0   0   val adj for pres   Richardson Larry   2013   0   48.87   0   0   105.00   pers prop billed   Richardson Larry   2014   0   49.47   0   0   105.00   pers prop billed   Richardson Larry   2014   15.60   0   0   0   0   0   correct value   Smith Charles M.   2014   88.24   0   0   0   315.00   correct value   Smith Charles M.   2014   88.24   0   0   0   315.00   correct value   Smith Charles M.   2014   88.24   0   0   0   315.00   remove solid was   Smith Charlie A.   2013   0   48.87   0   0   0   pers prop billed   Stainback Ronald E.   2014   0   0   0   0   0   pers prop billed   Stainback Ronald E.   2014   0   0   0   0   105.00   remove solid was   Stainback Ronald E.   2014   0   0   0   0   105.00   remove solid was   Stainback Ronald E.   2014   0   0   0   0   105.00   remove solid was   Stainback Ronald E.   2014   31.06   0   0   0   0   105.00   remove solid was   Stainback Ronald E.   2014   30.931   0   0   0   0   0   0   0   0   Stuckey Shirley   2010   0   48.05   0   0   105.00   pers prop billed   Stuckey Shirley   2011   0   48.05   0   0   105.00   pers prop billed   Stuckey Shirley   2013   0   48.87   0   0   105.00   pers prop billed   Stuckey Shirley   2013   0   48.87   0   0   105.00   pers prop billed   Stuckey Shirley   2013   0   48.87   0   0   105.00   pers prop billed   Stuckey Shirley   2014   34.43   0   0   0   0   0   0   0   0   Taylor Carrie Mrs.   2005   44.83   0   0   0   0   0   0   0   0   Taylor Carrie Mrs.   2006   44.83   0   0   0   0   0   0   0   0   Taylor Carrie Mrs.   2007   44.83   0   0   0   0   0   0   0   0   Taylor Carrie Mrs.   2007   44.83   0   0   0   0   0   0							-	
Pool Rock Plantation Inc.   2014   352.95   0   0   0   0   0   val adj for pres   Pool Rock Plantation Inc.   2014   31.49   0   0   0   0   0   val adj for pres   Pool Rock Plantation Inc.   2014   31.49   0   0   0   0   0   val adj for pres   Pool Rock Plantation Inc.   2014   31.49   0   0   0   0   val adj for pres   Richardson Larry   2013   0   48.87   0   0   105.00   pers prop billed   Richardson Larry   2014   0   49.47   0   0   105.00   pers prop billed   Rose Patricia Watkins   2014   15.60   0   0   0   0   0   correct value   Rose Patricia Watkins   2014   88.24   0   0   0   315.00   correct value   Rose Patricia Watkins   2014   88.24   0   0   0   315.00   correct value   Rose Patricia Watkins   2014   88.24   0   0   0   315.00   correct value   Rose Patricia Watkins   2014   88.24   0   0   0   0   315.00   correct value   Rose Patricia Watkins   2014   88.24   0   0   0   0   0   pers prop billed   Rose Patricia Watkins   2014   88.24   0   0   0   0   0   0   pers prop billed   Rose Patricia Watkins   2014   88.24   0   0   0   0   0   0   pers prop billed   Rose Patricia Watkins   2014   88.24   0   0   0   0   0   0   pers prop billed   Rose Patricia Watkins   2014   88.24   0   0   0   0   0   0   pers prop billed   Rose Patricia Watkins   2013   0   48.87   0   0   0   0   0   0   0   Rose Patricia Watkins   2014   31.06   0   0   0   0   0   0   0   0   Rose Patricia Watkins   2014   31.06   0   0   0   0   0   0   0   0   0								, i
Pool Rock Plantation Inc.         2014         31.49         0         0         0         0         val adj for pres           Pool Rock Plantation Inc.         2014         31.49         0         0         0         0         val adj for pres           Richardson Larry         2013         0         48.87         0         0         105.00         pers prop billed           Richardson Larry         2014         0         49.47         0         0         105.00         pers prop billed           Richardson Larry         2014         15.60         0								• •
Pool Rock Plantation Inc.   2014   31.49   0   0   0   0   0   0   val adj for pres								· · ·
Richardson Larry         2013         0         48.87         0         0         105.00         pers prop billed           Richardson Larry         2014         0         49.47         0         0         105.00         pers prop billed           Rose Patricia Watkins         2014         15.60         0         0         0         0 correct value           Smith Charles M.         2014         88.24         0         0         0         315.00         correct value           Smith Charles M.         2014         88.24         0         0         0         315.00         remove solid was           Smith Charlie A.         2013         0         48.87         0         0         0         pers prop billed           Smith Joe Raymond         2006         0         0         0         0         90.00         pers prop billed           Stainback Ronald E.         2014         0         0         0         0         105.00         remove solid was           Stainback Ronald E.         2014         31.06         0         0         0         105.00         remove solid was           Stainback Trucking Inc.         2014         30.931         0         0         0								, i
Richardson Larry         2014         0         49.47         0         0         105.00         pers prop billed           Rose Patricia Watkins         2014         15.60         0         0         0         0         correct value           Smith Charles M.         2014         88.24         0         0         0         315.00         correct value           Smith Charles M.         2014         88.24         0         0         0         315.00         correct value           Smith Charles M.         2013         0         48.87         0         0         0         pers prop billed           Smith Joe Raymond         2006         0         0         0         0         90.00         pers prop billed           Stainback Ronald E.         2014         0         0         0         0         105.00         remove solid was           Stainback Ronald E.         2014         31.06         0         0         105.00         remove solid was           Stainback Trucking Inc.         2014         31.06         0         0         0         0         0         remove solid was           Stuckey Shirley         2010         0         48.05         0         0 <td></td> <td></td> <td></td> <td></td> <td></td> <td></td> <td></td> <td>· ·</td>								· ·
Rose Patricia Watkins   2014   15.60   0   0   0   0   0   0   0   0   0								
Smith Charles M.         2014         88.24         0         0         315.00         correct value           Smith Charles M.         2014         88.24         0         0         315.00         remove solid was           Smith Charlie A.         2013         0         48.87         0         0         pers prop billed           Smith Joe Raymond         2006         0         0         0         90.00         pers prop billed           Stainback Ronald E.         2014         0         0         0         105.00         remove solid was           Stainback Ronald E.         2014         0         0         0         105.00         remove solid was           Stainback Ronald E.         2014         31.06         0         0         0         105.00         remove solid was           Stainback Ronald E.         2014         31.06         0         0         0         0         0         correct value           Stainback Trucking Inc.         2014         31.06         0         0         0         0         0         correct value           Stuckey Shirley         2010         0         48.05         0         0         105.00         pers prop billed	•							<b>*</b>
Smith Charles M.         2014         88.24         0         0         315.00         remove solid was           Smith Charlie A.         2013         0         48.87         0         0         pers prop billed           Smith Joe Raymond         2006         0         0         0         0         90.00         pers prop billed           Stainback Ronald E.         2014         0         0         0         105.00         remove solid was           Stainback Ronald E.         2014         31.06         0         0         105.00         remove solid was           Stainback Ronald E.         2014         31.06         0         0         0         105.00         remove solid was           Stainback Ronald E.         2014         31.06         0         0         0         0         0         crower solid was           Stainback Ronald E.         2014         31.06         0         0         0         0         0         crower solid was           Stainback Ronald E.         2014         31.06         0         0         0         0         0         0         0         crower solid was           Stainback Ronald E.         2014         31.06         0								_
Smith Charlie A.         2013         0         48.87         0         0         pers prop billed           Smith Joe Raymond         2006         0         0         0         0         90.00         pers prop billed           Stainback Ronald E.         2014         0         0         0         105.00         remove solid was           Stainback Ronald E.         2014         31.06         0         0         0         105.00         remove solid was           Stainback Ronald E.         2014         0         0         0         0         105.00         remove solid was           Stainback Ronald E.         2014         31.06         0         0         0         0         correct value           Stainback Ronald E.         2014         309.31         0         0         0         0         correct value           Stainback Struckey Shirley         2010         0         48.05         0         0         102.50         pers prop billed           Stuckey Shirley         2011         0         48.87         0         0         105.00         pers prop billed           Stuckey Shirley         2013         0         48.87         0         0         105.00								
Smith Joe Raymond         2006         0         0         0         90.00         pers prop billed           Stainback Ronald E.         2014         0         0         0         105.00         remove solid was           Stainback Ronald E.         2014         31.06         0         0         0         105.00         remove solid was           Stainback Ronald E.         2014         0         0         0         0         0         0         orrect value           Stainback Ronald E.         2014         31.06         0         0         0         0         orrect value           Stainback Ronald E.         2014         309.31         0         0         0         0         orrect value           Stainback Trucking Inc.         2014         309.31         0         0         0         0         real prop - bill           Stuckey Shirley         2010         0         48.05         0         0         102.50         pers prop billed           Stuckey Shirley         2011         0         48.87         0         0         105.00         pers prop billed           Stuckey Shirley         2013         0         48.87         0         0         105.00								
Stainback Ronald E.         2014         0         0         0         105.00         remove solid was           Stainback Ronald E.         2014         31.06         0         0         105.00         remove solid was           Stainback Ronald E.         2014         0         0         0         0         105.00         remove solid was           Stainback Ronald E.         2014         31.06         0         0         0         0         correct value           Stainback Trucking Inc.         2014         309.31         0         0         0         0         real prop - bill           Stuckey Shirley         2010         0         48.05         0         0         105.00         pers prop billed           Stuckey Shirley         2011         0         48.87         0         0         105.00         pers prop billed           Stuckey Shirley         2012         0         48.87         0         0         105.00         pers prop billed           Stuckey Shirley         2013         0         48.87         0         0         105.00         pers prop billed           Stuckey Shirley         2013         0         48.87         0         0         105.00								
Stainback Ronald E.         2014         31.06         0         0         105.00         remove solid was           Stainback Ronald E.         2014         0         0         0         0         105.00         remove solid was           Stainback Ronald E.         2014         31.06         0         0         0         0         0         correct value           Stainback Trucking Inc.         2014         309.31         0         0         0         0         real prop - bill           Stuckey Shirley         2010         0         48.05         0         0         105.00         pers prop billed           Stuckey Shirley         2011         0         48.87         0         0         105.00         pers prop billed           Stuckey Shirley         2012         0         48.87         0         0         105.00         pers prop billed           Stuckey Shirley         2013         0         48.87         0         0         105.00         pers prop billed           Stuckey Shirley         2013         0         48.87         0         0         105.00         pers prop billed           Stuckey Shirley         2013         0         48.87         0	· ·							
Stainback Ronald E.         2014         0         0         0         105.00         remove solid was           Stainback Ronald E.         2014         31.06         0         0         0         0         correct value           Stainback Trucking Inc.         2014         309.31         0         0         0         0         real prop - bill           Stuckey Shirley         2010         0         48.05         0         0         105.00         pers prop billed           Stuckey Shirley         2011         0         48.87         0         0         105.00         pers prop billed           Stuckey Shirley         2013         0         48.87         0         0         105.00         pers prop billed           Stuckey Shirley         2013         0         48.87         0         0         105.00         pers prop billed           Stuckey Shirley         2013         0         48.87         0         0         105.00         pers prop billed           Stuckey Shirley         2013         0         48.87         0         0         0         105.00         pers prop billed           Stuckey Shirley         2013         42.58         0         0 <td< td=""><td></td><td></td><td></td><td></td><td></td><td></td><td></td><td></td></td<>								
Stainback Ronald E.         2014         31.06         0         0         0         0 real prop - bill           Stainback Trucking Inc.         2014         309.31         0         0         0         0         real prop - bill           Stuckey Shirley         2010         0         48.05         0         0         105.00         pers prop billed           Stuckey Shirley         2012         0         48.87         0         0         105.00         pers prop billed           Stuckey Shirley         2013         0         48.87         0         0         105.00         pers prop billed           Stuckey Shirley         2013         0         48.87         0         0         105.00         pers prop billed           Stuckey Shirley         2013         0         48.87         0         0         105.00         pers prop billed           Stuckey Shirley         2013         0         48.87         0         0         0         0         pers prop billed           Stuckey Shirley         2013         0         48.87         0         0         0         0         foreclosure           Taylor Carrie Mrs.         2003         42.58         0         0		-						
Stainback Trucking Inc.         2014         309.31         0         0         0         real prop - bill           Stuckey Shirley         2010         0         48.05         0         0         102.50         pers prop billed           Stuckey Shirley         2011         0         48.05         0         0         105.00         pers prop billed           Stuckey Shirley         2012         0         48.87         0         0         105.00         pers prop billed           Stuckey Shirley         2013         0         48.87         0         0         105.00         pers prop billed           Stuckey Shirley         2013         0         48.87         0         0         105.00         pers prop billed           Stuckey Shirley         2013         0         48.87         0         0         105.00         pers prop billed           Stuckey Shirley         2013         42.58         0         0         0         0         pers prop billed           Taylor Carrie Mrs.         2003         42.58         0         0         0         0         0         foreclosure           Taylor Carrie Mrs.         2006         44.83         0         0         0 <td></td> <td></td> <td></td> <td></td> <td></td> <td></td> <td></td> <td></td>								
Stuckey Shirley         2010         0         48.05         0         0         102.50         pers prop billed           Stuckey Shirley         2011         0         48.05         0         0         105.00         pers prop billed           Stuckey Shirley         2012         0         48.87         0         0         105.00         pers prop billed           Stuckey Shirley         2013         0         48.87         0         0         105.00         pers prop billed           Taylor Carrie Mrs.         2003         42.58         0         0         0         105.00         pers prop billed           Taylor Carrie Mrs.         2003         42.58         0         0         0         0         105.00         pers prop billed           Taylor Carrie Mrs.         2003         42.58         0 <td< td=""><td></td><td></td><td></td><td></td><td></td><td></td><td></td><td></td></td<>								
Stuckey Shirley         2011         0         48.05         0         0         105.00 pers prop billed           Stuckey Shirley         2012         0         48.87         0         0         105.00 pers prop billed           Stuckey Shirley         2013         0         48.87         0         0         105.00 pers prop billed           Taylor Carrie Mrs.         2003         42.58         0         0         0         0         pers prop billed           Taylor Carrie Mrs.         2003         42.58         0								
Stuckey Shirley         2012         0         48.87         0         0         105.00         pers prop billed           Stuckey Shirley         2013         0         48.87         0         0         105.00         pers prop billed           Taylor Carrie Mrs.         2003         42.58         0         0         0         0         0 foreclosure           Taylor Carrie Mrs.         2004         43.43         0         0         0         0         0 foreclosure           Taylor Carrie Mrs.         2005         44.83         0         0         0         0 foreclosure           Taylor Carrie Mrs.         2006         44.83         0         0         0         0 foreclosure           Taylor Carrie Mrs.         2007         44.83         0         0         0         0 foreclosure           Taylor Carrie Mrs.         2008         43.35         0         0         0         0 foreclosure           Taylor Carrie Mrs.         2009         43.47         0         0         0         0 foreclosure           Taylor Carrie Mrs.         2010         43.47         0         0         0         0 foreclosure           Taylor Carrie Mrs.         2011 <td< td=""><td></td><td></td><td></td><td></td><td></td><td></td><td></td><td>· · · ·</td></td<>								· · · ·
Stuckey Shirley         2013         0         48.87         0         0         105.00         pers prop billed           Taylor Carrie Mrs.         2003         42.58         0         0         0         0         0 foreclosure           Taylor Carrie Mrs.         2004         43.43         0         0         0         0         0 foreclosure           Taylor Carrie Mrs.         2005         44.83         0         0         0         0 foreclosure           Taylor Carrie Mrs.         2006         44.83         0         0         0         0 foreclosure           Taylor Carrie Mrs.         2007         44.83         0         0         0         0 foreclosure           Taylor Carrie Mrs.         2008         43.35         0         0         0         0 foreclosure           Taylor Carrie Mrs.         2009         43.47         0         0         0         0 foreclosure           Taylor Carrie Mrs.         2010         43.47         0         0         0         0 foreclosure           Taylor Carrie Mrs.         2011         43.40         0         0         0         0 foreclosure           Taylor Carrie Mrs.         2012         43.40	·							* * *
Taylor Carrie Mrs.         2003         42.58         0         0         0         0 foreclosure           Taylor Carrie Mrs.         2004         43.43         0         0         0         0         0 foreclosure           Taylor Carrie Mrs.         2005         44.83         0         0         0         0         0 foreclosure           Taylor Carrie Mrs.         2006         44.83         0         0         0         0 foreclosure           Taylor Carrie Mrs.         2007         44.83         0         0         0         0 foreclosure           Taylor Carrie Mrs.         2008         43.35         0         0         0         0 foreclosure           Taylor Carrie Mrs.         2009         43.47         0         0         0         0 foreclosure           Taylor Carrie Mrs.         2010         43.47         0         0         0         0 foreclosure           Taylor Carrie Mrs.         2011         43.40         0         0         0         0 foreclosure           Taylor Carrie Mrs.         2012         43.40         0         0         0         0 foreclosure           Taylor Carrie Mrs.         2013         44.52         0         0 <td>•</td> <td></td> <td></td> <td></td> <td></td> <td></td> <td></td> <td>* * *</td>	•							* * *
Taylor Carrie Mrs.         2004         43.43         0         0         0         0 foreclosure           Taylor Carrie Mrs.         2005         44.83         0         0         0         0         0 foreclosure           Taylor Carrie Mrs.         2006         44.83         0         0         0         0 foreclosure           Taylor Carrie Mrs.         2007         44.83         0         0         0         0 foreclosure           Taylor Carrie Mrs.         2008         43.35         0         0         0         0 foreclosure           Taylor Carrie Mrs.         2009         43.47         0         0         0         0 foreclosure           Taylor Carrie Mrs.         2010         43.47         0         0         0         0 foreclosure           Taylor Carrie Mrs.         2011         43.40         0         0         0         0 foreclosure           Taylor Carrie Mrs.         2012         43.40         0         0         0         0 foreclosure           Taylor Carrie Mrs.         2013         44.52         0         0         0 foreclosure								^ ^
Taylor Carrie Mrs.         2005         44.83         0         0         0         0 foreclosure           Taylor Carrie Mrs.         2006         44.83         0         0         0         0         0 foreclosure           Taylor Carrie Mrs.         2007         44.83         0         0         0         0 foreclosure           Taylor Carrie Mrs.         2008         43.35         0         0         0         0 foreclosure           Taylor Carrie Mrs.         2009         43.47         0         0         0         0 foreclosure           Taylor Carrie Mrs.         2010         43.47         0         0         0         0 foreclosure           Taylor Carrie Mrs.         2011         43.40         0         0         0         0 foreclosure           Taylor Carrie Mrs.         2012         43.40         0         0         0         0 foreclosure           Taylor Carrie Mrs.         2013         44.52         0         0         0         0 foreclosure	•							
Taylor Carrie Mrs.         2006         44.83         0         0         0         0 foreclosure           Taylor Carrie Mrs.         2007         44.83         0         0         0         0 foreclosure           Taylor Carrie Mrs.         2008         43.35         0         0         0         0 foreclosure           Taylor Carrie Mrs.         2009         43.47         0         0         0         0 foreclosure           Taylor Carrie Mrs.         2010         43.47         0         0         0         0 foreclosure           Taylor Carrie Mrs.         2011         43.40         0         0         0         0 foreclosure           Taylor Carrie Mrs.         2012         43.40         0         0         0         0 foreclosure           Taylor Carrie Mrs.         2013         44.52         0         0         0         0 foreclosure	•							
Taylor Carrie Mrs.         2007         44.83         0         0         0         0 foreclosure           Taylor Carrie Mrs.         2008         43.35         0         0         0         0 foreclosure           Taylor Carrie Mrs.         2009         43.47         0         0         0         0 foreclosure           Taylor Carrie Mrs.         2010         43.47         0         0         0         0 foreclosure           Taylor Carrie Mrs.         2011         43.40         0         0         0         0 foreclosure           Taylor Carrie Mrs.         2012         43.40         0         0         0         0 foreclosure           Taylor Carrie Mrs.         2013         44.52         0         0         0         0 foreclosure	-							
Taylor Carrie Mrs.         2008         43.35         0         0         0         0         foreclosure           Taylor Carrie Mrs.         2009         43.47         0         0         0         0         foreclosure           Taylor Carrie Mrs.         2010         43.47         0         0         0         0         foreclosure           Taylor Carrie Mrs.         2011         43.40         0         0         0         0         foreclosure           Taylor Carrie Mrs.         2012         43.40         0         0         0         0         foreclosure           Taylor Carrie Mrs.         2013         44.52         0         0         0         0         foreclosure	•							
Taylor Carrie Mrs.         2009         43.47         0         0         0         0 foreclosure           Taylor Carrie Mrs.         2010         43.47         0         0         0         0 foreclosure           Taylor Carrie Mrs.         2011         43.40         0         0         0         0 foreclosure           Taylor Carrie Mrs.         2012         43.40         0         0         0         0 foreclosure           Taylor Carrie Mrs.         2013         44.52         0         0         0         0 foreclosure	•							
Taylor Carrie Mrs.         2010         43.47         0         0         0         0 foreclosure           Taylor Carrie Mrs.         2011         43.40         0         0         0         0         foreclosure           Taylor Carrie Mrs.         2012         43.40         0         0         0         0         foreclosure           Taylor Carrie Mrs.         2013         44.52         0         0         0         0         foreclosure	•							
Taylor Carrie Mrs.         2011         43.40         0         0         0         0 foreclosure           Taylor Carrie Mrs.         2012         43.40         0         0         0         0         foreclosure           Taylor Carrie Mrs.         2013         44.52         0         0         0         0         foreclosure	•							
Taylor Carrie Mrs.         2012         43.40         0         0         0         0 foreclosure           Taylor Carrie Mrs.         2013         44.52         0         0         0         0 foreclosure	•							
Taylor Carrie Mrs.         2013         44.52         0         0         0         0         foreclosure	•							
	•							
	Taylor Carrie Mrs.	2013	44.32	0	0	0	0	foreclosure

Taxpayer Name	Tax Year	Real	Personal	Motor Vehicle	MV Fee	Solid Waste Fee	Reason
Thomas Veronica	2005	0	126.98	0	0	90.00	pers prop billed
Thomas Veronica	2006	0	116.78	0	0	90.00	pers prop billed
Turrentine Robert	2013	265.89	0	0	0	0	real prop - bill
Turrentine Robert	2013	0	85.98	0	0	0	correct/grant ex
Turrentine Robert	2014	269.12	0	0	0	0	real prop - bill
Turrentine Robert	2014	0	82.67	0	0	0	correct/grant ex
Valdez Salvador Rodriguez	2014	24.42	0	0	0	0	correct value
Vance Plumbing Service	2014	0	189.94	0	0	0	pers prop billed
Vance Plumbing Service	2014	0	204.72	0	0	0	pers prop billed
Vance Plumbing Service	2014	0	221.78	0	0	0	pers prop billed
Vance Plumbing Service	2014	0	234.78	0	0	0	pers prop billed
Vance Plumbing Service	2014	0	251.55	0	0	0	pers prop billed
Vance Plumbing Service	2014	0	268.32	0	0	0	pers prop billed
Wade Jeffrey Renn	2014	0	0	0	0	105.00	remove solid was
Ward James Augustine Jr.	2012	0	0	33.56	0	0	pro-rate
Williams Billy D. heirs	2003	7.55	0	0	0	75.00	foreclosure
Williams Billy D. heirs	2004	7.70	0	0	0	75.00	foreclosure
Williams Billy D. heirs	2005	7.95	0	0	0	90.00	foreclosure
Williams Billy D. heirs	2006	7.95	0	0	0	90.00	foreclosure
Williams Billy D. heirs	2006	120	0	0	0	0	foreclosure
Williams Billy D. heirs	2007	7.95	0	0	0	95.00	foreclosure
Williams Billy D. heirs	2007	180.00	0	0	0	0	foreclosure
Williams Billy D. heirs	2008	99.90	0	0	0	102.50	foreclosure
Williams Billy D. heirs	2008	2,468.25	0	0	0	0	foreclosure
Williams Billy D. heirs	2009	80.92	0	0	0	0	foreclosure
Williams Billy D. heirs	2010	80.92	0	0	0	0	foreclosure
Williams Billy D. heirs	2011	80.92	0	0	0	0	foreclosure
Williams Billy D. heirs	2012	80.92	0	0	0	0	foreclosure
Williams Billy D. heirs	2013	82.99	0	0	0	0	foreclosure
Williams Billy D. heirs	2013	0	0	0	0	300.00	foreclosure
Williams Billy D. heirs	2014	83.59	0	0	0	0	foreclosure
Wortham Lawrence A	2014	50.91	0	0	0	0	correct value
Yarborough Carolyn A.	2008	130.85	0	0	0	0	foreclosure
Yarborough Carolyn A.	2009	131.23	0	0	0	0	foreclosure
Yarborough Carolyn A.	2010	131.23	0	0	0	0	foreclosure
Yarborough Carolyn A.	2011	0	0	0	0	3,480.56	foreclosure
Yarborough Carolyn A.	2011	131.12	0	0	0	0	foreclosure
Yarborough Carolyn A.	2012	60.78	0	0	0	0	foreclosure
Yarborough Carolyn A.	2013	62.34	0	0	0	0	foreclosure
Yarborough Carolyn A.	2014	62.78	0	0	0	0	foreclosure
Yarborough Cary heirs	2007	38.29	0	0	0	0	foreclosure
Yarborough Cary heirs	2008	51.91	0	0	0	0	foreclosure
Yarborough Cary heirs	2009	50.91	0	0	0	0	foreclosure
Yarborough Cary heirs	2010	50.91	0	0	0	0	foreclosure
Yarborough Cary heirs	2011	50.91	0	0	0	0	foreclosure
Yarborough Cary heirs	2012	51.79	0	0	0	0	foreclosure
Yarborough Cary heirs	2013	51.79	0	0	0	0	foreclosure
Yarborough Cary heirs	2014	52.42	0	0	0	0	foreclosure
Total		\$23,564.65	\$28,476.58	\$193.98	-	\$9,285.56	
Total Refunds and Releases	\$61,520.77						

#### **HENDERSON-VANCE COUNTY 911**

# NUMBER OF CALLS REPORT BY COMPLAINT (ALL UNITS) TIME PERIOD:12/21/2014 09:00:00 Through 01/20/2015 23:59:59

TOTAL 4,994

DEPARTMENT	COMMENT	TOTAL	COUNTY	CITY	STATE	OTHER
DATA WITH NO DEPARTMENT		110				110
AFTON VOLUNTEER FIRE DEPARTMENT	County VFD Dispatch	3	3			
AMERICAN RED CROSS	Other Dispatch	1				1
BEARPOND VOLUNTEER FIRE DEPARTMENT	County VFD Dispatch	36	36			
BERTIE AMUBLANCE SERVICE	City & County Dispatch-actual	4	4			
COKESBURY VOLUNTEER FIRE DEPARTMENT	County VFD Dispatch	19	19			
CSX RAILROAD	Other Dispatch	1				1
DREWRY VOLUNTEER FIRE DEPARTMENT	County VFD Dispatch	12	12			
CENTURYLINK	Other Dispatch	0				0
EPSOM VOLUNTEER FIRE DEPARTMENT	County VFD Dispatch	14	14			
HENDERSON FIRE DEPARTMENT-STA 1	City Dispatch	317		317		
HENDERSON FIRE DEPARTMENT-STA 2	City Dispatch	154		154		
HENDERSON POLICE DEPARTMENT	City Dispatch	2,244		2,244		
HENDERSON STREET DEPT	City Dispatch	3		3		
HENDERSON WATER DEPARTMENT	City Dispatch	20		20		
HICKSBORO VOLUNTEER FIRE DEPARTMENT	County VFD Dispatch	26	26			
KITTRELL VOLUNTEER FIRE DEPARTMENT	County VFD Dispatch	21	21			
NORTH CAROLINA DEPT OF PARKS	State Dispatch	1			1	
NORTH CAROLINA DEPT OF TRANSPORTATION	State Dispatch	9			9	
NORTH CAROLINA DIVISION OF MOTOR VEHICLES	State Dispatch	0			0	
NORTH CAROLINA FORESTRY SERVICE	State Dispatch	2			2	
NORTH CAROLINA MAGISTRATE OFFICE	State Dispatch	0			0	
NORTH CAROLINA MEDICAL EXAMINER	State Dispatch	2			2	
NORTH CAROLINA PROBATION & PAROLE	State Dispatch	0			0	
NORTH CAROLINA STATE HIGHWAY PATROL	State Dispatch	55			55	
NORTH CAROLINA WILDLIFE	State Dispatch	0			0	
PROGRESS ENERGY	Other Dispatch	3				3
PUBLIC SERVICE GAS	Other Dispatch	0	V			0
RIDGEWAY VOLUNTEER FIRE DEPARTMENT	County VFD Dispatch	2	2			
TOWNSVILLE VOLUNTEER FIRE DEPARTMENT	County VFD Dispatch	27	27			
VANCE COUNTY AMBULANCE SERVICE (EMS)	City & County Dispatch-actual	596	248	345		3
VANCE COUNTY ANIMAL CONTROL	County Dispatch	72	72			
VANCE CO DEPT OF SOCIAL SERVICES	County Dispatch	2	2			
VANCE COUNTY EMERGENCY MANAGEMENT	City & County Dispatch	. 5	5			
VANCE COUNTY FIRE DEPARTMENT	County Dispatch/FIRE	129	129			
VANCE COUNTY RESCUE SQUAD	County Dispatch	41	41			
VANCE COUNTY SHERIFF DEPARTMENT	County Dispatch	2,081	2,081			
WAKE ELECTRIC COOPERATIVE	Other Dispatch	0				0
WATKINS VOLUNTEER FIRE DEPARTMENT	County VFD Dispatch	12	12			
	TOTALS	6,024	2,754	3,083	69	118

Signature: Prepared by: Carey T. Baker, 911 Database Coordinator

Signature: Walk Leaves
Reviewed by William J. Reavis, Assistant Director

01/28/2015

# HENDERSON-VANCE CO 911 Number Of Calls Report by Complaint

Jurisdiction: HEN-VAN First Date: 12/21/2014

Last Date: 01/20/2015

STATE	La		
ABDOMEND ABDOMINAL PAIN OF PROBLEMS 13 ARNV ABANDONED VEHICLE 1 ACC-PD ACCIDENT PROPERTY DAMAGE 104 ACC-PD ACCIDENT PROPERTY DAMAGE 1104 ACC-PD ACCIDENT PROPERTY DAMAGE 111 AIR PLANE CR ACCIDENT PRESONAL INJURY 131 AIR PLANE CRASH 1 1 ALARM ARPLANE CRASH 1 1 ALARM ARPLANE CRASH 1 1 ALARM ARPLANE CRASH 1 1 ALARM ALARM AREJBENCE OR BUSINESS 273 ALARMINED ALARM MEDICAL 1 12 ALLERG-BMD ALLERGIC REACTION / ENVENOMATIC 3 ANIMAL-EMD ALLERGIC REACTION / ENVENOMATIC 3 ANIMAL-EMD ALLERGIC REACTION / ENVENOMATIC 3 ANIMAL SINE / ATTACK 2 2 ANIMA ANIMAL COMPLAINT/SICIOUS ANIMAI 07 ASAG ASSIST MOTORIST 70 ASSAULT-EMD ASSAULT OR SEXULA ASSAULT 1 IN PI 3 ASSAULT-EMD ASSAULT OR SEXULA ASSAULT 3 34 BACKPAIN-EMD BACK PAIN (NON-TRAUMATIC) 7 7 BE MV BREAKING AND ENTERING TO A MOTO 13 BONDSET BOND SET 1 1 BREATH-EMD BREATH-ING NON-TRAUMATIC) 7 7 BREATH-EMD BREATH-ING PROBLEMS 92 BURG-IP BURGULARY/BE BIN PROCRESS 4 4 BURGLARY BURGLARY BURNS (SCALDS) OR EXPLOSIONS (FP 11 BURGLARY BURNS (SCALDS) OR EXPLOSIONS (FP 11 CARBON-EMD CARBON-EMD CARBON MONOXIDE / INHALATION / H 2 CAR CARBON-EMD CARBON MONOXIDE / INHALATION / H 2 CARDON-EMD COMMUNICATING THERATS 8 COMMUNICATING THERATS 9 DIRECTIC BURNET THERATO 1 15 CHARGE COMMUNICATING THERATS 9 DIRECTIC BURNET THERATO 1 1 1 1 1 1 1 1 1 1 1 1 1 1 1 1 1 1 1	Complaint		Number
ABDOMINAL PAIN OR PROBLEMS ABNV ABANCONED VEHICLE 1 ACC-PD ACCIDENT PROPERTY DAMAGE 104 ACC-PD ACCIDENT PROPERTY DAMAGE 104 ACC-PD ACCIDENT PROPERTY DAMAGE 1104 ACC-PD ACCIDENT PROPERTY DAMAGE 1104 ACC-PD ACCIDENT PROPERTY DAMAGE 111 AIR PLANE CR ARPLANE CRASH 1 ALARM FALSE 1103 ALARM FALSE 1103 ALARM FALSE 1003 ALARM FALSE 1003 ALARM MED ALARM MEDICAL 12 ALLERGIC REACTION / ENVENOMATIC 3 ANIMAL-EMD ANIMAL BITE / ATTACK 2 ANIM ANIMAL-EMD ANIMAL DAMAGE PROPERTY DAMAGE 110 ASSAULT-EMD ASSIST MOTORIST 70 ASSAULT-EMD ASSIST MOTORIST 70 ASSAULT-EMD ASSIST MOTORIST 70 BE MV BEAKING AND ENTERING TO A MOTO 13 BE MV BEAKING AND ENTERING TO A MOTO 13 BE MV BEAKING AND ENTERING TO A MOTO 13 BONDISET BOND SET 1 BREATH-EMD BREATH-ING PROBLEMS 92 BURG-IP BURGULARY/BSE IN PROGRESS 4 BURG-IP BURGULARY/BSE IN PROGRESS 9 BURG-IP BURGULARY/BSE 9 BURG-IP BUR	911HU	911 HANG UP CALL	50
ACC-PD ACCIDENT PROPERTY DAMAGE ACC-PI ACCIDENT PERSONAL INJURY AIR PLANE CR AIRPLANE CR AIRPLANE CR AIRPLANE CRASH ALARM ALARM ALARM RESIDENCE OR BUSINESS 273 ALARMANDA ALARM RESIDENCE OR BUSINESS ALARMANDA ALARMA FALSE 103 ALARMANDA ALARMA FALSE 103 ALARMANDA ALARMA FALSE 104 ALLERG-END ALLERG-END ALLERG-END ALLERG-END ANIMAL BITE / ATTACK ANIMA ANIMAL BITE / ATTACK ANIMA ARMED SUSP ASSAULT COMPLAINT/VISCIOUS ANIMAI ARMED SUSPECT (MAN WITH A GUN) ASSAULT-EMD ASSAULT FEMD ASSAULT OR SEXUAL ASSAULT IN PI ASSAULT FEMD ASSAULT OR SEXUAL ASSAULT BACK PAIN NON-TRAUNAUTIC) BE MY BREAKING AND ENTERING TO A MOTC BONDOSET BONDING BOND SET BERATH-END BURG-IP BURGULARY BURG-LARY BURG-LARY BURG-LARY BURG-LARY BURG-LARY BURG-LARY BURG-LARY BURG-LARY CARBON-END CARBON-EMD CARBON MONOSIDE / INHALATION / H. 2 CARBON-EMD CARBON MONOSIDE / INHALATION / H. 2 CARDIA-CARBON MONOSIDE / INHALATION / H. 2 CARDIA-CARBON MONOSIDE / INHALATION / H. 2 CARDIA-CRESS AND RECKLESS DRIVER CARDIA-CRESS AND ACCIDENCESS CHASSE CHASST CHAST COMPULS-EMD CHESTPAI-EMD CHEST PAIN CHESTPAI-EMD CHEST PAIN CHESTPAI-EMD CHEST PAIN CHEST	ABDOM-EMD	ABDOMINAL PAIN OR PROBLEMS	13
ACC-PI ACCIDENT PERSONAL INJURY AIR PLANE CR AIR PLANE CR AIR PLANE CRASH ALARM ALARM RESIDENCE OR BUSINESS 273 ALARMFALSE ALARM ALARM RESIDENCE OR BUSINESS 273 ALARMFALSE ALARMMED ALARM MEDICAL 112 ALLERG-END ALLERGIC REACTION / ENVENOMATIC ALLERG-END ALLERGIC REACTION / ENVENOMATIC ANIMAL END AMIMAL END AMIMAL END AMIMAL END ALLERGIC REACTION / ENVENOMATIC ANIMA ANIMAL COMPLAINT/VISCIOUS ANIMAL ARMED SUSPE ARMED SUSPECT (MAN WITH A GUN) ASAG ASSIST OTHER AGENCY ASAG ASSIST OTHER AGENCY ASAG ASSIST OTHER AGENCY ASSAULT-END ASSAULT FOR DESTAULA ASSAULT - IN PI ASSAULT-END ASSAULT OR SEXUAL ASSAULT - IN PI ASAGLARM-END BACKPAIN-END BACKPAIN-END BEAKING AND ENTERING TO A MOT( BE MY BEAKING AND ENTERING TO A MOT( BE MY BURGLAP BURGLAP BURGLAP BURGLARY BURGLAP BURGLARY BURGLAP BURGLARY BURGLARY BURGLARY BURGLARY BURGLARY CARBON-EMD CARBON MONOXIDE I PHALALTION / H. CARBON-EMD CHEST PAIN CHE	ABNV	ABANDONED VEHICLE	1
AIRPLANE CR AIRPLANE CRASH ALARM ALARM RESIDENCE OR BUSINESS 273 ALARMFALSE ALARMFALSE ALARMED SUBPECTION (ENVENOMATIC 3 ALERGEMID ALLERGIC REACTION / ENVENOMATIC 3 ANIMALEMID ANIMAL BITE / ATTACK 3 ANIMAL ANIMAL BITE / ATTACK 2 ANIMA ANIMAL BITE / ATTACK 2 ANIMA ANIMAL BITE / ATTACK 3 ARMED SUSP ARMED SUSPECT (MAN WITH A GUN) 10 ASAG ASSIST TOTHER AGENCY 28 ASMO ASSIST MOTORIST 70 ASSAULT-EMID ASSAULT OR SEXUAL ASSAULT IN PI 3 ASSAULT-EMID ASSAULT OR SEXUAL ASSAULT IN PI 3 BACKPANI-EMID BACK PAIN NON-TRAUMATIC) 7 BE MY BREAKING AND ENTERING TO A MOT (13 BOND BONDING 14 BONDSET BOND SET 1 BREATH-EMID BACK PAIN NON-TRAUMATIC) 7 BURNS-EMID BREATHING PROBLEMS 92 BURGLARY BURGLARY BURGLARY 46 BURGLARY BURGLARY BURGLARY 46 BURGLARY BURGLARY BURGLARY 46 BURGLARY BURGLARY BURGLARY 46 CARBON-EMID CARBON MONOXIDE / INHALATION / H 2 CAR CARELESS AND RECKLESS DRIVER 32 CARDIAC-EMID CHEST PAIN CHEST AND (ESS NA) BECKLESS BOYLER GOVERN CONTROL OF A BECKLESS OF A BECKLESS STORE CHEST STATE GOVERN CONTROL OF A BECKLESS OF A BECKLESS STORE CHEST STATE GOVERN CONTROL OF A BECKLESS OF A BECKLESS STORE CHEST STATE GOVERN CONTROL OF A BECKLESS OF A BECKLESS STORE CHEST STATE GOVERN CONTROL OF A BECKLESS STORE GOVERN CONTROL OF A BECKLESS STORE CHEST STATE GOVERN CONTROL OF A BECKLESS STORE CHEST STATE GOVERN CONTROL OF A BECKLESS STORE STAT	ACC-PD	ACCIDENT PROPERTY DAMAGE	104
ALARM ALARM RESIDENCE OR BUSINESS 273 ALARMALS ALARM FALSE 103 ALARMAED ALARM FALSE 103 ALARMMED ALARM MEDICAL 12 ALLERGEMD ALLERGIC REACTION / ENVENOMATIC 3 ANIMAL-EMD ANIMAL BITE / ATTACK 2 ANIMA ANIMAL BOTH ATTACK 2 ANIMAL BOTH ANIMAL BOTH ATTACK 3 ANIMAL COMPLAINT/VISCIOUS ANIMAI 67 ARMED SUSP ARMED SUSPECT (MAN WITH A GUN) 10 ASAG ASSIST MOTORIST 70 ASSAULI-FEMD ASSAULT OR SEXUAL ASSAULT 10 PI 3 ASSAULI-FEMD ASSAULT OR SEXUAL ASSAULT 3 BEAV BERATHEMD BACK PAIN (NON-TRAUMATIC) 7 BE MV BREAKING AND ENTERING TO A MOTK 13 BONDING 4 BONDIST BONDING 4 BURGI-FEMD BREATHING PROBLEMS 92 BURGI-FEMD BURGLARY BURGL	ACC-PI	ACCIDENT PERSONAL INJURY	31
ALARMFALSE ALARMED ALARM MEDICAL ALLERGE-EMD ALLERGIC REACTION / ENVENOMATIC ALLERGE-EMD ALLERGIC REACTION / ENVENOMATIC ANIMAL-EMD ANIMAL-EMD ANIMAL-EMD ANIMAL COMPLAINT/VISCIOUS ANIMAI 67 ARMED SUSP ARMED SUSP ARE SUSPECT (MAN WITH A GUN) ASAG ASIST OTHER ACENCY 28 ASMO ASSIST OTHER ACENCY 28 ASMO ASSIST OTHER ACENCY 39 ASSAULT-EMD ASSAULT-EMD BACKPAIN-EMD BACKPAIN-EMD BACKPAIN-EMD BE MV BREAKING AND EXTERNOS TO A MOTC BE MV BREAKING AND ENTERNOS TO A MOTC BE MV BREAKING AND ENTERNOS TO A MOTC BE MV BREAKING AND ENTERNOS TO A MOTC BE MV BREATH-EMD BURGLARY CARBON MONOXIDE / INHALATION / H. 2 CARBON-EMD CARBON-EMD CARBON MONOXIDE / INHALATION / H. 2 CARBON-EMD CHASE CHESTPAI-EMD CHOKING C	AIR PLANE CR	AIRPLANE CRASH	1
ALARMMED ALARM MEDICAL ALLERG-EMD ALLERGIC REACTION I ENVENOMATIC ANIMAL-EMD ANIMAL BITE / ATTACK ANIMAL ANIMAL COMPLAINT/VISCIOUS ANIMAI ARMED SUSP ARMED SUSPECT (MAN WITH A GUN) ASAG ASSIST OTHER AGENCY ASSAULTERMD ASSAULT FINE SEXUAL ASSAULT - IN PI ASSAULT-EMD ASSAULT OR SEXUAL ASSAULT - IN PI BE MY BREAKING AND ENTERING TO A MOTO BE MY BREAKING AND ENTERING TO A MOTO BONDIST BURGJ-P BURGJ-P BURGJARY BURGJARY BURGJARY BURGJARY BURGJARY BURGJARY BURGJARY BURGJARY CARBON-EMD CARBON-EMD CARBON-EMD CHASE CHASE CHASE CHASE CHASE CHORN CHONNISS CHORNISS CHORNISS CHEETS AND RECKLESS DRIVER CHORNISS CHORNISS CHORNISS CHORNISS CHEETS AND RECKLESS DRIVER CHORNISS CHORNISS CHORNISS CHORNISS CHORNISS CHEST PAIN CHORNISS C	ALARM	ALARM RESIDENCE OR BUSINESS	273
ALLERGE-EMD ALLERGIC REACTION / ENVENOMATIC  ANIMAL-EMD ANIMAL BITE / ATTACK  ANIMAL-EMD ANIMAL BITE / ATTACK  ANIMAL ANIMAL COMPLAINT/VISCIOUS ANIMAI  ARMED SUSP ARMED SUSPECT (MAN WITH A GUN)  ASAG ASSIST OTHER ACENCY  28  ASMO ASSIST OTHER ACENCY  29  ASMO ASSIST OTHER ACENCY  29  ASAULI-EMD ASAULT OR SEXUAL ASSAULT IN PI  30  ASSAULI-EMD ASAULT OR SEXUAL ASSAULT  31  BACKPAIN-EMD BACK PAIN (NON-TRAUMATIC)  32  BE MV BREAKING AND ENTERING TO A MOTY  33  BONDSET BOND SET 1  BREATH-EMD BREATHING PROBLEMS  BUNGLARY  BURGLARY  BURG	ALARMFALSE	ALARM FALSE	103
ANIMAL.EMD ANIMAL BITE / ATTACK 2 ANIM ANIMAL COMPLAINT/VISCIOUS ANIMAI 67 ARMED SUSP ARMED SUSPECT (MAN WITH A GUN) 10 ASAG ASSIST OTHER AGENCY 28 ASMO ASSIST MOTORIST 70 ASSAULIP-EMD ASSAULT OR SEXUAL ASSAULT - IN PF 3 ASSAULIP-EMD ASSAULT OR SEXUAL ASSAULT 34 BACKPAIN-EMD BACK PAIN (NON-TRAUMATIC) 7 BE MY BREAKING AND ENTERING TO A MOTO 13 BOND BONDING 4 BONDSET 1 1 BREATH-EMD BREATHING PROBLEMS 92 BURG-LP BURGULARY/BBE IN PROGRESS 4 BURG-LP BURGULARY/BBE IN PROGRESS 4 BURG-LAPY BURGULARY/BBE IN PROGRESS 4 BURG-LAPY BURGULARY/BBE IN PROGRESS 4 BURG-EBS AND RECKLESS DRIVER 32 CARDIAC-EMD CARBON MONOXIDE / INHALATION / H. 2 CAR CARELESS AND RECKLESS DRIVER 32 CARDIAC-EMD CARDIAC/RESPIRATORY ARREST OR I 15 CHASE CHASE CHASE CHASE CHASE COMPILE COMPULS AND CHASE 11 COMPULS-EMD DIABETIC EMD DIABETIC EMPORE ME 33 DICTORNED DIABETIC EMD DIABETIC PROBLEMS 33 DICTORNED DIABETIC EMD DIABETIC PROBLEMS 33 DICTORNED DIABETIC PROBLEM 33 DIABETIC EMD DIABETIC PROBLEM 33 DIABETIC EMD DIABETIC PROBLEM 33 DIABETIC PROBLEM 33 DOM-PROB DOMESTIC PROBLEM 33 DOM-PROB DOMESTIC PROBLEM 33 DOMES	ALARMMED	ALARM MEDICAL	12
ANIM ANIMAL COMPLAINTIVISCIOUS ANIMAI ARMED SUSP ARMED SUSPECT IMAN WITH A GUN) 10 ASAG ASSIST OTHER AGENCY 28 ASMO ASSIST MOTORIST 70 ASSAULP-EMD ASSAULT OR SEXUAL ASSAULT - IN PF 3 ASSAULP-EMD ASSAULT OR SEXUAL ASSAULT 34 BACKPAIN-EMD BACK PAIN (NON-TRAUMATIC) 7 BE MY BREAKING AND ENTERING TO A MOT( 13 BON BONDING 4 BONDSET BOND SET 1 BREATH-EMD BREATHING PROBLEMS 92 BURG-IP BURGULARY/BAE IN PROGRESS 4 BURG-LARY BURGLARY BURNS-EMD BURS (SCALDS) OR EXPLOSIONS (EP 1 CARBON-EMD CARBON-MOXIDE / INHALATION / IH 2 CAR CARCARD AGNON/SIDE / INHALATION / IH 2 CAR CARCARD AGNON/SIDE / INHALATION / IH 2 CARCARD CARCARD AGNON/SIDE / INHALATION / IH 2 CHASE CHASE CHESTPAI-EMD CHEST PAIN 62 CHOKING-EMD CHOKING 4 CIVIDIS CIVIL DISPUTE 68 COMTHR COMMUNICATING THREATS 8 CONVULS-EMD DIABETIC FROBLEMS 15 DIRTRE DIRECTING TRAFFIC/TRAFFIC CONTR 3 DIABETIC-EMD DIABETIC PROBLEMS 15 DIRTRE DIRECTING TRAFFIC/TRAFFIC CONTR 3 DIABETIC-EMD DIABETIC PROBLEMS 15 DIRTRE DIRECTING TRAFFIC/TRAFFIC CONTR 3 DIABETIC-EMD DIABETIC PROBLEMS 15 DIRTRE DIRECTING TRAFFIC/TRAFFIC CONTR 3 DIOM-PROB DOMESTIC DISPUTE IN PROGRESS 15 DOM-PROB DOMESTIC PROBLEM 83 DRUGALC DRUG OR ALCOHOL COMPLAINT 21 DRUG DOMESTIC DISPUTE IN PROGRESS 15 DOM-PROB DOMESTIC PROBLEM 83 DRUGALC DRUG OR ALCOHOL COMPLAINT 21 DRUG DAMESTIC DISPUTE IN PROGRESS 15 DOM-PROB DOMESTIC PROBLEM 83 DRUGALC DRUG OR ALCOHOL COMPLAINT 21 DRUMKORIV DRUKE 66 DVO DOMESTIC VOLLENCE ORDER 3 EMERG TRANS EMERGENCY TRANSPORT 2 ESCO ESCORT 183 EMERG TRANS EMERGENCY TRANSPORT 2 ESCO ESCORT 11 FIGHT FIGHT 11	ALLERG-EMD	ALLERGIC REACTION / ENVENOMATIC	3
ARMED SUSPE ARMED SUSPECT (MAN WITH A GUN)  ASAG ASAG ASSIST OTHER AGENCY 28 ASMULP-EM ASSAULT-EMD ASSAULT OR SEXUAL ASSAULT 1 34 BACKPAIN-EMD BACKPAIN-EMD BACKPAIN (NON-TRAUMATIC) 7 BE MW BREAKING AND ENTERING TO A MOT( 13 BON) BONDING 4 BONDSET 50ND SET 1 1 BREATH-EMD BREATH-EMD BREATHING PROBLEMS 92 BURG-IP BURGULARY/BBE IN PROGRESS 4 BURG-IARY BURG-SEMD BURNI (SCALDS) OR EXPLOSIONS (EF 1 1 CARBON-EMD CARBON MONOXIDE / INHALATION / H. 2 2 CARDIAC-EMD CARBON MONOXIDE / INHALATION / H. 2 2 CARDIAC-EMD CARBON MONOXIDE / INHALATION / H. 2 2 CARDIAC-EMD CHOST AS TABLE STAIN (BC) CHOKING-EMD CHOKING-EMS 13 CHESTPAI-EMD CHOKING- CHOKING-EMD CHOKING- CHOKING-EMD CHOKING- CHOKING-EMD CHOKING- CHOKING-EMD CHOKING- CHOKING-EMD CHOKING- CHOKING-EMD CHOKING- CHOKING- CHOKING- CONVULS-EMD DIABETIC PROBLEMS 16 DIRTER DIRECTION THEATS 8 DIABETIC-EMD DIABETIC PROBLEMS 16 DIRTER DIRECTION THEATS 8 DIABETIC-EMD DIABETIC PROBLEMS 16 DIRTER DIRECTION TRAFFIC/CITAFFIC CONTRI 3 DISO DIGNEDELLY PERSON 78 DOME-PROB DOME-STIC PROBLEM 83 DRUGALC DRUG OR ALCOHOL COMPLAINT 21 DRUNKORIV DOME-STIC PROBLEM 83 DRUGALC DRUG OR ALCOHOL COMPLAINT 21 DRUNKORIV DOME-STIC PROBLEM 3 DRUNKORIV DRUNK ORIVER 6 DRUNKORIV DRUNK ORIVER 6 DRUNKORIV PROBLEM 183 DRUNKORIV DRUNK ORIVER 6 DRUNKORIV PROBLEM 183 DRUNKORIVER 6 EMERG TRANS EMERGENCY TRANSPORT 2 ESCO ESCORT 183 EMERG ENCY TRANSPORT 2 ESCO ESCORT 183 EMERGENCY TRANSPORT 2 ENCOTION 242 EMERGENCY TRANSPORT 3 ENCOTION 242 EMERGENCY 242 EMERGENCY 242 EMERGENCY 242 EMERGENCY 2	ANIMAL-EMD	ANIMAL BITE / ATTACK	2
ASAG ASSIST OTHER AGENCY ASMO ASSIST MOTORIST ASSAULIP-EMD ASSAULT OR SEXUAL ASSAULT IN PI ASSAULIP-EMD ASSAULT OR SEXUAL ASSAULT BACKPAIN-EMD BACK PAIN (NON-TRAUMATIC) TO BE MY BREAKING AND ENTERING TO A MOTO BE MY BREAKING AND ENTERING TO A MOTO BONDSET BOND SET 1 BREATH-EMD BREATHING PROBLEMS 92 BURGJAPY BURGLARY BURGLARY 46 BURGLARY BURGLARY BURGLARY 46 BURNS-EMD BURNS (SCALDS) OR EXPLOSIONS (EI 1 CARBON-EMD CARBON MONOXIDE / INHALATION / H. 2 CAR CARELESS AND RECKLESS DRIVER 32 CARDIAC-EMD CARBON MONOXIDE / INHALATION / H. 2 CARS CARDIAC-EMD CHOST / ARBOND ASSAULT 18 CHOKING-EMD CHOKING 4 CIVOIS CIVIL DISPUTE 68 CONVULS-EMD CHOKING 17 DIABETIC-EMD DIABETIC PROBLEMS 15 DIRTRF DIRECTION SET 17 DIABETIC-EMD DIABETIC PROBLEMS 15 DIRTRF DIRECTION TRAFFIC/TRAFFIC CONTRI 3 DISO DOMEIPW DOMESTIC PROBLEM 83 DRUGALC DRUG OR ALCOHOL COMPLAINT 21 DRUNKDRIV DRUNK DRIVER 6 ENCOMPLICE TRANS ENCOMPLICE TR	ANIM	ANIMAL COMPLAINT/VISCIOUS ANIMAI	67
ASMO ASSIST MOTORIST 70  ASSAULT-EMD ASSAULT OR SEXUAL ASSAULT 1N P1 3  ASSAULT-EMD ASSAULT OR SEXUAL ASSAULT 34  BACKPAIN-EMD BACK PAIN (NON-TRAUMATIC) 7  BE MW BREAKING AND ENTERING TO A MOTO 13  BOND BONDING 4  BONDSET 50ND SET 1  BREATH-EMD BREATHING PROBLEMS 92  BURG-IP BURGULARY/BAE IN PROGRESS 4  BURGLARY BURGLARY BURGLARY 46  BURNS-EMD BURNS (SCALDS) OR EXPLOSIONS (E) 1  CARBON-EMD CARBON MONOXIDE / INHALATION / H. 2  CAR CARELESS AND RECKLESS DRIVER 32  CARDIAC-EMD CARDIAC/RESPIRATORY ARREST OR I 16  CHASE CHASE 33  CHESTPAI-EMD CHOKING 4  CIVOIS CIVIL DISPUTE 68  COMTHR COMMUNICATING THREATS 8  CONVULS-EMD CONVULSIONS / SEIZURES 17  DIABETIC-EMD DIABETIC-EMD DIABETIC-EMD DIABETIC-EMD DIABETIC-EMD DIABETIC-EMD DIABETIC-EMD DOMESTICE DISPUTE 33  DIABETIC-EMD DOMESTICE DISPUTE 10  DIABETIC-EMD DOMESTICE DISPUTE 10  DOM-PROB DOMESTICE DISPUTE 10  DOM-PROB DOMESTICE DISPUTE 11  PROMISOR 33  DRUGALC DRIVE ON THE ANSPORT 22  EMERG TRANS EMERGENCY TRANSPORT 22  EMERG TRANS EMERGENCY TRANSPORT 22  EMERG TRANS EMERGENCY TRANSPORT 22  EMERGENCY TRANSPORT 23  EMERGENCY TRANSPORT 23  EMERGENCY TRANSPORT 22  EMERGENCY TRANSPORT 23  EMERGENCY TR	ARMED SUSP	ARMED SUSPECT (MAN WITH A GUN)	10
ASSAULT-EMD ASSAULT OR SEXUAL ASSAULT - IN PI ASSAULT DE SEXUAL ASSAULT - IN PI ASSAULT DE SEXUAL ASSAULT   34 BACKPAIN-EMD BACK PAIN (NON-TRAUMATIC)   7 BE MV BREAKING AND ENTERING TO A MOTC   13 BON BONDING   4 BONDSET BOND SET   1 BREATH-EMD BREATHING PROBLEMS   92 BURGLARY BURGLARY/BAE IN PROGRESS   4 BURGLARY BURGLARY/BAE IN PROGRESS   4 BURGLARY BURGLARY/BAE IN PROGRESS   4 BURGLARY BURNS (SCALDS) OR EXPLOSIONS (EP   1 CARBON-EMD CARBON MONOXIDE / INHALATION / H. 2 CAR CARDIAC-EMD CARBON MONOXIDE / INHALATION / H. 2 CARDIAC-EMD CHEST PAIN   62 CHOKING-EMD CHOKING   4 CHOKING-EMD CHOKING   4 CHOKING-EMD CHOKING   4 CIVIDIS CIVIL DISPUTE   68 COMTHIR COMMUNICATING THREATS   8 CONVULS-EMD DIABETIC-EMD DIABETIC-EMD DIABETIC-EMD DIABETIC-EMD DIABETIC-EMD DIABETIC-PROBLEMS   15 DISTRIP DIRECTING TRAFFIC/TRAFFIC CONTRI   3 DISTRIP DIRECTING TRAFFIC/TRAFFIC CONTRI   3 DISO DOMEIP/W DOMESTICE DISPUTE : IN PROGRESS   1 DOM-PROB DOMESTIC PROBLEM   83 DRUGALC DRUG OF TRANSCONTRI   21 DRUNKDRIV DRUNK DRIVER   6 EMERGENCY TRANSPORT   2 EMERGENCY TRANSPORT   3 EMERGENCY TRANSPORT   2 EMERGENCY TRANSPORT   3 EMERGENCY TRANSPOR	ASAG	ASSIST OTHER AGENCY	28
ASSAULT-EMD BACKPAIN-EMD BACK PAIN (NON-TRAUMATIC) BE MV BREARING AND ENTERING TO A MOTC BE MV BOND BERAKING AND ENTERING TO A MOTC BON BOND BONDING BONDSET BOND SET BORDSET BORDSET BORDSET BREATH-EMD BREATHING PROBLEMS BURG-IP BURGLARY	ASMO	ASSIST MOTORIST	70
BACKPAIN-EMD         BACK PAIN (NON-TRAUMATIC)         7           BE MV         BREAKING AND ENTERING TO A MOTC         13           BON         BONDING         4           BONDSET         BOND SET         1           BREATH-EMD         BREATHING PROBLEMS         92           BURG-IP         BURGLARY/BAE IN PROGRESS         4           BURNS-EMD         BURNS-EMD         46           BURNS-EMD         BURNS (SCALDS) OR EXPLOSIONS (EI)         1           CARBON-EMD         CARBON MONOXIDE / INHALATION / H.         2           CAR         CARBON-EMD         CARBON MONOXIDE / INHALATION / H.         2           CAR         CARBON-EMD         CARBON MONOXIDE / INHALATION / H.         2           CAR         CARBON MONOXIDE / INHALATION / H.         2           CARDIAC-EMD         CARBON MONOXIDE / INHALATION / H.         2           CHOKING-EMD         CHOKING MONOXIDE / INHALATION / H.         2 <td< td=""><td>ASSAULIP-EMD</td><td>ASSAULT OR SEXUAL ASSAULT - IN PI</td><td>3</td></td<>	ASSAULIP-EMD	ASSAULT OR SEXUAL ASSAULT - IN PI	3
BE MV         BREAKING AND ENTERING TO A MOT(         13           BON         BONDING         4           BONDSET         1           BREATH-EMD         BREATHING PROBLEMS         92           BURG-IP         BURGLARYBAE IN PROGRESS         4           BURGLARY         46           BURNS-EMD         BURNS (SCALDS) OR EXPLOSIONS (EP         1           CAREDN-EMD         CARBON MONOXIDE / INHALATION / H.         2           CARBON-EMD         CARBON MONOXIDE / INHALATION / H.         2           CARDIAC-EMD         CARBLESS AND RECKLESS DRIVER         32           CARDIAC-EMD         CARDIAC/RESPIRATORY ARREST OR I         15           CHASE         CHASE         3           CHESTPAI-EMD         CHESTPAIN         62           CHOKING-EMD         CHOKING         4           CIVDIS         CIVIL DISPUTE         68           COMTHR         COMMUNICATING THREATS         8           CONVULS-EMD         CONVULSIONS / SEIZURES         17           DIABETIC-EMD         DIABETIC PROBLEMS         15           DIRTRF         DIRECTING TRAFFIC/TRAFFIC CONTR         3           DISO         DISORDERLY PERSON         78           DOMEPW         DOM	ASSAULT-EMD	ASSAULT OR SEXUAL ASSAULT	34
BON         BONDING         4           BONDSET         BOND SET         1           BREATH-EMD         BREATHING PROBLEMS         92           BURG-IP         BURGULARY/B&E IN PROGRESS         4           BURRS-EMD         BURRIS (SCALDS) OR EXPLOSIONS (E)         1           CARBON-EMD         CARBON MONOXIDE / INHALATION / H.         2           CAR CARBON-EMD         CARRISA SAND RECKLESS DRIVER         32           CARDIAC/EMD         CARCIBAC/RESPIRATORY ARREST OR I         15           CHASE         CHASE         3           CHESTPAI-EMD         CHEST PAIN         62           CHOKING-EMD         CHOKING         4           CIVDIS         CIVIL DISPUTE         68           CONVULS-EMD         CONVULSIONS / SEIZURES         17           DIABETIC-EMD         DIABETIC-PROBLEMS         15           DIRECTING TRAFFIC/TRAFFIC CONTRI         3           DISO         DISORDERLY PERSON         78           DOMEIP/W         DOMESTIC DISPUTE - IN PROGRESS.         1           DOMESTIC PROBLEM         83           DRUGALC         DRUG OR ALCOHOL COMPLAINT         21           DRUNKORIVER         6           DOWN DOMESTIC VIOLENCE ORDER         3 <td>BACKPAIN-EMD</td> <td>BACK PAIN (NON-TRAUMATIC)</td> <td>7</td>	BACKPAIN-EMD	BACK PAIN (NON-TRAUMATIC)	7
BONDSET         BOND SET         1           BREATH-EMD         BREATHING PROBLEMS         92           BURG-IP         BURGLARY/BAE IN PROGRESS         4           BURNS-EMD         BURNS (SCALDS) OR EXPLOSIONS (EI)         1           CARBON-EMD         CARBON MONOXIDE / INHALATION / H.         2           CAR         CARBOLACEMD         CARDIAC/RESPIRATORY ARREST OR I         15           CHASE         CHASE         3           CHESTPAI-EMD         CHEST PAIN         62           CHOKING-EMD         CHOKING         4           CIVIDIS         CIVIL DISPUTE         68           COMTHR         COMMUNICATING THREATS         8           CONVULS-EMD         CONVULSIONS / SEIZURES         17           DIABETIC-EMD         DIABETIC-FROBLEMS         15           DIRTRF         DIRECTING TRAFFIC/TRAFFIC CONTRI         3           DISO         DISORDERLY PERSON         78           DOMEIPAW         DOMESTIC DISPUTE - IN PROGRESS         1           DOM-PROB         DOMESTIC PROBLEM         83           DRUNKDRIV         DRUNK DRIVE RUSH ORDIVER         6           DVO         DOMESTIC VIOLENCE ORDER         3           EMERG TRANS         EMERGENCY TRANSPORT	BE MV	BREAKING AND ENTERING TO A MOTO	13
BREATH-EMD         BREATHING PROBLEMS         92           BURG-IP         BURGULARY/BAE IN PROGRESS         4           BURGLARY         46           BURNS-EMD         BURNS (SCALDS) OR EXPLOSIONS (E)         1           CARBON-EMD         CARBON MONOXIDE / INHALATION / H.         2           CARDIAC-EMD         CARDIAC/RESPIRATORY ARREST OR I         15           CHASE         CHASE         32           CHASE         CHASE         3           CHOKING-EMD         CHOKING         4           CIVDIS         CIVIL DISPUTE         68           COMTHR         COMMUNICATING THREATS         8           CONVULS-EMD         CONVULSIONS / SEIZURES         17           DIABETIC-EMD         DIABETIC PROBLEMS         15           DIRTRF         DIRECTING TRAFFIC/TRAFFIC CONTRI         3           DISON DISONDERLY PERSON         78           DOMEIPW         DOMESTICE DISPUTE - IN PROGRESS.         1           DOM-PROB         DOMESTIC PROBLEM         83           DRUGALC         DRUG RALCOHOL COMPLAINT         21           DRUNKORIV         DRUNK DRIVER         6           DVO         DOMESTIC VIOLENCE ORDER         3           EMERGENCY TRANSPORT	BON	BONDING	4
BURG-IP         BURGULARY/B&E IN PROGRESS         4           BURGLARY         46           BURNS-EMD         BURNS (SCALDS) OR EXPLOSIONS (EI)         1           CARBON-EMD         CARBON MONOXIDE / INHALATION / H.         2           CAR CARELESS AND RECKLESS DRIVER         32           CARDIAC-EMD         CARDIAC/RESPIRATORY ARREST OR I         15           CHASE         CHASE         3           CHESTPAI-EMD         CHEST PAIN         62           CHOKING-EMD         CHOKING         4           CIVIDIS         CIVIL DISPUTE         68           COMTHR         COMMUNICATING THREATS         8           CONTULS-EMD         CONVULSIONS / SEIZURES         17           DIABETIC-EMD         DIABETIC PROBLEMS         15           DIRTER         DIRECTING TRAFFIC/TRAFFIC CONTRI         3           DISON         DISORDERLY PERSON         78           DOMEIP/W         DOMESTICE DISPUTE - IN PROGRESS.         1           DOM-PROB         DOMESTIC PROBLEM         83           DRUGALC         DRUG RALCOHOL COMPLAINT         21           DRUNKDRIV         DRUNK DRIVER         6           DVO         DOMESTIC YIOLENCE ORDER         3           EMERG TRAN	BONDSET	BOND SET	1
BURGLARY         BURNS-EMD         BURNS (SCALDS) OR EXPLOSIONS (EF)         1           CARBON-EMD         CARBON MONOXIDE / INHALATION / H.         2           CAR         CARELESS AND RECKLESS DRIVER         32           CARDIAC-EMD         CARDIAC/RESPIRATORY ARREST OR I         15           CHASE         CHASE         3           CHESTPAI-EMD         CHEST PAIN         62           CHOKING-EMD         CHOKING         4           CIVIDIS         CIVIL DISPUTE         68           COMTHR         COMMUNICATING THREATS         8           CONVULS-EMD         CONVULSIONS / SEIZURES         17           DIABETIC-EMD         DIABETIC PROBLEMS         15           DIRTRF         DIRECTING TRAFFIC/TRAFFIC CONTRI         3           DISO         DISORDERLY PERSON         78           DOMEIPW         DOMESTIC PROBLEM         83           DOMEIPW         DOMESTIC PROBLEM         83           DRUGALC         DRUG OR ALCOHOL COMPLAINT         21           DRUNKDRIV         DRUG OR ALCOHOL COMPLAINT         21           DRUNKDRIV         DRUG OR ALCOHOL COMPLAINT         22           ESCO         ESCORT         183           EMERG TRANS         EMERGENCY TRANSP	BREATH-EMD	BREATHING PROBLEMS	92
BURNS-EMD         BURNS (SCALDS) OR EXPLOSIONS (E)         1           CARBON-EMD         CARBON MONOXIDE / INHALATION / H.         2           CAR         CARCHALESS AND RECKLESS DRIVER         32           CARDIAC-EMD         CARDIAC/RESPIRATORY ARREST OR I         15           CHASE         CHASE         3           CHESTPAI-EMD         CHEST PAIN         62           CHOKING-EMD         CHOKING         4           CIVDIS         CIVIL DISPUTE         68           COMTHR         COMMUNICATING THREATS         8           CONTULS-EMD         CONVULSIONS / SEIZURES         17           DIABETIC-EMD         DIABETIC PROBLEMS         15           DIRTRF         DIRECTING TRAFFIC/TRAFFIC CONTRI         3           DISO         DISORDERLY PERSON         78           DOMEIPW         DOMESTIC PROBLEM         83           DOM-PROB         DOMESTIC PROBLEM         83           DRUGALC         DRUG OR ALCOHOL COMPLAINT         21           DRUNKDRIV         DRUNK DRIVER         6           DVO         DOMESTIC VIOLENCE ORDER         3           EMERG TRANS         EMERGENCY TRANSPORT         2           ESCO         ESCORT         183	BURG-IP	BURGULARY/B&E IN PROGRESS	4
CARBON-EMD         CARBON MONOXIDE / INHALATION / H.         2           CAR         CARELESS AND RECKLESS DRIVER         32           CARDIAC-EMD         CARDIAC/RESPIRATORY ARREST OR I         15           CHASE         CHASE         3           CHESTPAI-EMD         CHEST PAIN         62           CHOKING-EMD         CHOKING         4           CIVDIS         CIVIL DISPUTE         68           COMTHR         COMMUNICATING THREATS         8           CONYULS-EMD         CONVULSIONS / SEIZURES         17           DIABETIC-EMD         DIABETIC PROBLEMS         15           DIRTRF         DIRECTING TRAFFIC/TRAFFIC CONTRI         3           DISO         DISORDERLY PERSON         78           DOMEPIW         DOMESTICE DISPUTE - IN PROGRESS,         1           DOM-PROB         DOMESTICE DISPUTE - IN PROGRESS,         1           DOM-PROB         DOMESTIC PROBLEM         83           DRUGALC         DRUG OR ALCOHOL COMPLAINT         21           DRUNKDRIV         DRUNK DRIVER         6           DVO         DOMESTIC VIOLENCE ORDER         3           EMERG TRANS         EMERGENCY TRANSPORT         2           ESCO         ESCORT         183 <td>BURGLARY</td> <td>BURGLARY</td> <td>46</td>	BURGLARY	BURGLARY	46
CAR         CARELESS AND RECKLESS DRIVER         32           CARDIAC-EMD         CARDIAC/RESPIRATORY ARREST OR I         15           CHASE         CHASE         3           CHESTPAI-EMD         CHEST PAIN         62           CHOKING-EMD         CHOKING         4           CIVIDIS         CIVIL DISPUTE         68           COMTHR         COMMUNICATING THREATS         8           CONVULS-EMD         CONVULSIONS / SEIZURES         17           DIABETIC-EMD         DIABETIC PROBLEMS         15           DIRTRF         DIRECTING TRAFFIC/TRAFFIC CONTRI         3           DISO         DISORDERLY PERSON         78           DOMEIP/W         DOMESTIC PROBLEM         83           DOM-PROB         DOMESTIC PROBLEM         83           DRUGALC         DRUG OR ALCOHOL COMPLAINT         21           DRUNKDRIV         DRUNK DRIVER         6           DVO         DOMESTIC VIOLENCE ORDER         3           EMERG TRANS         EMERGENCY TRANSPORT         2           ESCO         ESCORT         183           EVICTION         EVICTION CARRIED OUT         23           FALLS-EMD         FALLS (SUBJECT FALLEN)         72           FIGHT	BURNS-EMD	BURNS (SCALDS) OR EXPLOSIONS (EI	1
CARDIAC-EMD         CARDIAC/RESPIRATORY ARREST OR I         15           CHASE         CHASE         3           CHESTPAI-EMD         CHEST PAIN         62           CHOKING-EMD         CHOKING         4           CIVDIS         CIVIL DISPUTE         68           COMTHR         COMMUNICATING THREATS         8           COMVULS-EMD         CONVULSIONS / SEIZURES         17           DIABETIC-EMD         DIABETIC PROBLEMS         15           DIRTRF         DIRECTING TRAFFIC/TRAFFIC CONTRI         3           DISON         DISORDERLY PERSON         78           DOMEIPW         DOMESTIC DISPUTE - IN PROGRESS,         1           DOM-PROB         DOMESTIC PROBLEM         83           DRUGALC         DRUG OR ALCOHOL COMPLAINT         21           DRUNKDRIV         DRUKN DRIVER         6           DVO         DOMESTIC VIOLENCE ORDER         3           EMERG TRANS         EMERGENCY TRANSPORT         2           ESCO         ESCORT         183           EVICTION         EVICTION CARRIED OUT         23           FALLS-EMD         FALLS (SUBJECT FALLEN)         72           FIGHT         FIGHT         11           FIGHT-IP/W	CARBON-EMD	CARBON MONOXIDE / INHALATION / H,	2
CHASE         CHASE         3           CHESTPAI-EMD         CHEST PAIN         62           CHOKING-BMD         CHOKING         4           CIVIDIS         CIVIL DISPUTE         68           COMTHR         COMMUNICATING THREATS         8           CONVULS-EMD         CONVULSIONS / SEIZURES         17           DIABETIC-EMD         DIABETIC PROBLEMS         15           DIRTRF         DIRECTING TRAFFIC/TRAFFIC CONTRI         3           DISO         DISORDERLY PERSON         78           DOMEIPW         DOMESTICE DISPUTE - IN PROGRESS.         1           DOM-PROB         DOMESTIC PROBLEM         83           DRUGALC         DRUG OR ALCOHOL COMPLAINT         21           DRUNKDRIV         DRUNK DRIVER         6           DVO         DOMESTIC VIOLENCE ORDER         3           EMERG TRANS         EMERGENCY TRANSPORT         2           ESCO         ESCORT         183           EVICTION         EVICTION CARRIED OUT         23           FALLS-EMD         FALLS (SUBJECT FALLEN)         72           FIGHT         FIGHT         11           FIGHT-IP/W         FIGHT IN PROGRESS/W-WEAPONS         5           FIRE BRU <td< td=""><td>CAR</td><td>CARELESS AND RECKLESS DRIVER</td><td>32</td></td<>	CAR	CARELESS AND RECKLESS DRIVER	32
CHESTPAI-EMD         CHEST PAIN         62           CHOKING-EMD         CHOKING         4           CIVIDIS         CIVIL DISPUTE         68           COMTHR         COMMUNICATING THREATS         8           CONVULS-EMD         CONVULSIONS / SEIZURES         17           DIABETIC-EMD         DIABETIC PROBLEMS         15           DIRTRF         DIRECTING TRAFFIC/TRAFFIC CONTRI         3           DISO         DISORDERLY PERSON         78           DOMEIPW         DOMESTICE DISPUTE - IN PROGRESS         1           DOMEPROB         DOMESTIC PROBLEM         83           DRUGALC         DRUG OR ALCOHOL COMPLAINT         21           DRUNKDRIV         DRUNK DRIVER         6           DVO         DOMESTIC VIOLENCE ORDER         3           EMERG TRANS         EMERGENCY TRANSPORT         2           ESCO         ESCORT         183           EVICTION         EVICTION CARRIED OUT         23           FALLS-EMD         FALLS (SUBJECT FALLEN)         72           FIGHT         FIGHT         11           FIGHT-IP/W         FIGHT IN PROGRESS/W-WEAPONS         5           FIRE AL         FIRE ALARM         23           FIRE BRU	CARDIAC-EMD	CARDIAC/RESPIRATORY ARREST OR I	15
CHOKING-EMD         CHOKING         4           CIVDIS         CIVIL DISPUTE         68           COMTHR         COMMUNICATING THREATS         8           CONVULS-EMD         CONVULSIONS / SEIZURES         17           DIABETIC-EMD         DIABETIC PROBLEMS         15           DIRTRF         DIRECTING TRAFFIC/TRAFFIC CONTRI         3           DISO         DISORDERLY PERSON         78           DOMEIP/W         DOMESTICE DISPUTE - IN PROGRESS,         1           DOM-PROB         DOMESTIC PROBLEM         83           DRUGALC         DRUG OR ALCOHOL COMPLAINT         21           DRUNKDRIV         DRUNK DRIVER         6           DVO         DOMESTIC VIOLENCE ORDER         3           EMERG TRANS         EMERGENCY TRANSPORT         2           ESCO         ESCORT         183           EVICTION         EVICTION CARRIED OUT         23           FALLS-EMD         FALLS (SUBJECT FALLEN)         72           FIGHT         FIGHT         11           FIGHT-IP/W         FIGHT IN PROGRESS/W-WEAPONS         5           FIRE AL         FIRE ALARM         23           FIRE BRU         BRUSH/GRASS FIRE         6           FIRE CHIM	CHASE	CHASE	3
CIVDIS         CIVIL DISPUTE         68           COMTHR         COMMUNICATING THREATS         8           CONVULS-EMD         CONVULSIONS / SEIZURES         17           DIABETIC-EMD         DIABETIC PROBLEMS         15           DIRTRF         DIRECTING TRAFFIC/TRAFFIC CONTRI         3           DISO         DISORDERLY PERSON         78           DOMEIP/W         DOMESTICE DISPUTE - IN PROGRESS.         1           DOM-PROB         DOMESTIC PROBLEM         83           DRUGALC         DRUG OR ALCOHOL COMPLAINT         21           DRUNKDRIV         DRUNK DRIVER         6           DVO         DOMESTIC VIOLENCE ORDER         3           EMERG TRANS         EMERGENCY TRANSPORT         2           ESCO         ESCORT         183           EVICTION         EVICTION CARRIED OUT         23           FALLS-EMD         FALLS (SUBJECT FALLEN)         72           FIGHT         FIGHT         11           FIGHT-IP/W         FIGHT IN PROGRESS/W-WEAPONS         5           FIRE AL         FIRE ALARM         23           FIRE BRU         BRUSH/GRASS FIRE         6           FIRE CHIM         CHIMNEY FIRE         3	CHESTPAI-EMD	CHEST PAIN	62
COMTHR COMMUNICATING THREATS 8 CONVULS-EMD CONVULSIONS / SEIZURES 17 DIABETIC-EMD DIABETIC PROBLEMS 15 DIRTRF DIRECTING TRAFFIC/TRAFFIC CONTRI 3 DISO DISORDERLY PERSON 78 DOMEIP/W DOMESTIC PROBLEM 83 DRUGALC DRUG OR ALCOHOL COMPLAINT 21 DRUNKDRIV DRUNK DRIVER 6 DVO DOMESTIC VIOLENCE ORDER 3 EMERG TRANS EMERGENCY TRANSPORT 2 ESCO ESCORT 183 EVICTION EVICTION CARRIED OUT 23 FALLS-EMD FALLS (SUBJECT FALLEN) 72 FIGHT FIGHT 111 FIGHT-IP/W FIGHT IN PROGRESS/W-WEAPONS 5 FIRE AL FIRE ALARM 23 FIRE BRU BRUSH/GRASS FIRE 6 FIRE CHIM CHIMNEY FIRE 3	CHOKING-EMD	CHOKING	4
CONVULS-EMD         CONVULSIONS / SEIZURES         17           DIABETIC-EMD         DIABETIC PROBLEMS         15           DIRTRF         DIRECTING TRAFFIC/TRAFFIC CONTRI         3           DISO         DISORDERLY PERSON         78           DOMEIP/W         DOMESTIC DISPUTE - IN PROGRESS,         1           DOM-PROB         DOMESTIC PROBLEM         83           DRUGALC         DRUG OR ALCOHOL COMPLAINT         21           DRUNKDRIV         DRUNK DRIVER         6           DVO         DOMESTIC VIOLENCE ORDER         3           EMERG TRANS         EMERGENCY TRANSPORT         2           ESCO         ESCORT         183           EVICTION         EVICTION CARRIED OUT         23           FALLS-EMD         FALLS (SUBJECT FALLEN)         72           FIGHT         FIGHT         11           FIGHT-IP/W         FIGHT IN PROGRESS/W-WEAPONS         5           FIRE AL         FIRE ALARM         23           FIRE BRU         BRUSH/GRASS FIRE         6           FIRE CHIM         CHIMNEY FIRE         3		CIVIL DISPUTE	68
DIABETIC-EMD         DIABETIC PROBLEMS         15           DIRTRF         DIRECTING TRAFFIC/TRAFFIC CONTRI         3           DISO         DISORDERLY PERSON         78           DOMEIP/W         DOMESTICE DISPUTE - IN PROGRESS,         1           DOM-PROB         DOMESTIC PROBLEM         83           DRUGALC         DRUG OR ALCOHOL COMPLAINT         21           DRUNKDRIV         DRUNK DRIVER         6           DVO         DOMESTIC VIOLENCE ORDER         3           EMERG TRANS         EMERGENCY TRANSPORT         2           ESCO         ESCORT         183           EVICTION         EVICTION CARRIED OUT         23           FALLS-EMD         FALLS (SUBJECT FALLEN)         72           FIGHT         FIGHT         11           FIGHT-IP/W         FIGHT IN PROGRESS/W-WEAPONS         5           FIRE AL         FIRE ALARM         23           FIRE BRU         BRUSH/GRASS FIRE         6           FIRE CHIM         CHIMNEY FIRE         3	COMTHR	COMMUNICATING THREATS	8
DIRTRF         DIRECTING TRAFFIC/TRAFFIC CONTRI         3           DISO         DISORDERLY PERSON         78           DOMEIP/W         DOMESTICE DISPUTE - IN PROGRESS,         1           DOM-PROB         DOMESTIC PROBLEM         83           DRUGALC         DRUG OR ALCOHOL COMPLAINT         21           DRUNKDRIV         DRUNK DRIVER         6           DVO         DOMESTIC VIOLENCE ORDER         3           EMERG TRANS         EMERGENCY TRANSPORT         2           ESCO         ESCORT         183           EVICTION         EVICTION CARRIED OUT         23           FALLS-EMD         FALLS (SUBJECT FALLEN)         72           FIGHT         FIGHT         11           FIGHT-IP/W         FIGHT IN PROGRESS/W-WEAPONS         5           FIRE AL         FIRE ALARM         23           FIRE BRU         BRUSH/GRASS FIRE         6           FIRE CHIM         CHIMNEY FIRE         3	CONVULS-EMD	CONVULSIONS / SEIZURES	
DISO         DISORDERLY PERSON         78           DOMEIP/W         DOMESTICE DISPUTE - IN PROGRESS.         1           DOM-PROB         DOMESTIC PROBLEM         83           DRUGALC         DRUG OR ALCOHOL COMPLAINT         21           DRUNKDRIV         DRUNK DRIVER         6           DVO         DOMESTIC VIOLENCE ORDER         3           EMERG TRANS         EMERGENCY TRANSPORT         2           ESCO         ESCORT         183           EVICTION         EVICTION CARRIED OUT         23           FALLS-EMD         FALLS (SUBJECT FALLEN)         72           FIGHT         FIGHT         11           FIGHT-IP/W         FIGHT IN PROGRESS/W-WEAPONS         5           FIRE AL         FIRE ALARM         23           FIRE BRU         BRUSH/GRASS FIRE         6           FIRE CHIM         CHIMNEY FIRE         3			15
DOMEIP/W         DOMESTICE DISPUTE - IN PROGRESS.         1           DOM-PROB         DOMESTIC PROBLEM         83           DRUGALC         DRUG OR ALCOHOL COMPLAINT         21           DRUNKDRIV         DRUNK DRIVER         6           DVO         DOMESTIC VIOLENCE ORDER         3           EMERG TRANS         EMERGENCY TRANSPORT         2           ESCO         ESCORT         183           EVICTION         EVICTION CARRIED OUT         23           FALLS-EMD         FALLS (SUBJECT FALLEN)         72           FIGHT         FIGHT         11           FIGHT-IP/W         FIGHT IN PROGRESS/W-WEAPONS         5           FIRE AL         FIRE ALARM         23           FIRE BRU         BRUSH/GRASS FIRE         6           FIRE CHIM         CHIMNEY FIRE         3	DIRTRF		3
DOM-PROB         DOMESTIC PROBLEM         83           DRUGALC         DRUG OR ALCOHOL COMPLAINT         21           DRUNKDRIV         DRUNK DRIVER         6           DVO         DOMESTIC VIOLENCE ORDER         3           EMERG TRANS         EMERGENCY TRANSPORT         2           ESCO         ESCORT         183           EVICTION         EVICTION CARRIED OUT         23           FALLS-EMD         FALLS (SUBJECT FALLEN)         72           FIGHT         FIGHT         11           FIGHT-IP/W         FIGHT IN PROGRESS/W-WEAPONS         5           FIRE AL         FIRE ALARM         23           FIRE BRU         BRUSH/GRASS FIRE         6           FIRE CHIM         CHIMNEY FIRE         3			78
DRUGALC         DRUG OR ALCOHOL COMPLAINT         21           DRUNKDRIV         DRUNK DRIVER         6           DVO         DOMESTIC VIOLENCE ORDER         3           EMERG TRANS         EMERGENCY TRANSPORT         2           ESCO         ESCORT         183           EVICTION         EVICTION CARRIED OUT         23           FALLS-EMD         FALLS (SUBJECT FALLEN)         72           FIGHT         11           FIGHT-IP/W         FIGHT IN PROGRESS/W-WEAPONS         5           FIRE AL         FIRE ALARM         23           FIRE BRU         BRUSH/GRASS FIRE         6           FIRE CHIM         CHIMNEY FIRE         3			
DRUNKDRIV         DRUNK DRIVER         6           DVO         DOMESTIC VIOLENCE ORDER         3           EMERG TRANS         EMERGENCY TRANSPORT         2           ESCO         ESCORT         183           EVICTION         EVICTION CARRIED OUT         23           FALLS-EMD         FALLS (SUBJECT FALLEN)         72           FIGHT         FIGHT         11           FIGHT-IP/W         FIGHT IN PROGRESS/W-WEAPONS         5           FIRE AL         FIRE ALARM         23           FIRE BRU         BRUSH/GRASS FIRE         6           FIRE CHIM         CHIMNEY FIRE         3			
DVO         DOMESTIC VIOLENCE ORDER         3           EMERG TRANS         EMERGENCY TRANSPORT         2           ESCO         ESCORT         183           EVICTION         EVICTION CARRIED OUT         23           FALLS-EMD         FALLS (SUBJECT FALLEN)         72           FIGHT         FIGHT         11           FIGHT-IP/W         FIGHT IN PROGRESS/W-WEAPONS         5           FIRE AL         FIRE ALARM         23           FIRE BRU         BRUSH/GRASS FIRE         6           FIRE CHIM         CHIMNEY FIRE         3			21
EMERG TRANS         EMERGENCY TRANSPORT         2           ESCO         ESCORT         183           EVICTION         EVICTION CARRIED OUT         23           FALLS-EMD         FALLS (SUBJECT FALLEN)         72           FIGHT         FIGHT         11           FIGHT-IP/W         FIGHT IN PROGRESS/W-WEAPONS         5           FIRE AL         FIRE ALARM         23           FIRE BRU         BRUSH/GRASS FIRE         6           FIRE CHIM         CHIMNEY FIRE         3			
ESCO         ESCORT         183           EVICTION         EVICTION CARRIED OUT         23           FALLS-EMD         FALLS (SUBJECT FALLEN)         72           FIGHT         FIGHT         11           FIGHT-IP/W         FIGHT IN PROGRESS/W-WEAPONS         5           FIRE AL         FIRE ALARM         23           FIRE BRU         BRUSH/GRASS FIRE         6           FIRE CHIM         CHIMNEY FIRE         3			
EVICTION         EVICTION CARRIED OUT         23           FALLS-EMD         FALLS (SUBJECT FALLEN)         72           FIGHT         FIGHT         11           FIGHT-IP/W         FIGHT IN PROGRESS/W-WEAPONS         5           FIRE AL         FIRE ALARM         23           FIRE BRU         BRUSH/GRASS FIRE         6           FIRE CHIM         CHIMNEY FIRE         3			
FALLS-EMD         FALLS (SUBJECT FALLEN)         72           FIGHT         FIGHT         11           FIGHT-IP/W         FIGHT IN PROGRESS/W-WEAPONS         5           FIRE AL         FIRE ALARM         23           FIRE BRU         BRUSH/GRASS FIRE         6           FIRE CHIM         CHIMNEY FIRE         3			
FIGHT FIGHT 11 FIGHT-IP/W FIGHT IN PROGRESS/W-WEAPONS 5 FIRE AL FIRE ALARM 23 FIRE BRU BRUSH/GRASS FIRE 6 FIRE CHIM CHIMNEY FIRE 3			
FIGHT-IP/W FIGHT IN PROGRESS/W-WEAPONS 5 FIRE AL FIRE ALARM 23 FIRE BRU BRUSH/GRASS FIRE 6 FIRE CHIM CHIMNEY FIRE 3			
FIRE AL FIRE ALARM 23 FIRE BRU BRUSH/GRASS FIRE 6 FIRE CHIM CHIMNEY FIRE 3			
FIRE BRU BRUSH/GRASS FIRE 6 FIRE CHIM CHIMNEY FIRE 3			
FIRE CHIM CHIMNEY FIRE 3			
FIRE DUMP DUMPSTER FIRE 1			
TINE DOINI DOINI OTENTINE	FIRE DUMP	DUMPSTER FIRE	1

01/28/2015 08:55:26 Page 1 of 3

# HENDERSON-VANCE CO 911 Number Of Calls Report by Complaint

Jurisdiction: HEN-VAN First Date: 12/21/2014

Last Date: 01/20/2015

Complaint	Number	
FIRE ELEC	ELECTRICAL FIRE	5
FIRE GRE	GREASE FIRE	2
FIRE SMOKE	SMOKE REPORT	8
FIRE STRUC	STRUCTURE FIRE	
		10
FIRE VEHI FIRE WOODS	VEHICLE FIRE	7
	WOODS FIRE	1
FRAUD	FRAUD/FORGERY	25
FUELSPILL	FUEL SPILL	1
GASLEA	GAS LEAK	2
HARR	HARRASSMENT/THREATS	51
HEADACHE-EMD	HEADACHE	6
HEART-EMD	HEART PROBLEMS - AICD	11
HEMORR-EMD	HEMORRHAGE / LACERATION	20
HOMEINV	HOME INVASION	4
HRPD	HIT & RUN PD	22
HRPI	HIT & RUN PI	1
ILL-DUMP	ILLEGAL DUMPING	5
INSPECTION	FIRE INSPECTION	16
INTPERS	INTOXICATED PERSON	11
INVE	INVESTIGATE AT	704
IPV	IMPROPERLY PARKED VEHICLE	38
JUV	JUVENILE PROBLEMS	28
KIDN	KIDNAPPING/FELONIOUS RESTRAINT	1
LARC	LARCENY - ALREADY OCCURRED	111
LIVEST	LIVESTOCK IN ROADWAY	2
LOIT	LOITERING COMPLAIN	10
LOST	LOST PROPERTY	6
LOUD	LOUD MUSIC	58
MEDICAL	MEDICAL	1
MEN	MENTAL SUBJECT	49
MISS	MISSING PERSON	10
OPEN	OPEN DOOR/WINDOW	11
OVERDOSE-EMD	OVERDOSE / POISONING (INGESTION)	
PANIC PANIC	PANIC BUTTON	3
PDAMG	PROPERTY DAMAGE ALREADY OCCUI	1
		89
PDMGIP	PROPERTY DAMAGE IN PROGRESS	1
PREGNANT-EMD	PREGNANCY/CHILDBIRTH/MISCARRIA	5
PROW	PROWLER	34
RAPE	RAPE	2
RECFPI	RECOVERED/FOUND PROPERTY	15
ROBARM	ROBBERY ARMED	6
ROBBERY	ROBBERY	1
RUN	RUNAWAY	4
SHOP	SHOPLIFTER	16
SHOTS	SHOTS FIRED	68
SICK-EMD	SICK PERSON	108
SPEC	SPECIAL ASSIGNMENT	2
STABBING-EMD	STABBING / GUNSHOT / PENETRATING	8
STOLV	STOLEN VEHICLE	6
STROKE-EMD	STROKE (CVA)	11
SUBINCUS	SUBJECT IN CUSTODY	15
SUMMONS	CIVIL / CRIMINAL SUMMONS	5

01/28/2015 08:55:26 Page 2 of 3

# HENDERSON-VANCE CO 911 Number Of Calls Report by Complaint

Jurisdiction: HEN-VAN First Date: 12/21/2014

Last Date: 01/20/2015

Complaint		Number
SUPSUB	SUSPICIOUS SUBJECT	50
SURR	SURRENDER	9
SUSPAC	SUSPICIOUS PACKAGE	3
SUSVEH	SUSPICIOUS VEHICLE	131
TEST	TEST CALL	79
TRAFFIC STOP	VEHICLE STOP	366
TRANSPORT	TRANSPORT	2
TRAUMA-EMD	TRAUMATIC INJURY (SPECIFY IN NARI	7
TREEDWN	TREE DOWN	4
TRES	TRESPASSING SUSPECT	70
UNAUTHVEH	UNAUTHORIZED USE VEHICLE	8
UNCONC-EMD	UNCONCIOUS / FAINTING OR NEAR	33
UNKNOWN-EMD	UNKNOWN PROBLEM (MAN DOWN)	4
WARRANT	WARRANT	846
WATER	WATER RELATED PROBLEM	21
WRIT	WRIT OF EXECUTION	1

Report Total: 4994

Page 3 of 3

# HENDERSON-VANCE CO 911 Number Of Calls Report by Department (All Units)

 First Date:
 12/21/2014

 Jurisdiction:
 HEN-VAN
 Last Date:
 01/20/2015

	Department	Number	
1	Data with no Department.	110	
2	data error, blank in Department	1	
3	AFTO	3	
4	ARC	1	
5	BERT	4	
6	BVFD	36	
7	CSX	1	
8	CVFD	19	
9	DOT	9	
10	DSS	2	
11	DVFD	12	
12	EM	5	
13	EMS	596	
14	EVFD	14	
15	FOR	2	
16	HFD1	317	
17	HFD2	154	
18	HPD	2244	
19	HVFD	26	
20	KVFD	21	
21	ME	2	
22	PARK	1	
23	PE	3	
24	RIDG	2	
25	SHP	55	
26	STRE	3	
27	TVFD	27	
28	VCAC	72	
29	VCFD	129	
30	VCR	41	
31	VCSO	2081	
32	WATE	20	
33	WVFD	12	

**Total:** 4994

A call with multiple Departments assigned will be counted in the group total for each of these Departments, therefore such calls will be counted more than once. For this reason, the total number of calls may not equal the sum of the group totals

01/28/2015 08:56:30 Page 1 of 1

#### ADMINISTRATIVE AMBULANCE CHARGE-OFFS

### FOR INFORMATION ONLY

### JANUARY 2015

NAME	DATES OF SERVICE	AMOUNT	REASON
Winston Blackwell	11/05/2008	150.00	Deceased-Statute of
			limitation beyond 3 yrs
Howard L. Boyd, Jr.	05/24/2006	395.00	Deceased-Statute of
			limitation beyond 3 yrs
Philip W. Guin	12/01/2004 & 05/01/2009	442.00	Deceased-Statute of
			limitation beyond 3 yrs
Patricia N. Henderson	03/20/2005 - 10/06/2005	2038.11	Deceased-Statute of
			limitation beyond 3 yrs
Russell W. Horton	09/06/2008 - 04/12/2010	1210.68	Deceased-Statute of
			limitation beyond 3 yrs
Ernest N. Parrott	01/14/2008	434.42	Deceased-Statute of
			limitation beyond 3 yrs
George C. Washington	05/09/2007 & 01/01/2011	162.5 <i>7</i>	Deceased-Statute of
			limitation beyond 3 yrs
Donald R. Williams	06/29/2008	415.66	Deceased-Statute of
			limitation beyond 3 yrs
John E. Allen	12/19/2004	51.84	Uncollectible-Statute of
			limitation beyond 10 yrs
William Beaudet	12/14/2004	467.00	Uncollectible-Statute of
			limitation beyond 10 yrs
Clarence Bender	12/06/2004	518.00	Uncollectible-Statute of
			limitation beyond 10 yrs
Shelia Blakley	12/05/2004	329.56	Uncollectible-Statute of
			limitation beyond 10 yrs
Francis C. Boatright	12/08/2004	133.53	Uncollectible-Statute of
			limitation beyond 10 yrs
Tonica Boyd	12/29/2004	401.00	Uncollectible-Statute of
			limitation beyond 10 yrs
Ester B. Brown	12/15/2004	443.50	Uncollectible-Statute of
			limitation beyond 10 yrs

Hazella Brown	12/02/2004	384.00	Uncollectible-Statute of
			limitation beyond 10 yrs
Linda C. Bullock	12/28/2004	55.24	Uncollectible-Statute of
			limitation beyond 10 yrs
Charlie T. Burroughs	12/22/2004	95.04	Uncollectible-Statute of
			limitation beyond 10 yrs
Lucille B. Chappell	12/10/2004	450.50	Uncollectible-Statute of
			limitation beyond 10 yrs
Omega O. Daniels	12/12/2004	85.00	Uncollectible-Statute of
			limitation beyond 10 yrs
Barbara J. Davis	12/14/2004	443.49	Uncollectible-Statute of
			limitation beyond 10 yrs
James A. Davis	12/15/2004	384.00	Uncollectible-Statute of
			limitation beyond 10 yrs
Shelton Drakeford	12/20/2004	384.00	Uncollectible-Statute of
			limitation beyond 10 yrs
Ann Dudley	12/05/2004 - 12/30/2004	177.62	Uncollectible-Statute of
			limitation beyond 10 yrs
Carolyn B. Dudley	12/18/2004	75.00	Uncollectible-Statute of
			limitation beyond 10 yrs
Wesley Duncan	12/09/2004 & 12/15/2004	108.36	Uncollectible-Statute of
			limitation beyond 10 yrs
Tyronia M. Edison	12/06/2004	384.00	Uncollectible-Statute of
			limitation beyond 10 yrs
Terry W. Edmonds	12/07/2004 - 12/12/2004	143.84	Uncollectible-Statute of
			limitation beyond 10 yrs
Kenyetta S. Edwards	12/22/2004	484.00	Uncollectible-Statute of
			limitation beyond 10 yrs
Lindsey Edwards	12/13/2004	518.00	Uncollectible-Statute of
			limitation beyond 10 yrs
Glenn E. Greene	12/30/2004	392.50	Uncollectible-Statute of
			limitation beyond 10 yrs
Cynthia B. Hamm	12/28/2004	54.00	Uncollectible-Statute of
			limitation beyond 10 yrs
Larry E. Hardee	12/11/2004	50.78	Uncollectible-Statute of
			limitation beyond 10 yrs
Chadwick T. Harris	12/12/2004	384.00	Uncollectible-Statute of
			limitation beyond 10 yrs
Mattie L. Hayes	12/30/2004	49.08	Uncollectible-Statute of
			limitation beyond 10 yrs

Sara Johnson	12/28/2004	409.50	Uncollectible-Statute of
			limitation beyond 10 yrs
Jimmy D. Kelly	12/12/2004	426.50	Uncollectible-Statute of
			limitation beyond 10 yrs
James E. Kennedy	12/16/2004	150.00	Uncollectible-Statute of
			limitation beyond 10 yrs
Sean Sung Hyun Kim	12/23/2004	323.60	Uncollectible-Statute of
			limitation beyond 10 yrs
Eugene D. Lewis	12/01/2004	401.00	Uncollectible-Statute of
			limitation beyond 10 yrs
Edward M. Mason	12/06/2004 - 12/30/2004	217.14	Uncollectible-Statute of
			limitation beyond 10 yrs
Donnell Morrison	12/19/2004	384.00	Uncollectible-Statute of
			limitation beyond 10 yrs
Joseph S. Owens	12/10/2004	392.50	Uncollectible-Statute of
			limitation beyond 10 yrs
Ernestine T. Perry	12/25/2004	384.00	Uncollectible-Statute of
			limitation beyond 10 yrs
Shawn E. Reid	12/14/2004	469.00	Uncollectible-Statute of
			limitation beyond 10 yrs
Carlos Rivera	12/02/2004	501.00	Uncollectible-Statute of
			limitation beyond 10 yrs
Willie J. Robinson	12/01/2004	75.00	Uncollectible-Statute of
			limitation beyond 10 yrs
Kimberly Rosengrant	12/28/2004	58.02	Uncollectible-Statute of
			limitation beyond 10 yrs
Timothy H. Spence	12/31/2004	443.50	Uncollectible-Statute of
			limitation beyond 10 yrs
Mary L. Steed	12/03/2004	75.00	Uncollectible-Statute of
			limitation beyond 10 yrs
Joseph B. Straw	12/15/2004	75.00	Uncollectible-Statute of
			limitation beyond 10 yrs
Briana L. Sweitzer	12/23/2004	58.01	Uncollectible-Statute of
			limitation beyond 10 yrs
Richard L. Travis	12/04/2004	375.50	Uncollectible-Statute of
			limitation beyond 10 yrs
Martin M. Vaughan	12/30/2004	384.00	Uncollectible-Statute of
			limitation beyond 10 yrs
Ethel A. Walker	12/31/2004	409.50	Uncollectible-Statute of
			limitation beyond 10 yrs

Emmanuel L. Williams	12/11/2004	392.50	Uncollectible-Statute of
			limitation beyond 10 yrs
Ma'Lazah Williams	12/27/2004	217.00	Uncollectible-Statute of
			limitation beyond 10 yrs
Nicholas E. Williams	12/15/2004	443.50	Uncollectible-Statute of
			limitation beyond 10 yrs
Rosa M. Williams	12/22/2004	150.00	Uncollectible-Statute of
			limitation beyond 10 yrs
Clovis W. Yates	12/13/2004	509.50	Uncollectible-Statute of
			limitation beyond 10 yrs
Ji Zheng	12/14/2004	358.50	Uncollectible-Statute of
			limitation beyond 10 yrs

TOTAL \$ 20,778.09

Objectives	Outcomes
1. Producers will increase sales of food locally to more agriculturally aware consumers through market development, producer and consumer education, and new farmer and infrastructure support.	<ul> <li>Kerr- Tar Beekeepers met for their December meeting with 10 members attending. The December program was on Bee Problems In December. Officers were also elected for 2015. The members stated that techniques discussed in the meeting would be adopted and would increase their bee survival during the winter.</li> <li>The Vance County Regional Farmers Market closed for the season in early December. In our first season of operation we received over 10,000 customer visits, had 25 vendor members and averaged 10 vendors per sale day (max of 14). In addition, the facility hosted approximately 25 meetings and seminars, reaching almost 1500 people. We also partnered with VGCC to host an Ag Entrepreneurship class, which graduated 18 students, some of which will hopefully become future vendors.</li> </ul>
2. Agricultural producers, workers, food handlers and consumers will adopt safer food and agricultural production, handling, and distribution practices that reduce workplace and home injuries/illnesses, enhance food security, and increase the quality and safety of food that North Carolinians prepare and consume	
3. Individuals and groups will acquire leadership and decision making capacities needed to guide and actively participate in local and state organizations.	The Agriculture Leadership Institute completed its first session and was very successful. Students acquired direct knowledge from local and state organization officials

# [2014 VANCE COUNTY EXTENSION PLAN OF WORK/Monthly update]

December 2014

	about jobs and skills needed for their field. 4-H collaborated with agencies like Vance County Soil and Water Conservation and the USDA to provide students with first hand knowledge about the field.
4. Youth and adults will address community issues and/or challenges through volunteerism.	<ul> <li>Vance County 4-H Teen Council has organized a         MLK/Black History Month program to host at a local         nursing home. Members will not only provide         educational facts about the Black History Month but they         will also volunteer at the home for a few hours by doing         an activity with residents and assist in serving lunch.</li> </ul>
5. North Carolina's plant, animal and food systems will become more profitable and sustainable.	<ul> <li>A Season Extension-High Tunnel Workshop was conducted. Dr. Sanjun Gu, NC A&amp;T Horticultural Specialist presented methods of season extension for vegetables and High Tunnel Vegetable Production. Twelve farmers attended this workshop. Post workshop surveys stated that all twelve participants gained knowledge of season extension practices for vegetables and they planned to adopt these practices during the 2015 growing season.</li> </ul>
6. Parents and caregivers will effectively use recommended parenting, self care practices and community resources.	<ul> <li>Parent Educators conducted a workshop for F-V-W         Opportunities Headstart parents and staff on December         16, 2014. Two parenting series were also completed. One         on December 17th and one on December 18, 2014. A total         of 13 parents completed the parent training.</li> </ul>
7. Futures that Work: School to Career Pathways	<ul> <li>Students at Henderson Middle School participated in the Vance County 4-H Farm City Week Poster Contest with the theme of Agriculture on My Mind 365. The students</li> </ul>

# [2014 VANCE COUNTY EXTENSION PLAN OF WORK/Monthly update]

December 2014

	researched about products that are found and produced in Vance County and North Carolina as a whole. From there they created posters based on what they learned and delivered that in artistic form. Students were awarded certificates and the winners were named as well. Students took away a broader understanding of various careers in the field of agriculture.
8. Youth and adult program participants will make healthy food choices, achieve the recommended amount of physical activity and reduce risk factors for chronic diseases	
9. Consumers and communities will enhance the value of plants, animals, and landscapes while conserving valuable natural resources and protecting the environment.	<ul> <li>The Extension Master Gardener Volunteers celebrated another successful year of service. Although we were saddened to lose a valuable member of our group (Mrs. Shirly Heidt), the volunteers contributed over 1800 hours of service. Master Gardeners worked with school gardens, 4-H Summer Fun activities, seminars at the farmers market, and much more.</li> <li>Worked to provide environmentally sound gardening information to the general public through a weekly radio program, news articles, e-mail newsletters, and individual consultations.</li> </ul>
10. North Carolinians will make decisions and adopt practices that implement effective resource protection and conservation.	

# GRANVILLE-VANCE DISTRICT HEALTH DEPARTMENT HEALTH DEPARTMENT REPORT

Program	DECEMBER 1-31, 2014 (V)
PRENATAL SERVICES (OB)	195
❖ Pregnancy Care Management (OBCM)	108
❖ Postpartum Home Visits	13
❖ Clinical Services	66
❖ New OBs	8
CHILD HEALTH	120
♦ Child Coordination for Children (CC4C)	89
❖ Newborn Home Visits	13
❖ Clinical Services	18
FAMILY PLANNING	117
❖ Clinical Services	107
❖ Pregnancy Tests	10
HIV TESTS	72
STD TESTS	60
TB TESTING	20
❖ PPD	10
❖ PPD Reading	10
❖ TB Cases	0
* TB Contacts tested	0
IMMUNIZATIONS	161
◆ Universal	76
❖ Flu	85
LABORATORY TESTS	734
❖ In-house	362
❖ Reference Laboratories	372
ANIMAL BITES/POSSIBLE RABIES EXPOSURE	
REPORTABLE DISEASE/INVESTIGATION & SURVEILLANCE	72
VITAL RECORDS	88
❖ Births	42
Deaths	46
❖ Fetal Deaths	The second secon
MISCELLANEOUS GENERAL SERVICES (Allergy shots, B12 Injections, Blood Pressure checks, etc.)	1
HOME HEALTH AGENCY	518
❖ Physical Therapy	191
❖ Occupational Therapy	0
❖ Speech Therapy	0
❖ Skilled Nursing	255
♦ Med Social Worker	4
Aide/Home Health	71
HEALTH EDUCATION AND PROMOTION	8
❖ Meetings, Community Collaboration	8
❖ Presentations/Health Fairs	0
♦ Workshops/Trainings/Girls on the Run Program	0
❖ Teen PEP (August-June) SUPPLEMENTAL NUTRITION PROGRAM FOR WOMEN,	Unable to get WIC data at the
INFANTS AND CHILDREN (WIC)	time

Vieyce Bord 1/27/2015

2014	December	CAT
04091010347 COVENTRY HOUSE INN 20 Medical Court 690-7096	12-1-14 A 100	4
04091010163 GOLDEN CHINA 1656 N Garnett Street 199 Yun Yu Zheng 492-9131	12-1-14 A 94.5	4
04091010381 DAVE'S BAR & GRILLE 197 Parham Road 252-767-2181	12-1-14 H	4
04091010388 SEVEN SPRINGS DELIGHT 197 Parham Road 718-775-1414	12-1-14 I	4
04091010372 SAM'S GRILL & RESTAURANT 7630 HWY 39 N 919-702-3094	12-2-14 H	4
04091010344 THE OLDE FARM HOUSE RESTAURANT 12809 HWY 39 N 919-693-0033	12-2-14 C	4
04091010169 GOLDEN CORRAL 103 N Cooper Drive 129 Golden Corral Corp. 438-9500	12-2-14 A 91	4
04091010012 CAROLINA LANES US 158 By-Pass 112 Benton Height 492-1112	12-2-14 A 96.5	2
04091010365 CROSSROAD FAMILY RESTAURANT 946 G West Andrews Ave 252-430-1129	12-3-14 A 98.5	4

2014	December	CAT
04091010359		
JJ FISH & CHICKEN		
1202 E Andrews Ave	12-3-14 A	
431-0060	99.5	4
04091010380		
Pegram's Dairy Bar		
12996 HWY 39 N		
Glenda Riggan		
430-6400 691-0033	12-3-14 H	3
04091026907		
BOBBITT GROCERY	4	
3332 Bobbitt Road W	*	
492-6983	12-4-14 C	2
04001000404	[:11,	
04091020101 KITTRELL FOOD MART		
1243 US 1 HWY	10 4 14 4	
438-1081	12-4-14 A 94.5	4
04091010252		4
CHINA STAR		
1411 E Andrews Ave		
108 Lin De Quan	12-4-14 A	
436-9080	94.5	4
1	,	
04091010377		
KO'S SPORTS GRILL	12-5-14 A	
200 S Garnett Street	97.5	4
04091090223	·	
VANCE COUNTY NUTRITION SITE		
126 S Garnett St	12-5-14 A	
252-492-0257	99.5	4
04091010164		
MAZATLAN		
1052 Ruin Creek Road	10011	
200 Gavino Flores 438-6062	12-8-14 A	,
700002	96.5	4
04091010300		
MAYFLOWER SEAFOOD	12-8-14 A	
201 N Cooper Drive	96.5	4

2014	December	CAT
04091012000	and some yes of elliphic inflammation upon up approxis bundless is seen	
ICHIBAR JAPANESE		
901-S Beckford Drive	12-9-14 A	
438-7070	97	4
04091010350 PINO'S	. 14	
987 S Beckford Drive 252-678-3608	12-9-14 A 98.5	4
		•
· · · · · · · · · · · · · · · · · · ·	-	
04091030029		
WILKERSON'S KITCHEN	12-9-14 A	
HWY 39 N	99	2
04091020025		
SUPPLY LINE DELI		
235 Raleigh Road		
018 John Williams	12-9-14 A	
438-2836 04091160006	99	4
KERR LAKE NURSING &		
REHABILITATION CENTER		
1245 Park Ave		
304 Britthaven Inc	12-10-14 A	
492-7021	99.5	2
¥		
04019160008		
WEST CARE GIRLS CAMP	12-10-14 A	:
633 Shepards Way Lane	99.5	4
to the second second		
04091027907		
TED'S CATERING		
420 Alexander Ave	12-11-14 A	
430-0173	92	4
04091160005		
KINDRED NURSING & REHAB		
280 S Beckford Drive		
303 Lynn Bullock	40/44/0044	
438-6141	12/11/2014	2
04091010183 CRACKER BARREL		
1631 Ruin Creek Road		
213 Cracker Barrwl Old Country S	12-11-14 A	
431-9111	12-11-14 A 99.5	4
107 0111	99.0	4
: Ja:		
n E say		
1, 5, 5, 5,		

04091010013		CAT
		*
CHEX TRUCK STOP		
I-85 & Flemingtown Road		
113 TC Stevenson	12-15-14 A	
492-5189	91.5	4
04091010242	70 4 0 0 0 0 0 0 0 0 0 0 0 0 0 0 0 0 0 0	
McDONALD'S		
1421 E Andrews Ave	,	
189 Andrea Endrusick	12-15-14 A	
436-0295	99.5	2
04091020099		
CHINA KITCHEN		
511 Andrews Ave		
004 Shu Hung Lee	12-15-14 A	
492-4150	95.5	4
- 1		
04091010363		
THE VILLAGE CAFÉ		
221 S Garnett Street	12-16-14 A	
432-2684	96.5	2
04091010341		
MARIA PARHAM DIET.		
566 Ruin Creek Road		
144 Patrick Jackson	12-16-14 A	
438-4143	99.5	4
04091010025		
FORSYTHE'S BBQ		
2362 N Garnett St		
127 TH Weldon	12-17-14 A	
438-5228	97.5	4
B		
04091010278		
RJ'S COUNTRY STORE INC		
13674 NC HWY 39 N	12-17-14 A	
430-0014	96.5	4
	, , , , , , , , , , , , , , , , , , , ,	
04091010309		
M&J'S SNACK SHACK & GRILL	12-17-14 A	
13020 HWY 39 N	96	4
04091010130	w.m	
BAMBOO GARDEN		
1520-D Dabney Drive		
103 Dragon Great Wall Chinese	12-17-14 A	
RS 438-8080	95	4
		· · ·
	•	
1,27		

	December	CAT
04091010201		
220 SEAFOOD		
1812 N Garnett St		
178 T&J Restaurant Corp	12-18-14 A	
492-8084	96	4
		1 1 1 1 1 1 1 1 1 1 1 1 1 1 1 1 1 1 1 1
.04091010335	62	
SOUL DELICIOUS		
1502 Raleigh Road	12-18-14 A	
252-767-6317	95.5	4
04091010051		
PIZZA INN		
1250 Coble Blvd		
159 Ed Copeland	12-18-14 A	
492-2144	97.5	2
** *******	er v vone mer men. De er me i si i proprimeroj spri-aggintaja gaga-gaja y a de er	
04091010378		
Mama's Country Kitchen & Grill		
2345 N. HWY 39		
252-498-0516	12-19-14 C	4
	- de des de la manuella el manuella man	
04091010339		
LOTUS LOUNGE		
119 S Garnett St	12-19-14 A	
431-1979	96.5	2
04091010030		<del></del>
GOLDEN SKILLET		
444 Dabney Drive		
130 Steve Wright	12-22-14 A	
492-4040	96.5	4
04091110017		
HENDERSON COLLEGIATE		
CHARTER SCHOOL		
906 Health Center Road		
252-598-1038	12-23-14 C	4
202 000-1000	12-23-14 0	
04091010343		
CLARK ST BOYS & GIRLS CLUB		
212 N Clark Street	12-23-14 C	4
04091260000	12 20 17 0	
CAMP GRAHAM		
334 Regional Water Lane		
701 Danny Twisdale		
492-1478	12-23-14 B	2
102 1110	12 20 17 0	
A THEORY		
- 27		

2014	December	CAT
04091010057 SKATEEUM SNACK BAR 1248 Coble Blvd 163 Benton Hight 492-5033	12-29-14 A 97	2
04091010038 KITTRELL JOB CORP US HWY 1 140 Kittrell Job Corp 438-6161	12-29-14 C	4
04091010348 MAHOGANY'S 130 W Montgomery St 252-915-5383	12-31-14 C	4
I= New Business C= Closed H= Out of Business B= Seasonal		

Maior Spaceer

January 7, 2015

## SEPTIC APPLICATION

DATE RECVD	SITE READY	PARCEL NO SUBDIVISION	LOT #	APPLICANT	OWNER	EHS	PERMIT ISSUED	PERMIT#	ADDRESS
12/9/2014	12/29/2014	0463B01009		Kands Wilkins	Same	СН	1/7/2015	8035	Kelly Road
12/17/2014	12/19/2014	Bristol	9	Luis Amaya	Same	СН	1/6/2015	8033	133 Glenview Road
12/21/2014	No. of the state o	ratio debitores e que que que que en seito de debitores se como e		Robert Stallings	Same	СН	1/7/2015	8034	Gillburg Road
		00 m166-ala			ARP-PI-SI ratio descriptions				11-11-11-11-11-11-11-11-11-11-11-11-11-
*TD=Proper	ty turned do	wn, unsuitable s	oil						
* PO=pendi	ng owner: m	nore information	needed						
* PHD=pend	ding H.D.∷in	process	- MP Ni-8+8 Medikali-sahlashar k		100000000000000000000000000000000000000				
-110	enc	- SB		cu		W 41-1			
Bir Will-Belde smaller dan e ver	Jar	nuary 7, 2015							

### WELL APPLICATION

Name Miller, Diane Miller, Diane	W1 Evaluated 12/17/2014 12/17/2014		W4 Head Inspected	W6 Permit Issued New	12/17/2014	Issued New	W13 Bacteriological	W14 Other Sample	W15 Complaint Investigation	Permit # 1408 1407	Address 311 N Lynnbank 311 N Lynnbank	Septic Permit # Aband Repair	Date of Request 12/15/2014 12/15/2014
* PO=pending owner: n * PHD=pending H.D.: in	nore information process	n needed											
Mana	\ \S \rac{2}{2}	lacere	-e~										

# Granville-Vance Public Health (GVPH) Health Promotion/Health Education Activities GC/VC Activities December 2014

### The Road to Better Health Blog stats

http://www.g-vwtlosschallenge.blogspot.com/

Month	Page Loads	Unique Visitors	1st Time Visitors	Returning Visitors
Dec 2014- 6 blog entries	66	35	20	15
Nov 2014 - 4 blog entries	108	61	40	21
Oct 2014 - 6 blog entries	96	56	38	18
Sept 2014 - 4 blog entries	68	59	45	14
Aug 2014 – 4 blog entries	70	54	51	3
July 2014 - 5 blog entries	32	30	27	3
June 2014 -5 blog entries	41	36	33	3
May 2014 - 4 blog entries	63	43	35	8
Apr 2014 - 4 blog entries	68	48	34	14
Mar 2014 - 6 blog entries	102	79	66	13
Feb 2014 - 5 blog entries	45	38	38	0
Jan 2014 - 4 blog entries	<b>7</b> 3	57	38	19
Dec 2013 - 5 blog entries	104	74	44	30
Nov 2013 - 4 blog entries	174	93	54	39
Oct 2013 - 6 blog entries	133	93	75	18
Sep 2013 - 4 blog entries	80	61	30	31
Aug 2013 - 4 blog entries	71	51	27	24
July 2013 - 5 blog entries	63	58	52	6
Total Overall	5264	3222	1771	1451
Total 2011	1282	597	151	446
Total 2012 Total 2013	1651 1499	1064 965	629 526	435
TO DATE 2014	832	596	465	439 131

(NOTE – Since the Weight Loss Challenge started this has been a very low cost way to have an on-line presence and promote healthy behaviors, as well as to communicate with residents about future efforts at the appropriate time).

### Presentations / Meetings / Education

- o Attended Ebola Forum at VGCC
- o Attended Webinar on Free Radon Test Kit program for both counties
- o Attended GC joint meeting with Juvenile Crime Prevention Council and Granville County Schools
- Presented SoTCH Report to Granville County AARP

# Granville-Vance Faith Initiative for Community Action project

- Attended Leadership Council meetings
- o Revised Keys to Healthy Living brochure for 2014-15 year
- o Created October/November flier

# Chlamydia/Get Yourself Tested Project (Triangle North Healthcare Foundation (TNHF) funding)

- o Presented to TNHF Board on new project and progress with first project
- o On-going work with Talk.Test.Protect. (TTP) Campaign
- o Interview with Henderson Dispatch about project

- Healthy Communities (some roll-over from Community Transformation Grant (CTG) Project)
  - o Attended VC Market Advisory Board meeting
  - o Attended Healthy Communities conference call
  - Ongoing work with Granville and Vance County managers about amended Board of Health Rule on tobacco regulation and next step to approve it by ordinance by county boards.
  - o Planning for new signage for GVPH and Transforming Health at VC Market
- Continued support of GVDHD Wellness, Health Ed, Family Planning and Health Prom. activities
  - o Leadership Team meeting
  - o On-going Boys and Girls Cub support
  - o GVDHD staff meetings, prepare monthly wellness challenges

# 10A NCAC 46.0213 FOOD, LODGING/INST SANITATION/PUBLIC SWIMMING POOLS/SPAS

- (a) A local health department shall provide foud, lodging, and institutional sanitation and public swimming pools and spas services within the jurisdiction of the local health department. A local health department shall establish, implement, and maintain written policies which shall include:
  - (1) The frequency of inspections of food, lodging, and institutional facilities and public swimming publs and spas with the following being the minimum:

#### Type of Establishment

Frequency Per Fiscal Year (July 1 - June 30)

	,
Adult Day Service Facilities	Uyear
Bed and breakfas; homes	liyear
Bed and breakfast inns	1/6 (numbs
Child day-care facilities	1/6 months
Food Service Establishments	t v moters
Risk Category [	Lyear
Risk Category II	1/6 months
Risk Category III	1/4 months
Risk Category IV	1/3 months
Institutions	1/6 months
Local confinement facilities	Nycar
Lodging	1/year
Migrant housing water and sewage evaluation	Lyear
Primitive Experience Camps	rycar
Operating 6 months or less per year	l year
Operating more than 6 months per year	1/6 months
Private boarding schools and colleges	l/year
Public swimming pools and spas which operate only hetween	Moperational season
April 1 and October 31 each year	oberational season
Public swimming puols and spas which operate at times other	2 year
than between April 1 and October 31 each year	D. Call
Residential care facilities	1 - Vester
Schools	Uycar
Summer camps	Fycar
Tatton Artists	Lycar
Risk Calegory Lapplies to food service retablishments that area and	- 41-1

Risk Category I applies to food service establishments that prepare only non-potentially hazardous foods.

Risk Category II applies to food service establishments that cook and cool no more than two potentially hazardous foods. Potentially hazardous raw ingredients shall be received in a ready-to-cook form.

Risk Category III applies to food service establishments that cook and cool no more than three potentially hazardous foods.

Risk Category IV applies to food service establishments that cook and cool an unlimited number of potentially hazardous fouds. This entegory also includes those facilities using specialized processes or serving a highly susceptible population.

- Provisions for investigating complaints and suspected outbreaks of illness associated with food, lodging, and institutional facilities, and public swimming pools. Corrective actions shall be taken in cases of valid complaints and confirmed outbreaks of illness.
- (3) Provisions for keeping records of activities described in Subparagraphs (1) and (2) of this Paragraph.
- (b) A local health department shall establish, implement, and maintain written policies for the provision of sanitation education for food service personnel and orientation and in-service training for Environmental Health Specialists. The policies shall include the following requirements for Environmental Health Specialists providing food, lodging, and institutional sanitation services:
  - (1) Completion of the centralized training course provided by the Division for newly employed Environmental Health Specialists;
  - Compliance with Delegation of Authority as stated in 15A NCAC 01O #100; and

(3) Compliance with the Board of Sanitarian Examiners' requirements.

History Note:

Authority G.S. 130A-4(b); 130A-9;

Eff. October 1, 1984;

Amended Eff. March 1, 1988; December 1, 1987; October 1, 1986; Transferred and Recodified from 10 NCAC 12, 0239 Eff. April 4, 1990.

Amended Eff. August 1, 2007; May 1, 1996; July 1, 1993; October 1, 1992; December 1, 1991.

# Granville-Vance Public Health (GVPH) Health Promotion/Health Education Activities GC/VC Activities October-November 2014

The Road to Better Health Blog stats http://www.g-vwtlosschallenge.blogspot.com/

Month	Page Loads	<b>Unique Visitors</b>	1st Time Visitors	Returning Visitors
Nov 2014 – 4 blog entries	108	61	40	21
Oct 2014 – 6 blog entries	96	56	38	18
Sept 2014 – 4 blog entries	68	59	45	14
Aug 2014 – 4 blog entries	70	54	51	3
July 2014 – 5 blog entries	32	30	27	3
June 2014 –5 blog entries	41	36	33	3
May 2014 – 4 blog entries	63	43	35	8
Apr 2014 – 4 blog entries	68	48	34	14
Mar 2014 - 6 blog entries	102	79	66	13
Feb 2014 - 5 blog entries	45	38	38	0
Jan 2014 - 4 blog entries	73	57	38	19
Dec 2013 - 5 blog entries	104	74	44	30
Nov 2013 - 4 blog entries	174	93	54	39
Oct 2013 - 6 blog entries	133	93	75	18
Sep 2013 - 4 blog entries	80	61	30	31
Aug 2013 – 4 blog entries	71	51	27	24
July 2013 - 5 blog entries	63	58	52	6
June 2013 – 4 blog entries	68	49	11	38
Total Overall	5198	3187	1751	1436
Total 2011	1282	597	151	446
Total 2012	<b>1651</b> 1499	<b>1064</b> 965	<b>629</b> 526	<b>435</b> 439
Total 2013 TO DATE 2014	<b>766</b>	561	445	116

(NOTE – Since the Weight Loss Challenge started this has been a very low cost way to have an on-line presence and promote healthy behaviors, as well as to communicate with residents about future efforts at the appropriate time).

- Attended training on personnel evaluation
- Attended Granville JCPC meeting
- Attended VGCC presentation on Mechatronics Program
- Attended Granville County Schools Career Technical Education Program meeting
- Attended UNC School of Public Health Foundation Board Meeting
- Attended USDA Farm Bill Meeting
- Attended GC Teen Court 5 Year Celebration (dual role for health education and City)
- Attended planning meeting with ACS and MPMC representatives for South Henderson Pentecostal health fair. Prepared support materials for each of special sessions on Tobacco, Active Living, and Farmers Market based Healthy Eating. Delivered and set up materials for each, including GVPH table supported by HH staff.
- Prepared materials for Dabney Elementary Health Fair nursing staff manned table
- Prepared/delivered materials for Silver Tsunami at VGCC
- Prepared materials for Farm Bureau Healthy Living Van contract staff attended 10a 6 p. Encouraged flu shots in addition to other health promotion behaviors.

### • Granville-Vance Faith Initiative for Community Action project

- o Attended Leadership Council meetings
- o Attended Health Ministers meeting
- o Revised Keys to Healthy Living brochure for 2014-15 year
- o Created October/November flier

### Weight Loss Challenge

- o Coordinate Maintenance Weigh-Outs
- o Prepare/distribute materials for weigh-outs

#### • Chlamydia/Get Yourself Tested Project (Triangle North Healthcare Foundation (TNHF) funding)

- o Attend bi-weekly conference calls
- o <u>Intense</u> work for October **Talk.Test.Protect.** (TTP) Campaign roll-out.

#### **OUTCOMES:**

- Posters hung in nearly all bathroom stalls of VC Public Schools Middle and High Schools
- Face to Face contact with VCS students at VCS high schools to give away wristbands, sunglasses, T-shirts, brochures, BrdsNBz wallet cards, and to advertise evening clinic
- Presentation to VGCC allied health nursing class (~40 present). Students given shirts etc to coordinate with a classroom assignment to discuss campaign with at least 5 other youth.
- Separate shirt etc giveaway for VGCC general population
- Evening clinic held at VC Health Dept with staff GC support; posters up, staff in Tshirts
- "Say YES to the Test" buttons for GVPH staff extras to hi testing private provider
- Posters hung in 3 Henderson neighborhoods. Fliers announcing clinic put in every door of 1 apt complex
- Radio ads kick off on WLUS, WCBQ/WHCN, and WIZS
- Radio interview on WIZS
- Materials distributed to Maria Parham MC and Vance Family Medicine
- GVPH Press release and VGCC release + photo published
- Male Chlamydia testing with TNHF Year 2 funding kicked off.

### • Community Transformation Grant (CTG) Project

- o Met with Clark Paving and NC DOT Rep to discuss final work on high visibility cross walks. NCDOT agreed to install several at NCDOT cost increasing reach with grant funds on account.
- o Attended VC and GC Market Advisory Board meetings
- Ongoing work with Granville and Vance County managers about amended Board of Health Rule on tobacco regulation and next step to approve it by ordinance by county boards.
- o Planning for new signage for GVPH and Transforming Health at VC Market
- Final reporting

#### • Walk To School Day

- Attended WTSD at Creedmoor Elementary School
  - Provided and prepped WTSD Materials banner, pencils, food bars, coloring books...
  - Attended debriefing session
- o Zeb-Vance Elementary provided materials banner, pens, shirts, pedometers, coloring books

#### • Continued support of GVDHD Wellness, Health Ed, Family Planning and Health Prom. activities

- o Final GVPH logo work for exterior signs
- o Work on GVPH information card
- o Press release on logo and open houses
- o Attended GVPH open houses with support displays/materials
- o On-going Boys and Girls Cub support (1 meeting, annual banquet)
- o GVDHD staff meetings, prepare monthly wellness challenges

Monthly Activities Report for the Information Technology Department January, 2015
Kevin M. Brown, IT Director.

- 1. Updated firewall code to latest version. Will conduct tests to insure compatibility with our current firewall needs and configuration.
- 2. Worked with ATCOM to schedule installation of new operators console at DSS.
- 3. Continue to setup VCSO MDTs to work with the new VPN device.
- 4. Continuing the process of wiping data off of old DSS computers in preparation of donating those PCs to a non-profit redistribution company.
- 5. Ran vendor patch installation on CSI finance server.
- 6. Performed adds/moves to DSS phone system for CPS/DSS new hires and changes.
- 7. Resolved issues with One Tax remote access to the Tax Department server.
- 8. Worked with EOC to resolve ongoing issues with the EOC intranet.
- 9. Updated the medical billing database application with the latest vendor patches.
- 10. Moved Administration Dept. fax line to new location to accommodate growth/change in office space for new hires.
- 11. Migrated files off of the old VCSO file server to a newer server and decommissioned the old server.
- 12. Reviewed EOC DNS servers to make sure DNS queries are handled correctly at both the main location and the backup PSAP.
- 13. Prepared spare laptop for use by interim county manager.
- 14. Setup new PC and phone for incoming Asst Finance director.
- 15. Helped the Senior Center setup the computer lab for tax training.
- 16. Setup new network to isolate credit card processing devices.
- 17. Regular monitoring of the main firewall that includes content filtering, intrusion prevention, application control and gateway AV and malware protection.

- 18. Monitor the anti-virus servers for possible virus problems.
- 19. Continue to assist employees in the use of the content management system.
- 20. Continued to perform internal and external network security vulnerability checks.
- 21. Continued daily monitoring of server and firewall logs and backup jobs.
- 22. Helped users upload documents to the CMS and make those documents available to the public.

## VANCE COUNTY PLANNING & DEVELOPMENT **ACTIVITY SUMMARY REPORT**

December 26, 2014 - January 25, 2015

GEN	IER A	AL AC	TIT	/ITY

Type of Activity	Total Records	Fees	Job Cost
Violations	2	N/A	N/A
Complaints	8	N/A	N/A
Projects	0	N/A	N/A
Miscellaneous Fees	11	\$36	N/A
Planning Fees	3	\$235	N/A
*Zoning Permits*	21	\$800	N/A
Board of Adjustment	1	\$250	N/A
Planning Board / Rezoning	1	\$250	N/A
Mechanical	18	\$1,083	\$69,630
Electrical	16	\$3,651	\$1,194,190
Plumbing	7	\$375	\$18,897
Water Taps	1	\$125	N/A
** Building **	37	\$4,799	\$489,670
TOTAL ALL ACTIVITY	126	\$11,604	\$1,772,387

## \* ZONING PERMITS BREAKDOWN \*

Residential Zoning Permits	Total	Fees	
Single Family Dwellings	6	\$360	
Multi-Family Dwellings	0	\$0	
Residential Additions	6	\$180	
Commercial	1	\$60	
Miscellaneous	0	\$0	
Sign	0	\$0	
Cell Tower	0	\$0	
Perk Test Authorizations	8	\$200	
Dev Permit (Kittrell)	0	\$0	
TOTAL ZONING PERMITS	21	\$800	

### \*\* BUILDING PERMITS BREAKDOWN \*\*

Residential Building Permits	Total	Fees	Job Cost
(SFR) Single Family Residential	1	\$684	\$100,000
(MOD) Modular	0	\$0	\$0
(SWMH) Single Wide Mobile Home	3	\$575	\$118,000
(DWMH) Double Wide Mobile Home	2	\$510	\$156,800
(TWMH) Triple Wide Mobile Home	0	\$0	\$0
(ADD) Addition	7	\$770	\$23,200
Remodel	2	\$845	\$55,000
Shingles	6	\$390	\$30,620
(Demo) Demolition	2	\$110	\$2,555
Total Residential	23	\$3,884	\$486,175
Commercial Building Permits			
(CN) Commercial - New	0	\$0	\$0
(CA) Commercial - Addition	0	\$0	\$0
(CU) Commercial - Upfit	2	\$165	\$1,050
(OC) Occupancy Change	0	\$0	\$0
(FS) Fire/Safety	9	\$590	\$535
Total Commercial	11	\$755	\$1,585
Misc (Residential & Commercial)	3	\$160	\$1,910
TOTAL BUILDING PERMITS	37	\$4,799	\$489,670

# **Zoning Permits Subtotal Report**

**Sorted by Permit Type** 

**Report for** 12/26/2014 **to** 01/25/2015

Date	Permit Type	Site Address	Issued to	Project Scope	Fee
1/16/2015	ZCOMMERCIAL	489 FERN LN	DENISE HAWKINS	IN HOME DAYCARE	60.00
Permit Ty <sub>l</sub>	pe ZCOMMERCIAL	Total Permits 1		Fees Total	\$ 60.00
2/29/2014	ZPERKTEST	230 KERR LAKE RD	MARTIN, TAMARA A	PERK TEST (3 BDRMS)	25.00
01/08/2015	ZPERKTEST	HAMILTON LN	CLAYTON HOMES OF	RECERT EXIST SEPTIC 3 BRMS	25.00
)1/12/2015	ZPERKTEST	MT PLEASANT CHURCH	CARL E BOYD II	PERK TEST 2 BRMS 1 BATH	25.00
01/12/2015	ZPERKTEST	ABBOTT RD	WALTER DEMBOWSKI	RECERT EXIST SEPTIC 2 BRMS 2	25.00
01/16/2015	ZPERKTEST	DICK SMITH RD	MARTHA SEARS	PERK TEST 4 BRMS 3.5 BATHS	25.00
1/20/2015	ZPERKTEST	GLEBE RD	IVEY, JEWEL HICKS	PERK TEST 2 BRMS 2 BATHS	25.00
01/23/2015	ZPERKTEST	1744 STEWART FARM RD	ELLINGTON FARMS LLC	RECERT EXIST SEPTIC 3 BRMS 2	25.00
01/23/2015	ZPERKTEST	LAKE LODGE RD SOUTH	POWELL, CHARLES E	PERK TEST I BRM I BATH	25.00
Permit Ty	pe ZPERKTEST	Total Permits 8		Fees Total	\$ 200.00
12/29/2014	ZRESADDITION	2170 TUNGSTEN MINE RD	EVANS, ANITA	PORCH W/ ROOF (8'X24')	60.00
01/12/2015	ZRESADDITION	255 B HARRISON LN	GUIN CONSTRUCTION CO: B	9 X 6 BATHROOM ADDITION	60.00
01/16/2015	ZRESADDITION	139 MAIN ST EAST	REBUILDING HOPE, INC.: B	4 X 16 RESIDENTIAL RAMP	
01/16/2015	ZRESADDITION	376 CHERRY LN	REBUILDING HOPE, INC.: B	4 X 16 RESIDENTIAL RAMP	
01/16/2015	ZRESADDITION	6850 NC 39 HWY NORTH	REBUILDING HOPE, INC.: B	4 X 14 RESIDENTIAL RAMP	
01/20/2015	ZRESADDITION	79 HOLLY CIR	TJ CONSTRUCTION OF HNSN,	13 X 21 TOP OVER EXIST DECK	60.00
Permit Ty	pe ZRESADDITION	<b>Total Permits</b> 6		Fees Total	\$ 180.00
01/06/2015	ZSFR	287 DICK FAINES RD	CURRIN ENTERPRISES, INC.: B	1999 28 X 48 DWMH 3 BRMS 2 BATHS	60.0
01/07/2015	ZSFR	1633 ROCK SPRING	CLAYTON HOMES -	2015 16 X 76 SWMH 3 BRMS 2 BATHS	60.0
01/12/2015	ZSFR	HAMILTON LN	CLAYTON HOMES OF	2015 32 X 70 DWMH	60.0
01/20/2015	ZSFR	GILLBURG RD	EATMON MOBIL HOME	1996 14 X 78 SWMH 2 BRMS	60.0
01/20/2015	ZSFR	ABBOTT RD	WALTER DEMBOWSKI	2009 14 X 66 SWMH 2 BRMS 2 BATHS	60.0
01/22/2015	ZSFR	133 GLENVIEW RD	AMAYA, LUIS C & HILDA	I STORY SFR, PORCH	60.0
Permit Ty	pe ZSFR	Total Permits 6		Fees Total	\$ 360.0

**Total Permits** 21

Fees Total \$ 800.00

1

# **Board of Adjustment**

(Conditional Use Permits, Variances and Appeals Report)

**Applicants for** 12/26/2014 to 01/25/2015

**Report Date** 01/26/2015

App #:L2015-0002 Entered: 01/23/2015 Type: CONDITIONAL USE

**Decision:** 

**Decision Date:** //

Applicant: SMITH MOORE LEATHERWOOD LLP Address: 434 FAYETTEVILLE ST STE 2800 RALEIGH, NC 27601

**Description:** Request to construct a large scale solar energy system off of Foster Road.

# **Building Permits Subtotal Report Sorted by PERMIT TYPE CODE**

Report for 12/26/2014 to 01/25/2015

ZonePro

Report Date 01/26/2015

ceport	IOF 12/26/2	014 10 01/25/2015				02/20/20	
Permit	Permit	Site Address	General Contractor	Owner Name	Project Scope	Permit Fee	Estimated Cost
DD	01/05/2015	969 PATTON CIR	TBA:	WRIGHT, EVELYN D	ADDING A HANDICAP RA	\$55.00	\$2,500.00
ADD	01/16/2015	139 MAIN ST EAST	REBUILDING HOPE, INC.:	DICKERSON, MARGARET R	4X16 RESD RAMP	\$55.00	\$300.00
ADD	01/16/2015	376 CHERRY LN	REBUILDING HOPE, INC.:	BOYD, JAMES E & GENEVA	4X16 RESD RAMP	\$55.00	\$300.00
ADD	01/16/2015	6850 NC 39 HWY NORTH	REBUILDING HOPE, INC.:	STEWARDSON, PARKS M & ROBERT	4X14 RES RAMP	\$55.00	\$300.00
ADD	01/20/2015	79 HOLLY CIR	TJ CONSTRUCTION OF HNSN, LLC:	HARRIS, WILLIAM DAVID	13 X 21 DECK ROOF	\$120.00	\$3,600.00
ADD	12/29/2014	2170 TUNGSTEN MINE RD	OWNER AS CONTRACTOR:	EVANS, ANITA	8X24 FRONT PORCH	\$55.00	\$2,200.00
ADD	01/12/2015	255 B HARRISON LN NORTH	GUIN CONSTRUCTION CO:	PIERCE, CHAPPELL D & CAROL	ADDING 9X6 BATHROOM	\$375.00	\$14,000.00
Permit 7	Type Code:	ADD Tota	al Permits:7	Fees Total: \$770.00	Estimated	Cost Total: \$23	,200.00
CU	12/31/2014	4730 NC 39 HWY SOUTH	OWNER AS CONTRACTOR:	MINA MINI MART	ADDING WALL	\$55.00	\$150.00
CU	01/07/2015	197 PARHAM RD	TBA:	KOUL, ANJALI & VIJAY	ADD WALL AND ELEC	\$110.00	\$900.00
Permit T	Type Code:	CII Total	al Permits: 2	Fees Total: \$165.00	Estimated	Cost Total: \$1,0	050.00
DEMO Permit 1	12/29/2014 <b>Type Code:</b>	230 KERR LAKE RD  Tots	OWNER AS CONTRACTOR:	MARTIN, TAMARA A  Fees Total: \$110.00	DEMO DWMH  Estimated	\$55.00 Cost Total: \$2,5	\$55.00 55 <b>5.00</b>
- Crime i		100	ar i crimora				
DWMH	01/06/2015	287 DICK FAINES RD	B & R MOBILE HOME SET-UP, INC.:	HANKS, EUGENE	1999 28 X 48 DWMH	\$255.00	\$46,800.00
OWMH	01/12/2015	HAMILTON LN	MIKE'S M.HM. MAINT. OF ROXBORO:	GREENWAY, LORENE	2015 32 X 70 DWMH	\$255.00	\$110,000.00
Permit T	Гуре Code:	DWMH Total	al Permits: 2	Fees Total: \$510.00	Estimated	Cost Total: \$15	6,800.00
FS	01/12/2015	285 VANCO MILL RD	T & R TRACTOR & TRAILER REPAIR	T & R TRACTOR & TRAILER REPAIR	STATE MANDATED F/S	\$55.00	\$55.00
FS	01/15/2015	296 VICKSBORO RD	H & W HEATING & AIR CONDITION	WIGGINS, DONNIE R,SR & CAROL	STATE MANDATED F/S	\$55.00	\$55.00
FS	01/20/2015	2840 US 158 BYPASS	COLLEGE STATION LLC	HARGROVE, RONALD E	STATE MANDATED F/S	\$55.00	\$55.00
S	12/31/2014	4730 NC 39 HWY SOUTH	OWNER AS CONTRACTOR:	MINA MINI MART	FS ALE CHECK	\$55.00	\$55.00
'S	01/21/2015	1551 DABNEY DR	PARAGE	CRAWLEY OIL COMPANY	F/S FOR ALE CHECK	\$55.00	\$55.00
rs	01/16/2015	489 FERN LN	DENISE HAWKINS	COOPER, DOUGLAS E & JOYCE	DAY CARE	\$95.00	\$95.00
rs	01/15/2015	3336 RALEIGH RD	RALEIGH ROAD OUTDOOR THEATER	KOPP, JAMES & MEGAN	STATE MANDATED F/S	\$55.00	\$55.00
FS	01/07/2015	3242 RALEIGH RD STE A	RANES HEATING & AIR	ABBOTT, KIMBERLY F & OTHERS	STATEMANDATED F/S	\$55.00	\$55.00

## **Building Permits Subtotal Report Sorted by PERMIT TYPE CODE**

## Report for 12/26/2014 to 01/25/2015

Report Date 01/26/2015

Permit <u>Evpe Code</u>	Permit Date	Site Address	General Contractor	Owner Name	Project Scope	Permit Fee	Estimated Cost
	01/23/2015	MAIN ST WEST	DENNIS REPAIRS & TOWING	PULLEY, LAWRENCE E & MARY	FIRE/SAFETY	\$110.00	\$55.00
Permit Ty	pe Code:	FS	Fotal Permits:9	Fees Total: \$590.00	Estimated	Cost Total: \$53	35.00
MISC 0	01/07/2015	190 LYNN HAVEN AVE	OWNER AS CONTRACTOR:	SNODDY, RICHARD G & RUTH	FIRE ASSESSMENT	\$55.00	\$55.00
MISC 1	12/29/2014	115 CLARK ST SOUTH	WILLIE HUNT	BUTLER, ANTHONY O	FIRE ASSESMENT	\$55.00	\$55.00
MISC 0	01/07/2015	214 WOODTRAIL WAY	OWNER AS CONTRACTOR:	LLOYD, ROBERT B & SARAH	ADDING INSULATION	\$50.00	\$1,800.00
Permit Ty	pe Code:	MISC	Fotal Permits:3	Fees Total: \$160.00	Estimated	l Cost Total: \$1,	910.00
REMODEL 0	01/21/2015	243 BURWELL AVE	PAULO M PIRES	NASCIMENTO, JOSE ALBERTO	RENOVATIONS	\$435.00	\$15,000.00
REMODEL 0	01/09/2015	482 FLEMINGTOWN LN	NOT REQUIRED	CHRISTIAN, JAMES O & VERA	FINISH UNFINISHED RM	\$410.00	\$40,000.00
		DEMODEL	Fotal Permits: 2	Fees Total: \$845.00	Estimated	Cost Total: \$55	5.000.00
Permit Ty	pe Code:	REMODEL	total i ciniis.2		Estillated	i Cost Totali que	
Permit Ty	pe Code:	REMODEL	iotai i ciniis.				
	o1/22/2015	133 GLENVIEW RD	OWNER AS CONTRACTOR:	AMAYA, LUIS C & HILDA	1 STORY SFD, PORCH	\$684.00	\$100,000.00
	01/22/2015	133 GLENVIEW RD			1 STORY SFD, PORCH		\$100,000.00
SFR 0 Permit Ty	01/22/2015 vpe Code:	133 GLENVIEW RD	OWNER AS CONTRACTOR:	AMAYA, LUIS C & HILDA	1 STORY SFD, PORCH	\$684.00	\$100,000.00
SFR 0 Permit Ty	01/22/2015 <b>Pe Code:</b> 01/06/2015	133 GLENVIEW RD SFR	OWNER AS CONTRACTOR:  Fotal Permits: 1	AMAYA, LUIS C & HILDA  Fees Total: \$684.00	1 STORY SFD, PORCH Estimated	\$684.00 l Cost Total:\$10	\$100,000.00 <b>00,000.00</b>
Permit Ty  SHINGLES 0 SHINGLES 0	01/22/2015 7pe Code: 01/06/2015 01/02/2015	133 GLENVIEW RD  SFR  20 PINEVIEW RD	OWNER AS CONTRACTOR:  Fotal Permits: 1  HARRIS ROOFING:	AMAYA, LUIS C & HILDA  Fees Total: \$684.00  KEETON, DONALD G & PHYLLIS	1 STORY SFD, PORCH  Estimated  REMOVE & REPLACE	\$684.00  1 Cost Total: \$10  \$65.00  \$65.00  \$65.00	\$100,000.00 <b>90,000.00</b> \$4,300.00 \$5,700.00 \$5,200.00
Permit Ty  SHINGLES 0 SHINGLES 0	01/22/2015 <b>Pre Code:</b> 01/06/2015 01/02/2015 01/20/2015	133 GLENVIEW RD  SFR  20 PINEVIEW RD  723 WINDER ST EAST	OWNER AS CONTRACTOR:  Fotal Permits: 1  HARRIS ROOFING: CRUZ ROOFING CO:	AMAYA, LUIS C & HILDA  Fees Total: \$684.00  KEETON, DONALD G & PHYLLIS WILLIAMS, DELORIS B	1 STORY SFD, PORCH  Estimated  REMOVE & REPLACE REMOVE & REPLACE REMOVE & REPLACE REMOVE & REPLACE	\$684.00  1 Cost Total: \$10  \$65.00  \$65.00  \$65.00	\$100,000.00 00,000.00 \$4,300.00 \$5,700.00 \$5,200.00 \$6,570.00
Permit Ty SHINGLES 0 SHINGLES 0 SHINGLES 0 SHINGLES 0	01/22/2015 /pe Code: 01/06/2015 01/02/2015 01/20/2015 01/20/2015	133 GLENVIEW RD  SFR  20 PINEVIEW RD  723 WINDER ST EAST 1545 POPLAR CREEK RD	OWNER AS CONTRACTOR:  Fotal Permits: 1  HARRIS ROOFING: CRUZ ROOFING CO: CORTEZ ROOFING:	AMAYA, LUIS C & HILDA  Fees Total: \$684.00  KEETON, DONALD G & PHYLLIS WILLIAMS, DELORIS B BALL, MICHAEL RANDOLPH	1 STORY SFD, PORCH  Estimated  REMOVE & REPLACE	\$684.00  1 Cost Total: \$10  \$65.00  \$65.00  \$65.00  \$65.00	\$100,000.00 <b>90,000.00</b> \$4,300.00 \$5,700.00 \$5,200.00 \$6,570.00 \$7,350.00
Permit Ty  SHINGLES 0 SHINGLES 0 SHINGLES 0 SHINGLES 0 SHINGLES 0	01/22/2015  Type Code: 01/06/2015 01/02/2015 01/20/2015 01/20/2015 01/05/2015	133 GLENVIEW RD  SFR  20 PINEVIEW RD  723 WINDER ST EAST 1545 POPLAR CREEK RD 2950 STEWART FARM RD 502 BEAVER DAM RD 106 QUAIL RIDGE DR	OWNER AS CONTRACTOR:  Fotal Permits: 1  HARRIS ROOFING: CRUZ ROOFING CO: CORTEZ ROOFING: CORTEZ ROOFING:	AMAYA, LUIS C & HILDA  Fees Total: \$684.00  KEETON, DONALD G & PHYLLIS WILLIAMS, DELORIS B BALL, MICHAEL RANDOLPH WRIGHT, HARTWELL WILSON & RUTH WOODARD, KENNETH R & LAURIE WHITE, W PHILLIP & CURTIS	1 STORY SFD, PORCH  Estimated  REMOVE & REPLACE	\$684.00  1 Cost Total: \$10  \$65.00  \$65.00  \$65.00  \$65.00  \$65.00	\$100,000.00 \$4,300.00 \$5,700.00 \$5,200.00 \$6,570.00 \$7,350.00 \$1,500.00
SFR 0 Permit Ty SHINGLES 0 SHINGLES 0 SHINGLES 0 SHINGLES 0 SHINGLES 0	01/22/2015  Type Code: 01/06/2015 01/02/2015 01/20/2015 01/20/2015 01/05/2015	133 GLENVIEW RD  SFR  20 PINEVIEW RD  723 WINDER ST EAST 1545 POPLAR CREEK RD 2950 STEWART FARM RD 502 BEAVER DAM RD 106 QUAIL RIDGE DR	OWNER AS CONTRACTOR:  Fotal Permits: 1  HARRIS ROOFING: CRUZ ROOFING CO: CORTEZ ROOFING: CORTEZ ROOFING: TUCKER'S CONSTRUCTION CO, LLC:	AMAYA, LUIS C & HILDA  Fees Total: \$684.00  KEETON, DONALD G & PHYLLIS WILLIAMS, DELORIS B BALL, MICHAEL RANDOLPH WRIGHT, HARTWELL WILSON & RUTH WOODARD, KENNETH R & LAURIE	1 STORY SFD, PORCH  Estimated  REMOVE & REPLACE	\$684.00  1 Cost Total: \$10  \$65.00  \$65.00  \$65.00  \$65.00	\$100,000.00 \$4,300.00 \$5,700.00 \$5,200.00 \$6,570.00 \$7,350.00 \$1,500.00
SFR 0 Permit Ty SHINGLES 0 SHINGLES 0 SHINGLES 0 SHINGLES 0 SHINGLES 0 SHINGLES 0	01/22/2015  Type Code: 01/06/2015 01/02/2015 01/20/2015 01/20/2015 01/05/2015	133 GLENVIEW RD  SFR  20 PINEVIEW RD  723 WINDER ST EAST 1545 POPLAR CREEK RD 2950 STEWART FARM RD 502 BEAVER DAM RD 106 QUAIL RIDGE DR	OWNER AS CONTRACTOR:  Fotal Permits: 1  HARRIS ROOFING: CRUZ ROOFING CO: CORTEZ ROOFING: TUCKER'S CONSTRUCTION CO, LLC: HARRIS & SON HOME REPAIR:  Fotal Permits: 6	AMAYA, LUIS C & HILDA  Fees Total: \$684.00  KEETON, DONALD G & PHYLLIS WILLIAMS, DELORIS B BALL, MICHAEL RANDOLPH WRIGHT, HARTWELL WILSON & RUTH WOODARD, KENNETH R & LAURIE WHITE, W PHILLIP & CURTIS	1 STORY SFD, PORCH  Estimated  REMOVE & REPLACE	\$684.00  1 Cost Total: \$10  \$65.00  \$65.00  \$65.00  \$65.00  \$65.00	\$100,000.00 \$4,300.00 \$5,700.00 \$5,200.00 \$6,570.00 \$7,350.00 \$1,500.00
SFR 0 Permit Ty SHINGLES 0 SHINGLES 0 SHINGLES 0 SHINGLES 0 SHINGLES 0 Permit Ty	01/22/2015  //pe Code:  01/06/2015  01/02/2015  01/20/2015  01/20/2015  01/05/2015  01/16/2015  //pe Code:	133 GLENVIEW RD  SFR  20 PINEVIEW RD  723 WINDER ST EAST 1545 POPLAR CREEK RD 2950 STEWART FARM RD 502 BEAVER DAM RD 106 QUAIL RIDGE DR  SHINGLES	OWNER AS CONTRACTOR:  Fotal Permits: 1  HARRIS ROOFING: CRUZ ROOFING CO: CORTEZ ROOFING: TUCKER'S CONSTRUCTION CO, LLC: HARRIS & SON HOME REPAIR:  Fotal Permits: 6	AMAYA, LUIS C & HILDA  Fees Total: \$684.00  KEETON, DONALD G & PHYLLIS WILLIAMS, DELORIS B BALL, MICHAEL RANDOLPH WRIGHT, HARTWELL WILSON & RUTH WOODARD, KENNETH R & LAURIE WHITE, W PHILLIP & CURTIS  Fees Total: \$390.00	REMOVE & REPLACE	\$684.00  I Cost Total: \$10  \$65.00  \$65.00  \$65.00  \$65.00  \$65.00  \$1 Cost Total: \$30	\$100,000.00  00,000.00  \$4,300.00  \$5,700.00  \$5,200.00  \$7,350.00  \$1,500.00

# **Building Permits Subtotal Report Sorted by PERMIT TYPE CODE**

Report for 12/26/2014 to 01/25/2015

**Total Permits Issued: 37** 

Report Date 01/26/2015

Permit Permit Type Code Date	Site Address	General Contractor	Owner Name	Project Scope	Permit Fee	Estimated  Cost	
Permit Type Code: SWMH	SWMH Total Permits:3		Fees Total: \$575.00	Estimated Cost Total: \$118,000.00			

Total Fees Paid:\$4,799.00

**Total Estimated Cost\$489,670** 

## Combo Permits Summary Report Sorted by Source

**Report Date** 01/26/2015

**Report for** 12/26/2014 **to** 01/25/2015

report i	01 12/20/	2014 <b>to</b> 01/23/201.	5			Report Dat	0112012	.015
Permit Catagory	Permit Date	Permit Type	Site Location	Contractor Name	Owner Name	Project Scope	Permit Fee	Estimated Cost
lectrical	12/29/2014	ELECMIN	490 PARROTT RD	TRIANGLE ELECTRIC GROUP INC:	NUTT, JAMES N & KATHRYN	INSTALL 20 KW GENERA	\$55	\$8,500
lectrical	12/29/2014	RE-CONT INSPECTION	723 JULIA ST	SHANEE HARRIS	LEE, JO ANNE T	RECONNECT POWER	\$55	\$55
lectrical	12/30/2014	ELECMIN	2020 FERNWOOD WAY	THOMAS B HARRIS ELECTRICAL:	NORWOOD, RICHARD H.JR & JOAN	INSTALL 20KW GENERAT	\$55	\$500
Electrical	01/05/2015	ELECMIN	575 HORNER ST	S.F. BRANCH ELECTRIC:	UNITED FAITH WAY OF THE CROSS	REPAIR SERVICE	\$55	\$250
Electrical	01/07/2015	ELECMIN	566 RUIN CREEK RD	CHAMPION WUTHRICH ELE INC:	MARIA PARHAM HOSPITAL	REPLACE CHILLER	\$2,881	\$1,170,000
lectrical	01/07/2015	ELECMIN	190 LYNN HAVEN AVE	WALTER RILEY SMITH:	SNODDY, RICHARD G & RUTH	REPAIR METER	\$0	\$500
Electrical	01/09/2015	ELECMIN	12079 NC 39 HWY NORTH	JEFF BUCHANAN ELECTRIC SERVICE;	FEDUCCIA, OLIVIA TAYLOR	INSTALL GENERATOR	\$55	\$2,000
Electrical	01/09/2015	RE-CONT INSPECTION	1654 GARNETT ST NORTH	JEFF BUCHANAN ELECTRIC SERVICE:	RCG HENDERSON, LLC	POWER CONNECTION	\$55	\$100
lectrical	01/12/2015	RE-CONT INSPECTION	518 THOMAS ST	OWNER AS CONTRACTOR:	DAVIS, GLORIA ANN	POWER CONNECT	\$55	\$55
Electrical	01/14/2015	RE-CONT INSPECTION	100 MEADOW CT	OWNER AS CONTRACTOR;	DICKERSON, DANNY L	RECONNECT POWER	\$55	\$55
lectrical	01/15/2015	ELECMIN	394 ZEB ROBINSON RD	AHNER SECURITY, INC.	CJ LAND COMPANY LLC	ADDING TO EXIST ALAR	\$55	\$650
lectrical	01/20/2015	ELECMIN	115 CLARK ST SOUTH	H R EATON ELECTRIC CO.	BUTLER, ANTHONY O	FIRE DAMAGE	\$55	\$1,000
lectrical	01/20/2015	ELECMIN	5678 NC 39 HWY SOUTH	BREEDLOVE ELECTRIC, INC:	HOYLE, JIMMY W & VIOLET	INSTALL TRANSFER SW	\$55	\$7,915
lectrical	01/21/2015	RE-CONT INSPECTION	302 SHANK ST SOUTH	OWNER AS CONTRACTOR:	WELSH, RICHARD W	POWER CONNECTION	\$55	\$55
lectrical	01/22/2015	RE-CONT INSPECTION	186 ROSS AVE	OWNER AS CONTRACTOR:	THOMAS, QUINTINA MARIE	POWER CONNECT	\$55	\$55
lectrical	01/23/2015	ELECMIN	2481 BULLOCKSVILLE PARK RD	BITTING ELECTRIC INC:	BULLOCK, JAMES A & RUTH	INSTALL GENERATOR	\$55	\$2,500
lectrica	l Permits	Issued 16	F	ees Total \$3,651.00	Estimated Cost To	\$1,194,190.00		
1echanical	12/29/2014	MECHMIN	815 EASTSIDE DR	LARRY MEDLIN SERVICES, INC:	BULLOCK, TOWYNA & REBA	HVAC CHANGE OUT	\$55	\$3,300
lechanical	12/30/2014	MECHMIN	300 CAROLINA WOODS DR	COMFORT MASTER INC.:	BISMARCK, LLC	HVAC CHANGE OUT	\$55	\$6,559
1echanical	01/02/2015	MECHMIN	165 LYNN HAVEN AVE	LARRY'S SERVICE COMPANY;	SNODDY, RICHARD	HVAC CHANGE OUT	\$55	\$3,655
1echanical	01/05/2015	MECHMIN	2020 FERNWOOD WAY	LARRY'S SERVICE COMPANY;	NORWOOD, RICHARD H.JR & JOAN	GAS LINE	\$55	\$350
lechanical	01/05/2015	MECHMIN	616 ABBOTT RD	DALE'S HEATING, COOLING & REFRI:	HOPE, JAMES T & ELSIE	CHANGE OUT	\$55	\$4,160
1echanical	01/05/2015	MECHMIN	198 DAFFODIL DR	LARRY'S SERVICE COMPANY:	DAVIS, LITTLEBET M	CHANGE OUT	\$55	\$3,500
lechanical	01/08/2015	MECHMIN	131 FARMINGTON LN	CASEY SERVICES HVAC, INC:	GREGORY, ALONZA L & FELICIA	HVAC CHANGE OUT	\$55	\$5,011
ZonePro					Page 1			

## Combo Permits Summary Report Sorted by Source

**Report for** 12/26/2014 **to** 01/25/2015

**Report Date** 01/26/2015

Permit Per Catagory D	rmit Permit Pate Type	Site Location	Contractor Name	Owner Name	Project Scope	Permit Fee	Estimated Cost
Mechanical 01/12/	/2015 MECHMIN	1270 OAKRIDGE AVE	LARRY'S SERVICE COMPANY:	ELLIS, ANN M	HVAC CHANGE OUT	\$55	\$4,585
Mechanical 01/14/	/2015 MECHMIN	1720 US I HWY SOUTH	LARRY'S SERVICE COMPANY:	CAMERON, DELORES	HVAC CHANGEOUT	\$55	\$3,200
Mechanical 01/16/	/2015 MECHMIN	126 PARROTT RD	CAROLINA COOLING & HEATING:	LANCASTER, HELEN F	HVAC CHANGE OUT	\$55	\$4,700
Mechanical 01/20/	/2015 MECHMIN	1702 OAKDALE CIR	LARRY'S SERVICE COMPANY:	ADCOCK, PATRICIA B	HVAC CHANGE OUT	\$55	\$3,200
Mechanical 01/20/	/2015 MECHMIN	181 WILLOW OAK DR	LARRY'S SERVICE COMPANY:	ROBERSON, DONALD & CONSTANCE	HVAC CHANGE OUT	\$55	\$4,585
Mechanical 01/20/	/2015 MECHMIN	136 PARKER ST WEST - A	LARRY'S SERVICE COMPANY:	HILL, DARRELL J & PATRICIA	HVAC CHANGE OUT	\$55	\$3,715
Mechanical 01/20/	/2015 MECHMIN	1924 FRANCIS AVE	OWNER AS CONTRACTOR:	HENANDEZ-SALAS, VIRGILIO& VALAZ	HVAC CHANGE OUT	\$55	\$3,000
Mechanical 01/22/	/2015 MECHMIN	510 DABNEY DR	LARRY'S SERVICE COMPANY:	WATKINS DEV CO	HEAT PUMP	\$100	\$5,785
Mechanical 01/22/	/2015 MECHMIN	1702 WILLOW LN	A R E MECHANICAL, LLC:	DAVIS, MARY R	HVAC CHANGE OUT	\$55	\$2,150
Mechanical 01/22/	/2015 REFGERATION	2840 US 158 BYPASS	LARRY'S SERVICE COMPANY:	HARGROVE, RONALD E	RPL COOLER	\$103	\$4,250
Mechanical 01/22/	/2015 MECHMIN	644 VICKSBORO RD	LARRY'S SERVICE COMPANY;	WILLIAMS, ANGELA P	HVAC CHANGE OUT	\$55	\$3,925
Mechanical F	Permits Issued 18	F	ees Total \$1,083.00	Estimated Cost Tota	\$69,630.00		
Plumbing 12/29/	/2014 PLUBMIN	622 CORBITT RD	BOWDEN'S PLUMBING:	WW PROPERTIES & RENTALS, LLC	ADD 3 SHOWER BOWLS	\$55	\$1,000
Plumbing 12/30/	/2014 PLUBMIN	207 PERRY ST	PUBLIC SERVICE COMPANY OF NORT:	SCRUGGS, SAMANTHA	GAS PIPING	\$55	\$800
Plumbing 01/21/	/2015 PLUBMIN	800 ARROW ST	PUBLIC SERVICE COMPANY OF NORT:	NEWMAN, THOMAS R & MARTHA	GAS PIPING	\$55	\$800
Plumbing 01/21/	/2015 PLUBVCWD	55 BROOKHAVEN PL	TBA:	WATSON, DANIEL	VCWD WATER LINES	\$50	\$500
Plumbing 01/22/	/2015 PLUBMIN	411 EAGLE CT	WATKINS PLUMBING & PIPING:	WATKINS, MILTON G & BARBARA	RENOVATIONS	\$55	\$4,000
Plumbing 01/23/	/2015 PLUBMIN	916 BUCKHORN ST	REBATH OF THE TRIANGLE:	HEDRICK, LAURA H & CARLJ	TUB TO SHOWER	\$55	\$11,422
Plumbing 01/23/	/2015 PLUBVCWD	1103 WARRENTON RD	TBA:	RIGHTER, KARL D & JILL M	VCWD WATER LINE	\$50	\$375
Plumbing Po	ermits Issued 7	F	ees Total \$375.00	Estimated Cost Tota	\$18,897.00		

**Fees Total** 

\$5,109.00

Page 2

\$1,282,717.00

**Estimated Cost Total** 

**Permits Issued** 

41

# **Water Tap Report**

Report for 1	2/26/2014 to	01/25/2015				Report Date 01/26	6/2015
Notification Number	Notification Date	Notification Type	Property Parcel Number	Property Location	Owner Name	Type of Tap	Tap Fee
U2015-0048	01/20/20	WATER TAP	0401 04011	GLEBE RD	IVEY, JEWEL HICKS	WATER TAP	\$125
				Summary			
Notificatio	ns Issued:	1		<u> </u>	Water	Tap Fees Total: \$12	5.00

#### **Recreation/Parks**

### December 2014

### **Recreation Program Summary**

### A. RECREATION PROGRAM DIVISION

## **Youth Athletics**

- Youth/Teen Basketball program has 28 teams for 2014/2015 season, 19 teams has sponsors.
- Youth/Teen Basketball program has implement background checks for all coaches and volunteers.

SPORT	GAMES	PRACTICES	SPECTATOR HOURS	PARTICIPANT HOURS	COACHES MEETINGS	NUMBER OF PLAYERS
Basketball	0	170	3440	2550		224

## **Adult Athletics**

No Adult athletic programs were budgeted for 2013/14.

## **Recreation Programs**

- Golden Age Club- conducted 3 meetings of the Golden Age Club with a total monthly attendance of 27 members. This included a trip to Southern Supreme Gourmet Specialties in Bear Creek.
- Visually Impaired Program (VIP) this program works with visually impaired citizens and volunteers, and provided recreational activities including a support meeting, bingo, and a trip to the State Farmer's Market in Raleigh with a total monthly membership of 21.
- Special Olympics –Started the Basketball Season and held 2 basketball practices for 15 athletes. Held a committee meeting to plan the upcoming Polar Plunge and plan for a dance for the athletes. Attended an online webinar for Local Coordinators.
- Recreation Program Supervisor (Julie Allred) attended a planning meeting for the 2015 Region K Senior Games.

## **Aycock Recreation Center**

## **Aquatics**

- Water Aerobics Class was held 23 times with a total of 198 participants.
- A total of 3 rentals were scheduled with 3 hours of usage and 45 participants.
- Practice was scheduled for 7 swim team 40 times with 636 participants and 53 hours of usage.
- Aycock SOK was held 5 times with 38 participants and 5 hours of usage.
- Swim meets were hosted at the Aycock Pool 3 times with Northern Vance hosting, 12 teams were in attendance with 302 participants and 12 hours of usage. Recreation Center
- The Aycock Recreation Department is helping the city, county and Vance County Schools start an employee wellness program. The Aycock Recreation Department is providing free memberships to all city and county employees. There were a total of 17 registered city members and 51 registered county members for the month of December. There were a total of 65 Vance County School employees registered for the month of December.
  - TOWN (Taking off Weight Now) group meets on Friday mornings with a total of 60 participants for the month.
  - Scheduled 2 Facility rentals for a total of 4 hours of usage and a total of 60 participants
  - Scheduled 11 community/non-profit meeting for a total 28 of hours of usage and a total of 200 participants.
  - Vance Granville Basketball scheduled 2 facility rentals for a total of 8 hours and a total of 100 participants.
  - Vance Charter Basketball scheduled 11 facility rentals for a total of 22 hrs. and a total of 420 participants.
  - Total of 1208 citizens visited/used the Center for the month (Excludes numbers for rentals/meetings/classes, aquatics events, and youth athletics)
  - The City's Christmas Party was held at the Aycock Recreation Center. Around 225 people attended the event.

### **Special Events**

• The Henderson-Vance Recreation and Parks Department held its annual Cookies and Milk with Santa event on Saturday December 13th, 2014. Character Antics

helped sponsor the event by taking pictures and providing Santa. The Aycock Recreation Center was decorated with Christmas trees, wrapped packages, reindeer, and mounds of snow. Approximately 250 children of all ages came to the festive event. The refreshments included cookies, milk and juice, most of which was generously donated by Wal-Mart and TOWN. The kids enjoyed coloring their own Christmas tree ornament and handing out with Santa.

 Psychological Intervention for Bereaved children, youth, and family seminar was held on Monday December 15, 2014 at the Aycock recreation Center from 9:30-12:30. The presenter was Tonya Armstrong, PhD,M.T.S from The Armstrong Center of Hope in Durham, NC, this training was offered free to Recreation and Parks employees.

## **Community Engagement:**

 Recreation and Parks Department staff (Donna Sterns, Lauren Newlin, Crystal Allen, Greg Kelly, Shantel Hargrove, and Kendrick Vann) participated in Henderson Parade on Sunday December 7, 2014. The department utilized teen courts and programming participants riding in the Christmas Parade. 17 youth/teens and 3 parent volunteers participated in this event.

### **B. YOUTH SERVICES DIVISION**

## Community Service/Restitution

- There was one new admission and two successful terminations for December.
- Aycock Recreation Center and Old Aycock Gym were the work sites used for youth completing community service hours.

## **Conflict Management Services**

• New Hope Elementary School Girls Group enjoyed having pizza and doing a Christmas Wreath Project.

## Teen Court

• One youth successfully completed his Anger Management classes in December. There are two pending referrals for services to start in January.

### COMMUNITY INVOLVEMENT/TRAINING

- Numerous community board participation by staff: United Way, Safe Kids, System of Care Five County Community Collaborative, Boys & Girls Club, Juvenile Crime Prevention Council and Vance Gang Awareness Partnership, etc.
- Youth Services Program Manager (Donna Stern) completed six hours of training Criticism & Discipline Skills for Managers and Supervisors on December 5 in Raleigh.
- Youth Services Program Manager (Donna Stern) coordinated the Psychological Interventions for Bereaved Children, Youth & Families workshop sponsored by the Five

- County SOC Community Collaborative on December 15, 2014 at Aycock Recreation Center. This is also referenced in the Recreation Center section of this report.
- Youth Services Program Manager (Donna Stern) as the City United Way Campaign Leader, finalized campaign and held drawings for the incentives at the Employee Appreciation Luncheon held on December 12 at Aycock Recreation Center.

as of December 2014
(50% of the year complete)

Expense	Budgeted 2014-2015	Spent Jul-14	Spent Aug-14	Spent Sep-14	Spent Oct-14		Spent Nov-14	Spent Dec-14		Spent To Date	% Spent YTD	% Spent 13/14 YTD
DSS All Departments	\$ 11,073,265	\$ 568,486	\$ 846,999	\$ 861,709	\$ 857,800	\$	824,752	\$ 973,751	\$	4,933,497	44.6%	43.2%
Revenues All Departments	\$ 7,647,604	\$ 436,177	\$ 722,191	\$ 648,759	\$ 572,147	\$	563,024	\$ 635,385	\$	3,577,683	46.8%	46.4%
County Funding	\$ 3,425,661	\$ 132,309	\$ 124,808	\$ 212,950	\$ 285,654	\$	261,728	\$ 338,365	\$	1,355,814	39.6%	44.3%
		-		_			-			_		
Senior Center												
All Departments	\$ 827,526	\$ 53,957	\$ 60,699	\$ 60,667	\$ 63,498	\$	60,546	\$ 60,531	\$	359,898	43.5%	42.1%
Revenues All Departments	\$ 377,250	\$ 58,437	\$ 31,043	\$ 2,670	\$ 63,935	\$	1,209	\$ 63,359	\$	220,655	58.5%	45.3%
County Funding	\$ 450,276	\$ (4,480)	\$ 29,656	\$ 57,997	\$ (438)	\$	59,336	\$ (2,828)	\$	139,243	30.9%	39.7%
				 	 	-  -		-	_	-	-	

## PERSONNEL REPORT January 22, 2014

### New Hires:

• Cynthia Freeman has been appointed as a Processing Assistant IV in the Support Team/Reception Unit effective January 5, 2015.

### **Promotions:**

• Amanda Hicks has been appointed as an Income Maintenance Supervisor in the Support Services Unit effective January 5, 2015. Ms. Hicks had previously served in that unit as the Medicaid Transportation Coordinator.

## **Resignations:**

None

## **Vacant Positions:**

- SW III, Foster Care/Adoptions Unit (Toni Richardson)
- IM Supervisor II, Adult Services Unit, reposting (Linnoya Williams-Royster)
- IMC II, Food and Nutrition Unit (Crystal Reeder)
- SW Supervisor III, CPS Unit (Meredith Houchins)
- IM Tech, Family & Children's Medicaid Unit (Tonyetta Jones), new hire pending.
- Processing Assistant V, Child Support Unit (Susan Solomon), new hire pending.

# Food and Nutrition Statistics FY 2014-2015

FY 2014-2015	JULY	AUG	SEP	OCT	NOV	DEC	JAN	FEB	MAR	APR	MAY
Age 0-5	2,211	2,122	2,162	2,243	2,243	2,072					
Age 6-11	2,174	2,020	2,095	2,163	2,159	1,996					
Age 12-15	1,250	1,191	1,197	1,267	1,286	1,171				ļ	
Ages 16-17	496	460	479	508	516						
Ages 18-20	637	593	612	640	644	581				ļ	
Ages 21-30	2,386	2,240	2,273	2,399	2,402	2,178				ļ	
Ages 31-40	1,679	1,603	1,638	1,723	1,725	1,609				ļ	
Ages 41-50	1,553	1,499	1,534	1,586	1,576	1,453	<u></u>				
Ages 51-60	1,366	1,333	1,343	1,385	1,377	1,305					
Ages 60 and over	1,360	1,330	1,364	1,398	1,392	1,359					
New Applications	239	357	374	403	325	371					
Completed Applications		338	396	407	325	380					
Recertifications	1,019	1,103	1,174	1,105	1,100	1,205					
Average number of days to											
complete applications	14	12		14	12	13					88
Benefit Accuracy	100%	100%	100%	100%	100%	100%					
Total number of cases	7,835	7,835	7,848	7,901	7,859	7,822					
Total number of											
participants (individuals)	15,381	15,381	15,394	15,449	15,409	15,295					
FNS Benefits Issued	\$1,826,929	\$1,826,929	\$1,830,940	\$1,910,530	\$1,905,727	\$1,876,763			1		

# Food and Nutrition Goals FY 2014-2015

FY 2014-2015	JULY	AUG	SEP	OCT	NOV	DEC	JAN	FEB	MAR	APR	MAY	JUNE
By 6/30/15, the monthly												
accuracy rate for FNS												
payments will average 90%	100%	100%	100%	100%	100%	100%						
By 6/30/15, 100% of	72											<u> </u>
emergency applications will												
be processed within the 7												
day time frame.	100%	100%	100%	100%	100%	100%	-					
By 6/30/15, 97% of normal									*1			
applications will be												1
processed within the 30 day												
time frame.	100%	100%	98.77%	100%	100%	100%						
By 6/30/15, the average												
processing time for each												
normal application will be										ļ		
15 days.	14	12	12	14	12	13				<u> </u>		
By 6/30/15, senior												
participation in the FNS												
program will increase by												
2%.		-2.20%	0.29%	2.70%	2.35%							

# Family and Children Medicaid Statistics FY 2014-2015

FY 2014-2015	JULY	AUG	SEP	ОСТ	NOV	DEC	JAN	FEB	MAR	APR	MAY	JUNE
Total number of applications					-							
taken.	127	116	116	109	297	294						
Total number of applications												
processed		108			66	66						
Total number of						:						
recertifications processed	768		567	1,417								
Total number of cases.	6,466	6,420	6,385	7,718	12,540	13,022						
Total number of recipients												
(individuals) receiving											1	
benefits	9,749	10,918	11,012	10,929	13,864	15,412						
Total number of individuals 0	-											
21 receiving benefits.	4,516	7,484	7,662	8,957	8,760	9,272						ļ
Total number of individuals				N-42.								
22 and over receiving												
benefits.	1,950	3,434	3,390	1,972	4,067	6,140						
Average processing time in												
days										ļ	<del>                                     </del>	
Processing times are not												
available. Statistics for												
November are a combination	1											
of F&C and Adult MA												
except for individual 0-21.										-	-	
								-				
									<u> </u>	-		-
											+	
				<u> </u>		1						

# Family and Children Medicaid Goals FY 2014-2015

FY 2014-2015	JULY	AUG	SEP	OCT	NOV	DEC	JAN	FEB	MAR	APR	MAY	JUNE
By 6/30/15, the average												
processing time per						İ		1				
application will not exceed	}	}										
45 days.		97.90%		100%								
By 6/30/15, 90% of all												
applications will be												
completed on time.		ĺ										
By 6/30/15, 95% of all												
recertifications will be								:				
completed on time.		98%	97.00%	99%								
By 6/30/15, all staff members		Į										
working on the application												ľ
team will be able to process a					:							
MAGI application.	2	5	5	6	6	7			Pa .			
* Number of applications and												
recertifications processing												
times for both are not												
available.			N.									

# Adult Medicaid Statistics FY 2014-2015

FY 2014-2015	JULY	AUG	SEP	OCT	NOV	DEC	JAN	FEB	MAR	APR	MAY	JUNE
Total number of applications												
taken.	103	75	113	74	297	294						P
Total number of applications												
processed	87	237	237	47	66	66						
Total number of reviews												
processed	199	212	208	169	206	294						
Total number of												
recipients(individuals)												
receiving benefits	4,809	4,597	4,671	4,620	13,864	13,022						
Average processing time in												
days	57	70	74	32								
*Processing times are not												
available.Statistics for					:							
December are a combination												
of Adult MA and F&C MA.												
			-									
	=											
									<u></u>		1	

## Adult Medicaid Goals FY 2014-2015

FY 2014-2015	JULY	AUG	SEP	OCT	NOV	DEC	JAN	FEB	MAR	APR	MAY	JUNE
By 6/30/15, the average												
processing time per												
application will not exceed												
65 days.		97.70%		100%	100%							
By 6/30/15, 90% of all												
applications will be												
completed on time.		62.40%		83%	100%							
By 6/30/15, 95% of SA												
applications will be												
completed on time.	100%	100%	100%	100%	100%	100%						
By 6/30/15, the approval												
accuracy rate will be 90% or										-		
more.								ļ				
By 6/30/15, 95% of all										ļ		
reviews will be completed												
timely.		99.50%	97.60%	97%	100%	28%						
	2.											
By 6/30/15, all staff members									27			
on the applications team will												
be able to process an Adult												
Medicaid application.	4	4	5	5	5	6						

# **Support Services Statistics FY 2014-2015**

FY 2014-2015	JULY	AUG	SEP	ОСТ	NOV	DEC	JAN	FEB	MAR	APR	MAY	JUNE
Total number of Spanish												
Interpreting units	179	177	188	61	124	144				<u> </u>		
Number of Spanish												
Interpreting units-Adult												
Services	2	5	8	1	0	2						
Number of Spanish												
Interpreting units-Child												
Support	10	8	11	0	8	9					<u> </u>	
Number of Spanish												
Interpreting units-Children's												
Services	7	3	8	0	1	10						
Number of Spanish									90			
Interpreting units-Food and												
Nutrition	91	74	67	22	44	47			_			
Number of Spanish												
Interpreting units-Emergency												
Assistance	2	3	0	1	0	4						
Number of Spanish												
Interpreting units-Medicaid	64	75	78	21	63	55						
Number of Spanish												
Interpreting units-Senior								i.				
Center	0	0	0	0	0	2						
Number of Spanish												
Interpreting units-Work First	3	4	3	1	8	12						
Number of Spanish												
Interpreting units-									21	Ì		
Transportation	0	1	11	1	0	1						
Number of Spanish											-	
Interpreting units-Daycare	0	1	0	0	0	2						<u> </u>
Number of forms translated		2	8	2	10	11						

# **Services Support Statistics FY 2014-2015**

FY 2014-2015	JULY	AUG	SEP	OCT	NOV	DEC	JAN	FEB	MAR	APR	MAY	JUNE
Total number of clients who												
received Medicaid												
Transportation Services	521	539	578	508	464	499				Ì		
Total number of Program												
Integrity referrals evaluated												
timely.	100%	100%	100%	100%	100%	100%			12			
Total number of Clients												
coming to DSS (Ruin Creek)	2,391	2,267	2,593	2,454	2,226	2,377						
Clients (FNS)	239	266	244	268	203	207						
Clients (Family and Children												
Medicaid)	127	116	116	109	93	114						
Clients (Adult Medicaid)	88	75	91	74	69	85						
Clients (Special Assistance												
and Long Term Care)	6	10	6	14	4	16						
Clients (Federal Marketplace						C						
ACA)	1	0	3	0	35							
Clients (Work First)	28	27	33	24	46	42						
Clients (LIS Electronic												
Applications)	8	8	16	11	2	2						
Drop Box Mail (units)	1,120	919	935	1,017	943	1,086			E .			
Drop Off Mail (units)	964	949	944	1,108	951	1,167						
Applications given out (units)	69	107	66	64	65	68						
FNS recertifications given												
out (units)	110	106	100	104	65	104						
Fishing Licenses given out		-										
(units)	57	57	29	38	28	2						
									1			ļ
										<u> </u>		

Child Support Services Statistics FY 2014-2015

	P200700-2-200-200	Т		a Suppo			1		T		· · · · · · · · · · · · · · · · · · ·	
FY 2014-2015	JULY	AUG	SEP	OCT	NOV	DEC	JAN	FEB	MAR	APR	MAY	JUNE
Total number of cases										*		
open in ACTS												
(established or not)	3,518	3,505	3,475	3,463	3,462	3,448						
Total number of cases			_									
above that are in												
enforcement (current												
orders)	3,220	3,203	3,185	3,186	3,183	3,167						
Total number in						· _						
establishment	269	266	257	240	240	238						
Total number in												
locate status	288	292	281	271	249	237						
Total number in need												
of paternity					ı							
establishment	59	49	56	59	59	58						
Actual Collections	\$413,326	\$407,510	\$415,916	\$423,286	\$386,588	\$428,878						
Incentive Dollars												
Collected	\$0.00	\$0.00	\$335.00	\$6,777.00	\$6,777.00	\$6,777.00						
												6

# Work First Employment Services Statistics FY 2014-2015

FY 2014-2015	JULY	AUG	SEP	OCT	NOV	DEC	JAN	FEB	MAR	APR	MAY
Total number of Work First											
open cases	124	102	133	145	123	130					
Total number of new Work							1 	İ			
First assessments completed	138	101	132	130	101	89					<u> </u>
Total number of Work First											
clients entering employment	23	17	25	27	28	12					ļ
Total number of Work First											
Emergency Assistance											
applications	57	71	54	44	26	39					
Total Work First Emergency											
Assistance spending	\$10,260.40	\$10,406.57	\$8,353.39	\$6,234.48	\$1,733.79	\$3,492.76					
Total number of Crisis											
Intervention Program (CIP)											
applications	182	93	89		383	312					
Total CIP spending	\$28,564.82	\$12,237.72	\$11,997.47	\$4,312.54	\$70,529.49	\$47,139.75					
Total number of Low Income											
Energy Assistance Program					l	!					
(LIEAP) applications	0	0	0	0	0	631					
Total LIEAP spending	\$0.00	\$0.00	\$0.00	\$0.00	\$0.00	\$151,100.00					
Total number of Wake Round											
Up, Energy Neighbor, and											
General Assistance											
applications	22	23	20	17	14	18					
Total Spending in categories											
above.	\$1,509.56	\$2,572.84	\$2,175.33	\$1,625.63	\$1,731.62	\$1,337.61					
Total number of families											
utilizing child care subsidies	309	302	292	276	298						
Total number of children	1 1 1										
served	546	543	502	486	524	568					
Total number of children on											
the Wait List	252	295	343	346	0	35				_[	

# Work First Employment Services Goals FY 2014 -2015

FY 2014-2015	JULY	AUG	SEP	OCT	NOV	DEC	JAN	FEB	MAR	APR	MAY
At least 100 Work First											
clients will enter employment											
this fiscal year.	23	17	25	27	28	12					
At least 50% of the clients											
above will work full-time and	1	1.									
earn more than \$8.50 per	ļ										
hour.	56.50%	47.06%	28%	37%	47%	58.40%				ļ	
At least 50% of the clients											
who complete the STEPS		,									
program will gain											
employment.	40%	50%	50%	0%	67%	0%					
Maintain a 50% Work First											
participation rate 12/12											
months.	71.40%	85.71%	100%	100%							
Social Workers will provide											
referrals to at least 85% of the	1										
clients who go through an	:										
assessment.	53.60%	106.90%	87.77%	107%	116%	104.50%					
Staff members will process											
Emergency Service											
applications within a 48 hour											
time frame 97% of the time.	98.35%	98.92%	96.70%	96%	100%	99.40%					

# Work First (Cash) Statistics FY 2014-2015

FY 2014-2015	JULY	AUG	SEP	OCT	NOV	DEC	JAN	FEB	MAR	APR	MAY	JUNE
Total number of Work First												
clients receiving cash benefits	246	222	230	235	252	244				}		
Benefit Diversion cases												
(short-term assistance)	78	58	66	62	77	81						
Child-Only cases (must meet												
child well-being goals)	141	145	136	145	137	135				l		
Payment II cases (persons in												
WF who must meet monthly												
performance goals)	27	19	28	28	38	28						
Total number of new												
applications	28	27	34	39	45	43						
Total number of reviews												
completed	22	13	11	24	8	8						
Average processing time in												
days	. 7	7	8	7	7	7						
									- 5			
								, and the second				I

# Work First (Cash) Goals FY 2014 -2015

FY 2014-2015	JULY	AUG	SEP	ОСТ	NOV	DEC	JAN	FEB	MAR	APR	MAY	JUNE
By 6/30/15, 98% of all applications will be processed within the 45 day												
time-frame.	100%	100%	100%	100.00%	100%	100%					l	
By 6/30/15, 97% of all reviews will be processed within the 45 day time-frame.	100%	100%	100%	100%	100%	100%						
By 6/30/15, 100% of the staff members in the Universal Training Team will know how to take a WF application and process a review.												
	1	1	1	1	1	1						ļ

# Foster Care/Adoption/Licensing Statistics FY 2014-2015

FY 2014-2015	JULY	AUG	SEP	ОСТ	NOV	DEC	JAN	FEB	MAR	APR	MAY	JUNE
Age 0-5	35	32	31	34	36	32						
Age 6-12	16	16	18	15	15	15						
Age 13-21	29	28	30	25	26	27						
Race: Black	- 58	49	52	50	- 52	51						
Race: White	17	16	18	14	15	17						
Race: White/Hispanic	2	5	2	4	4	2						E)
Race: Black/Hispanic	0	0	2	0	0	2						
Race: White/Black	3	6	5	6	6	2						
Total Number of Children in												
DSS Custody	80	76	79	74	77	74						
Number of Children above												
who are under a CARS												
agreement (over 18 voluntary												
custody)	4	4	4	4	5	5						
Number of Children in		<del></del>										
Custody less than 12 months	35	36	32	34	34	33		İ				
Number of Children in												
Custody more than 12 months	45	40	47	40	43	41						
Number of Children whose									3			
cases were closed in 12												
months or less	4	0	4	0	3	1						
Number of Children reunified												
with parent(s)	4	1	8	0	3	0						
Number of Children placed in												
settings other than												
relatives/kinship	54	53	52	54	56	50			İ			
Number of children place												
with relatives/kinship	26	23	26	19	21	24						}
Number of Licensed VCDSS												
Foster Homes	23	22	23	24	25	25						
Number of DSS Finalized								1				
Adoptions	0	0	1	0	0	1						

# Foster Care Goals FY 2014-2015

FY 2014-2015	JULY	AUG	SEP	OCT	NOV	DEC	JAN	FEB	MAR	APR	MAY	JUNE
Have monthly face-to-face												
visits with 90% of children			ĺ									
in VCDSS custody.	100%	98%	98%	94%	97%	97%						
Have monthly face-to-face												
visits with 100% of												
caretakers.	100%	100%	100%	100%	100%	100%						
Have monthly face-to-face												
visits with 90% of									1			
biological parents who are												
identified and have a												
permanent plan of												
reunification in place.	93%	96%	74%	95%	89%	87.5%						
At least 25% of children in									8			
the LINKS program will											ļ	
participate in State and											İ	
Regional LINKS events.	6.25%	6.25%	6.25%	6.25%	6.25%	6.25%						
Ensure that at least 90% of												
children placed in the												
county are maintained in												
their school community.	90%	98%	98%	98%	98%	98%						
Ensure that at least 75% of												
all children in custody do												
not have a placement												
change/placement												
disruption.	75%	98%	95%	94%	97%	96%						
Ensure that staff members												
make diligent efforts to												
identify, locate, and engage												
90% of absent parents.	90%	73%	82%	86%	77%	83%						

# Child Protection Services Statistics FY 2014-2015

FY 2014-2015	JULY	AUG	SEP	OCT	NOV	DEC	JAN	FEB	MAR	APR	MAY	JUNE
Total number of CPS reports												
screened	85	72	108	87	85	64		İ				
Total number of CPS reports												
accepted	57	51	60	51	54	27						
Total number of open cases	49	67	87	69	77	53						
Total number of "assist"												
cases accepted	10	10	4	4	4	2						
Total number of active in-												
home cases open on the last												
day of the month	33	35	33	31	30	38						
							_					
		·										
												ļ

# CPS Goals FY 2014-2015

FY 2014-2015	JULY	AUG	SEP	OCT	NOV	DEC	JAN	FEB	MAR	APR	MAY	JUNE
CPS staff will immediately												
initiate sexual and physical										}		
abuse reports 100% of the												
time.	91%	100%	100%	100%	93%	100%						
CPS staff will immediately												1
initiate neglect reports 100%												
of the time.	98%	95%	96%	98%	100%	100%						!
CPS staff will initiate eligible												
neglect reports within 24												
hours 100% of the time.	98%	100%	100%	100%	100%	100%						1
CPS staff will initiate eligible		-										
dependency reports/family												
assessments within 72 hours												
100% of the time.	n/a	n/a	n/a	n/a	n/a	100%				ľ		
CPS staff will complete												
family assessments within 45							!					
days of case initiation 75% of							ı				Ì	
the time.	85%	83%	80%	69%	85%	60%				ĺ		
CPS staff will complete												
investigative assessments												
within 30 days of case	번								81			
initiation 75% of the time.	83%	79%	44%	39%	59%	0%						

# Adult Services Statistics FY 2014-2015

FY 2014-2015	JULY	AUG	SEP	OCT	NOV	DEC	JAN	FEB	MAR	APR	MAY	JUNE
Total number of APS reports												
screened (Intake)	3	10	10	3	1	6						
Total number of APS reports												
accepted	1	7	4	2	1	4						
Total number of open cases	3	10	11	5	6	6						
Total number of cases closed	0	0	5	2	2	0						
Total number of DSS wards						=						
(guardianship cases)	8	9	8	8	8	8				ŀ		
Total number of clients in the												
Community Alternative	ļ											
Program (CAP)	44	44	43	43	43	43						
Total number of MAC cases	5	7	10	8	9	9						
Total number of clients												
receiving In-Home Aide						=						
Services	17	17	17	18	18	18			2/		-	
Total number of												
Representative Payee cases	11	12	12	12	12	12						
SA-IH cases (MAC)	57	56	57	57	59	59						

## Adult Services Goals FY 2014-2015

FY 2014-2015	JULY	AUG	SEP	ОСТ	NOV	DEC	JAN	FEB	MAR	APR	MAY	JUNE
Initiate evaluations of all												
screened in reports											1	
complaints of abuse, neglect,											ł	
and/or exploitation within 72												
hours 100% of the time.	100%	100%	100%	100%	100%	75%						ļ
Initiate immediately all												
screened in reports alleging							ļ					
danger or death 100% of the												
time.	N/A	N/A	N/A	0	0	N/A			*5			
Complete evaluations and												
make case decisions within												
the required 30-45 day time												
frame after the initial report												
date 100% of the time.	100%	100%	8/100%	100%	100%	0%				ĺ		
At least 90% of individuals											1	
substantiated for abuse,												
neglect, or exploitation												
consent to services.	100%	100%	0%	100%	0%	N/A						
Conduct at least one on-site											·	İ
visit to every family and adult												
care facility every month to												
ensure residents receive a									2			
minimum level of care.	50%	100%	4/100%	100%	100%	0%						4.5
DSS will initiate an												
investigation into all facility												
care resident complaints												
within 5 working days.	0	0	0	0	100%	100%						
DSS will ensure that 100% of											1	
our wards have a complete												
medical exam at least once a												
year.	0	0	1/100%	100%	100%	1/100%				Í		1

# Senior Center Services Statistics FY 2014-2015

FY 2014-2015	JULY	AUG	SEP	OCT	NOV	DEC	JAN	FEB	MAR	APR	MAY	JUNE
Total number of unduplicated	100							ļ				
visits to the Senior Center.	237	262	261	264	249	225			8	1		ļ.,
Total number of visits												
(duplicated) to the Senior												
Center.	1664	1658	1645	1832	1379	1474						
Total number of volunteer												
hours donated to the Senior												
Center.	602	463	419	276	240	pending						
Total Number of clients												
receiving transportation												
services.	24	23	20	23	24	pending						
HCCBG General												
Transportation Trips	269	252	266	266	229	pending						
HCCBG Medical							3					
Transportation Trips	62	68	30	62	50	pending						
EDTAP Transportation Trips	0	0	0	0	0	pending						1
Number of congregate meals												
ordered	1200	1130	1110	1257	970	1125						
Number of congregate meals												
served	1106	1062	1036	1107	853	1060						
Number of clients served										1		
(MOW)	60	56	59	56	54	58				-		
Number of MOW meals												
delivered	1271	1230	1185	1282	906	1155						
Number of clients served in												
the In-Home-Aide program	42	40	42	40	39	38				1		
Total number of In-Home												
Aide service hours	723	745	721	774	514	602.75						
Total number of Caregiver										1	1	
Clients served.	3	5	10	10	12	pending						
									1			

### Senior Center Services Goals FY 2014-2015

FY 2014-2015	JULY	AUG	SEP	OCT	NOV	DEC	JAN	FEB	MAR	APR	MAY	JUNE
By 6/30/15, 90% of the												
congregate meals ordered will												
be served.	92%	94%	93%	88%	88%	94%						
By 6/30/15, Meal on Wheels												
will serve and average of 74						:						
clients per month.	60	56	59	56	54	58						
By 6/30/15, the In-Home												
Aides program will serve and												
average of 38 clients per												
month.	20	40	42	40	39	38		İ				
Maintain Certification of												
Excellence.	On track	On track	On track	On Track	On Track	On track						
By 6/30/15, ensure that all			Training	Working								
staff members (full and part-			day & Substance	with								ł
time meet training			Abuse	Style	Working							
requirements.	n/a	16 hrs	completed	Training	with style	On track						
By 6/30/15, the Senior Center												
will average at least 5 SHIIP												
counseling sessions per												
month.	n/a	n/a	4	10	20	6						

DATE 12/31/14	100 REAL AND LISTED PERSONAL	VANCE COUNTY	REVENUE UNIT/YEAR	PAGE 1
TIME 17:10:40	REVENUE UNIT: ALL	LEVY COLLECTED REPORT		PROG# CL2237
USER CINDY		AS OF RUN DATE		

USER CIN	DY			AS OF RUN DATE				
	ENUE UNIT	(A) LEVY ORIG/DISC	DISC BILLS INCL IN (A)	(B) LEVY PAID/DSCNTS	DISCOUNTS INCL IN (B)	(C) NET ABATEMENTS		LEVY OUTSTANDING
2000 00	VANCE COUNTY	100 244 02		100,153.41		21,524.95		665.87
_	TAXES	122,344.23		17,234.52		10,665.48		- 005.07
	ASSESSMENT	27,900.00		6.59		80.12		
Ь	LATE LISTING	86.71		0.39		00.12		
*	YEAR TOTAL	150,330.94		117,394.52		32,270.55	99.56	665.87
2001 00	VANCE COUNTY							
	TAXES	199,122.20		130,447.53		67,251.26		1,423.41
A	ASSESSMENT	37,026.89		23,726.14		13,300.75		
L	LATE LISTING	165.27		136.13		29.14		
*	YEAR TOTAL	236,314.36		154,309.80		80,581.15	99.40	1,423.41
2002 00	VANCE COUNTY	242 426 26		203,439.02		36,576.44		390.90
_	TAXES	240,406.36		35,174.85		11,700.15		330130
A	ASSESSMENT LATE LISTING	46,875.00 2,745.38		1,370.39		1,374.99		
با	LATE LISTING	2,745.38		1,370.32		2,3,11,2		
*	YEAR TOTAL	290,026.74		239,984.26		49,651.58	99.87	390.90
2003 00	VANCE COUNTY							
2003 00	TAXES	289.381.07		259,016.40		24,403.67		5,961.00
Δ	ASSESSMENT	60,244.20		49,750.92		10,268.28		225.00
	LATE LISTING	2,607.42		1,566.00		1,001.37		40.05
*	YEAR TOTAL	352,232.69		310,333.32		35,673.32	98.24	6,226.05
2004 00	VANCE COUNTY			353 400 15		7,059.90		19,360.71
	TAXES	379,828.78	901.28	353,408.17		1,500.00		7,082.58
	ASSESSMENT	71,100.00		62,517.42 1,005.40		36.64		310.79
L	LATE LISTING	1,352.83		1,005.40		30.04		310.73
*	YEAR TOTAL	452,281.61	901.28	416,930.99		8,596.54	94.09	26,754.08
2005 00	VANCE COUNTY							
2005 00	TAXES	617,234.18		585,219.85		9,209.12		22,805.21
a.	ASSESSMENT	127,695.00		114,882.65		2,520.00		10,292.35
	LATE LISTING	1,996.39		1,542.52		34.31		419.56
*	YEAR TOTAL	746,925.57		701,645.02		11,763.43	95.52	33,517.12
2006 00	VANCE COUNTY	. 505 505 14	11 016 10	4,672,839.18		9,203.40		23,554.56
_	TAXES	4,705,597.14	11,816.19	631.781.80		3,079.81		12,490.43
	ASSESSMENT	647,352.04 5,123.65		4,482.65		130.22		510.78
L	LATE LISTING	5,123.65		4,402.03				
*	YEAR TOTAL	5,358,072.83	11,816.19	5,309,103.63		12,413.43	99.32	36,555.77
2007 00	VANCE COUNTY							
	TAXES	16,516,588.68	21,869.50	16,478,366.50		12,831.26		25,390.92

## DATE 12/31/14 100 REAL AND LISTED PERSONAL VANCE COUNTY REVENUE UNIT/YEAR PAGE 2 TIME 17:10:40 REVENUE UNIT: ALL LEVY COLLECTED REPORT USER CINDY AS OF RUN DATE

USER CINDI			AD OI ROW DILLD				
YEAR REVENUE UNIT CHARGE TYP		DISC BILLS INCL IN (A)	(B) LEVY PAID/DSCNTS	DISCOUNTS INCL IN (B)	(C) NET ABATEMENTS		LEVY OUTSTANDING
A ASSESSM	ENT 1,780,913.04		1,765,562.57		4,673.80		10,676.67
L LATE LI	STING 7,783.59		7,436.96		37.28		309.35
* YEAR	TOTAL 18,305,285.31	21,869.50	18,251,366.03		17,542.34	99.81	36,376.94
*							
2008 00 VANCE C		36,640.61	18,450,668.99		19,611.44		31,087.68
TAXES	18,501,368.11 ENT 1,934,885.01	36,640.61	1,913,355.12		6,984.97		14,544.92
A ASSESSM L LATE LI	* -		7,086.54		83.03		636.21
B BAIL DI	,,003.70		.,				
* YEAR	TOTAL 20,444,058.90	36,640.61	20,371,110.65		26,679.44	99.78	46,268.81
2009 00 VANCE C	OUNTY						
TAXES	18,208,394.81	3,665.66	18,147,697.88		24,790.49		35,906.44
A ASSESSM			1,911,387.36		9,119.50		14,165.64
L LATE LI	STING 10,545.82		10,017.18		50.76		477.88
* YEAR	TOTAL 20,153,613.13	3,665.66	20,069,102.42		33,960.75	99.75	50,549.96
0010 00 1131/07 0	Orman						
2010 00 VANCE C TAXES	18,236,686.34	7,148.78	18,103,802.40		47,338.33		85,545.61
A ASSESSM		,,110.,0	1,912,309.77		17,632.50		29,567.73
L LATE LI	•		14,424.38		5,283.54		878.56
* YEAR	TOTAL 20,216,782.82	7,148.78	20,030,536.55		70,254.37	99.43	115,991.90
	e.r						
2011 00 VANCE C	18,773,059.43	238,861.19	18,324,212.33		296,034.71		152,812.39
A ASSESSM		15,210.00	1,941,736.04		46,494.27		41,614.69
L LATE LI		52,876.14	41,687.01		19,171.25		3,235.30
* YEAR	TOTAL 20,866,997.99	306,947.33	20,307,635.38		361,700.23	99.06	197,662.38
- IEAR	20,860,557.55	300,317.33	20,001,000101				
2012 00 VANCE C					200 122 01		327,140.32
TAXES	19,549,018.95	316,736.47	19,012,740.82		209,137.81 49,655.41		64,755.85
A ASSESSM		27,357.50	1,931,676.24 47,189.11		13,768.30		11,271.48
L LATE LI	STING 72,228.89	53,563.78	47,189.11		13,700.30		11,2,11.0
* YEAR	TOTAL 21,667,335.34	397,657.75	20,991,606.17		272,561.52	98.14	403,167.65
2013 00 VANCE C	OUNTY						
TAXES	19,746,572.93	164,222.53	19,046,243.65		202,277.60		498,051.68
A ASSESSM		8,780.00	1,892,246.51		37,787.50		106,820.99
L LATE LI	STING 42,307.82	19,399.94	32,945.26		3,542.37		5,820.19
* YEAR	TOTAL 21,825,735.75	192,402.47	20,971,435.42		243,607.47	97.21	610,692.86
2014 00 VANCE C		169,887.68	14,724,822.21		85,854.57		5,015,375.98
TAXES A ASSESSM	19,826,052.76 ENT 2,000,090.00	21,890.00	1,315,373.50		13,002.50		671,714.00
L LATE LI		19,543.80	6,987.82		5,741.15		24,873.99
T THIE DI		,	*				

DATE 12/31/14 100 REAL AND LISTED PERSONAL TIME 17:10:40 REVENUE UNIT: ALL VANCE COUNTY
LEVY COLLECTED REPORT REVENUE UNIT/YEAR PAGE 3 PROG# CL2237 AS OF RUN DATE USER CINDY (A) LEVY (B) LEVY DISCOUNTS (C) NET B+C/A LEVY YEAR REVENUE UNIT DISC BILLS INCL IN (A) PAID/DSCNTS INCL IN (B) ABATEMENTS COLL % OUTSTANDING CHARGE TYPE ORIG/DISC \_\_\_\_\_ \* YEAR TOTAL 21,863,745.72 211,321.48 16,047,183.53 104,598.22 73.88 5,711,963.97

1,361,854.34 95.80 7,278,207.67

\*\* REV UNT TOT 172,929,739.70 1,190,371.05 164,289,677.69

DATE 12/31/14 TIME 17:10:40 USER CINDY	100 REAL AND REVENUE UNIT:		PERSONAL		VANCE CO Y COLLECT AS OF RUN	ED REPORT	REVENUE	UNIT/Y	EAR		PAGE PROG#	10 CL2237	
VEAD DEVICATION INC.	TT	(A) FE3	ות עז:	CC DILLC	/B)	r muv	DISCOUNTS	(C)	NET	B+C/A		T.EWV	

YEAR R	EVENUE UNIT CHARGE TYPE	(A) LEVY ORIG/DISC	DISC BILLS INCL IN (A)	(B) LEVY PAID/DSCNTS	(C) NET ABATEMENTS (		LEVY OUTSTANDING
2002 1	2 FIRE DISTRICT TAXES	4,124.55		3,317.20	807.35		
	* YEAR TOTAL	4,124.55		3,317.20	807.35	100.00	
2003 1	2 FIRE DISTRICT TAXES	6,729.53		5,990.60	570.57		168.36
	* YEAR TOTAL	6,729.53		5,990.60	570.57	97.50	168.36
2004 1	2 FIRE DISTRICT TAXES	8,740.21	28.59	8,131.75	123.02		485.44
	* YEAR TOTAL	8,740.21	28.59	8,131.75	123.02	94.45	485.44
2005 1	2 FIRE DISTRICT TAXES L LATE LISTING	13,511.98		12,853.15	162.10 .20-		496.73
	* YEAR TOTAL	13,511.98		12,853.35	161.90	96.33	496.73
2006 1	2 FIRE DISTRICT TAXES	89,836.07	404.13	89,179.05	157.55		499.47
	* YEAR TOTAL	89,836.07	404.13	89,179.05	157.55	99.45	499.47
2007 1	2 FIRE DISTRICT TAXES	342,310.78	723.66	341,566.45	206.94		537.39
	* YEAR TOTAL	342,310.78	723.66	341,566.45	206.94	99.85	537.39
2008 1	2 FIRE DISTRICT TAXES L LATE LISTING	397,167.68	1,220.07	396,133.60 .17	379.16 .21-		654.92 .04
	* YEAR TOTAL	397,167.68	1,220.07	396,133.77	378.95	99.84	654.96
2009 1	2 FIRE DISTRICT TAXES L LATE LISTING	403,358.41	120.39	402,045.89 1.26	431.21 1.58-		881.31 .32
	* YEAR TOTAL	403,358.41	120.39	402,047.15	429.63	99.79	881.63
2010 1	2 FIRE DISTRICT TAXES L LATE LISTING	402,067.02	235.37	399,421.92 1.98	745.64 2.30-		1,899.46 .32
	* YEAR TOTAL	402,067.02	235.37	399,423.90	743.34	99.53	1,899.78
2011 1	2 FIRE DISTRICT TAXES	413,720.18	4,886.84	404,338.89	6,020.42		3,360.87

	AL AND LISTED PERSO UNIT: ALL	LEV	VANCE COUNTY COLLECTED REPORT AS OF RUN DATE	REVEN	UUE UNIT/YEAR		PAGE 11 PROG# CL2237
YEAR REVENUE UNIT CHARGE TYPE			(B) LEVY PAID/DSCNTS		(C) NET ABATEMENTS		
L LATE LISTING	1,123.56	859.87	683.31		395.03		45.22
* YEAR TOTAL	414,843.74	5,746.71	405,022.20		6,415.45	99.18	3,406.09
2012 12 FIRE DISTRICT TAXES L LATE LISTING * YEAR TOTAL	666,994.21 1,961.06 668,955.27	7,263.01 1,180.07 8,443.08	628,325.62 1,504.52 629,830.14		31,171.40 384.42 31,555.82		7,497.19 72.12 7,569.31
2013 12 FIRE DISTRICT TAXES L LATE LISTING	655,652.74 1,340.28	4,627.36 323.26	634,422.02 1,113.75		5,417.66 128.79		15,813.06 97.74
* YEAR TOTAL	656,993.02	4,950.62	635,535.77		5,546.45	97.58	15,910.80
2014 12 FIRE DISTRICT TAXES L LATE LISTING	1,199.36	5,828.91 420.21 6,249.12	476,212.67 215.32 476,427.99		3,353.45 188.96 3,542.41		170,380.09 795.08 171,175.17
** REV UNT TOT	,	28,121.74	3,805,459.32		50,639.38		_ · · ·

\*\*\* GROUP TOTAL 217,835,937.21 1,608,963.16 207,083,691.67

1,477,144.64 95.75 9,275,100.90

DATE 12/31/14 TIME 17:10:40 USER CINDY	150 PUBLIC UTILITIES REVENUE UNIT: ALL	VANCE COUNTY LEVY COLLECTED REPORT AS OF RUN DATE	REVENUE UNIT/YEAR	PAGE 12 PROG# CL2237

YEAR		NUE UNIT ARGE TYPE	(A) LEVY ORIG/DISC	DISC BILLS INCL IN (A)	(B) LEVY PAID/DSCNTS	DISCOUNTS INCL IN (B)	(C) NET ABATEMENTS		LEVY OUTSTANDING
2003	00	VANCE COUNTY	55 41		74.57		2.84		
		TAXES	77.41		74.57		2.04		
	*	YEAR TOTAL	77.41		74.57		2.84	100.00	
2006	00	VANCE COUNTY							
		TAXES	354,990.15		354,990.15				
	*	YEAR TOTAL	354,990.15		354,990.15			100.00	
2007	00	VANCE COUNTY							
		TAXES	559,394.08		559,394.08				
	L	LATE LISTING	12.67		12.67				
	*	YEAR TOTAL	559,406.75		559,406.75			100.00	
2008	00	VANCE COUNTY							
		TAXES	641,262.39		641,262.39				
	*	YEAR TOTAL	641,262.39		641,262.39			100.00	
2009	00	VANCE COUNTY							
		TAXES	622,975.47		622,975.47				
	L	LATE LISTING	24.24		24.24				
	*	YEAR TOTAL	622,999.71		622,999.71			100.00	
2010	00	VANCE COUNTY							
		TAXES	605,674.17		605,674.17				
	*	YEAR TOTAL	605,674.17		605,674.17			100.00	
2011	00	VANCE COUNTY							
		TAXES	609,356.48		609,356.48				
	*	YEAR TOTAL	609,356.48		609,356.48			100.00	
2012	0.0	VANCE COUNTY							
2012	00	TAXES	607,921.29		607,921.29				
	*	YEAR TOTAL	607,921.29		607,921.29			100.00	
2013	0.0	VANCE COUNTY							
2013	00	TAXES	608,310.46		608,310.46				
	*	YEAR TOTAL	608,310.46		608,310.46			100.00	
2014	00	VANCE COUNTY TAXES	609,191.68		236,726.84				372,464.84
					226 726 84			38.86	372,464.84
	*	YEAR TOTAL	609,191.68		236,726.84			30.00	3/2/101/01

DATE 12/31/14 150 PUBLIC UTILITIES VANCE COUNTY
TIME 17:10:40 REVENUE UNIT: ALL LEVY COLLECTED REPORT PROG# CL2237 AS OF RUN DATE USER CINDY DISCOUNTS (C) NET B+C/A LEVY YEAR REVENUE UNIT (A) LEVY DISC BILLS (B) LEVY ORIG/DISC INCL IN (A) PAID/DSCNTS INCL IN (B) ABATEMENTS COLL % OUTSTANDING CHARGE TYPE \_\_\_\_\_ 2.84 92.87 372,464.84 4,846,722.81 \*\* REV UNT TOT 5,219,190.49

REVENUE UNIT/YEAR

PAGE 13

DATE 12/3 TIME 17:1 USER CIND	0:40 REV	PUBLIC UTILITIES ENUE UNIT: ALL	LEVY COLL	COUNTY ECTED REPORT RUN DATE	REVENUE	UNIT/YEAR .	PAGE 17 PROG# CL2237
	NUE UNIT	(A) LEVY ORIG/DISC			DISCOUNTS INCL IN (B)	(C) NET B+C/A ABATEMENTS COLL %	LEVY OUTSTANDING
2006 12	FIRE DISTR TAXES	T,269.34		7,269.34			
*	YEAR TOT	AL 7,269.34		7,269.34		100.00	
2007 12	FIRE DISTR TAXES	ICT 9,800.62		9,800.62			
*	YEAR TOT	AL 9,800.62		9,800.62		100.00	
2008 12	FIRE DISTR TAXES	ICT 10,987.24		10,987.24			
*	YEAR TOT	AL 10,987.24		10,987.24		100.00	
2009 12	FIRE DISTR TAXES	ICT 10,969.95		10,969.95			
*	YEAR TOT	AL 10,969.95		10,969.95		100.00	
2010 12	FIRE DISTR TAXES	ICT 10,818.60		10,818.60			
*	YEAR TOT	AL 10,818.60		10,818.60		100.00	
2011 12	FIRE DISTR TAXES	ICT 11,212.98		11,212.98			
*	YEAR TOT	AL 11,212.98		11,212.98		100.00	
2012 12	FIRE DISTR TAXES	ICT 17,464.01		17,464.01			
*	YEAR TOT	AL 17,464.01		17,464.01		100.00	
2013 12	FIRE DISTR TAXES	ICT 17,835.77		17,835.77			
*	YEAR TOT	AL 17,835.77		17,835.77		100.00	
2014 12	FIRE DISTR TAXES	ICT 18,076.29		5,795.69			12,280.60
*	YEAR TOT	AL 18,076.29		5,795.69		32.07	12,280.60
* *	REV UNT T	OT 114,434.80	1	102,154.20		89.27	12,280.60

6,589,992.04

\*\*\* GROUP TOTAL 7,077,166.97

2.10- 93.12 487,177.03

DATE 12/ TIME 17: USER CIN	:10:40	200 REGIS REVENUE UN	STERED VEHICLE		VANCE COUNTY Y COLLECTED REPORT AS OF RUN DATE			REVENUE UNIT/YEAR			PAGE 18 PROG# CL2237
	VENUE UNIT		(A) LEVY ORIG/DISC	DISC BILLS INCL IN (A)	(B) LEVY PAID/DSCNTS	DISCOUNTS INCL IN (B)	(C) NET ABATEMENTS	B+C/A COLL %	LEVY OUTSTANDING		
2000 00	VANCE O	COUNTY	51,147.03		15,739.14		35,307.78		100.11		
+	* YEAR	TOTAL	51,147.03		15,739.14		35,307.78	99.81	100.11		
2001 00	VANCE C	COUNTY	61,032.85		19,463.85		41,562.69		6.31		
1	* YEAR	TOTAL	61,032.85		19,463.85		41,562.69	99.99	6.31		
2002 00	VANCE O	COUNTY	64,790.81		28,623.03		36,167.78				
-	* YEAR	TOTAL	64,790.81		28,623.03		36,167.78	100.00			
2003 00	VANCE O	COUNTY	65,201.36		33,554.98		31,646.38				
,	* YEAR	TOTAL	65,201.36		33,554.98		31,646.38	100.00			
2004 00	VANCE (	COUNTY	79,393.27		49,371.22		16.56		30,005.49		
	* YEAR	TOTAL	79,393.27		49,371.22		16.56	62.21	30,005.49		
2005 00	VANCE (	COUNTY	232,362.23		202,461.30		40.07		29,860.86		
,	* YEAR	TOTAL	232,362.23		202,461.30		40.07	87.15	29,860.86		
2006 00	VANCE ( TAXES L LATE L		1,709,684.20		1,679,544.48		264.42		29,875.30		
	* YEAR	TOTAL	1,709,683.90		1,679,544.18		264.42	98.26	29,875.30		
2007 00	VANCE O	COUNTY	2,672,490.30		2,642,136.02		1,550.06		28,804.22		
	* YEAR	TOTAL	2,672,490.30		2,642,136.02		1,550.06	98.93	28,804.22		
2008 00	VANCE ( TAXES L LATE L		2,377,859.90		2,352,887.69		623.51		24,348.70		
	* YEAR	TOTAL	2,377,859.87		2,352,887.66		623.51	98.98	24,348.70		

1,997,339.67

.02-

1,997,339.65

1,922.37

1,922.37 98.66

27,171.11

27,171.11

2009 00 VANCE COUNTY

TAXES

L LATE LISTING

\* YEAR TOTAL

2,026,433.15

2,026,433.13

.02-

	GISTERED VEHICLE UNIT: ALL		VANCE COUNTY LEVY COLLECTED REPORT AS OF RUN DATE		UE UNIT/YEAR	PAGE 19 PROG# CL2237		
YEAR REVENUE UNIT CHARGE TYPE	(A) LEVY ORIG/DISC	DISC BILLS INCL IN (A)	(B) LEVY PAID/DSCNTS	DISCOUNTS INCL IN (B)	(C) NET ABATEMENTS C	,	LEVY OUTSTANDING	
2010 00 VANCE COUNTY TAXES	1,794,422.05	3,658.97	1,740,891.09		27,132.76		26,398.20	
* YEAR TOTAL	1,794,422.05	3,658.97	1,740,891.09		27,132.76	98.53	26,398.20	
2011 00 VANCE COUNTY TAXES	2,231,343.97	11,437.28	2,148,392.67		49,333.46		33,617.84	
* YEAR TOTAL	2,231,343.97	11,437.28	2,148,392.67		49,333.46	98.50	33,617.84	
2012 00 VANCE COUNTY TAXES	2,154,248.50	5,477.76	2,056,426.57		55,188.00		42,633.93	
* YEAR TOTAL	2,154,248.50	5,477.76	2,056,426.57		55,188.00	98.03	42,633.93	
2013 00 VANCE COUNTY TAXES	1,319,211.80	5,342.72	1,240,380.42		29,523.51		49,307.87	
* YEAR TOTAL	1,319,211.80	5,342.72	1,240,380.42		29,523.51	96.27	49,307.87	
2014 00 VANCE COUNTY TAXES	3,462.94	749.71	2,648.62		83.85		730.47	
* YEAR TOTAL	3,462.94	749.71	2,648.62		83.85	78.91	730.47	
** REV UNT TOT	16,843,084.01	26,666.44	16,209,860.40		310,363.20	98.09	322,860.41	

TIME		0:40 REVENUE	ISTERED VEHICLE UNIT: ALL	LEV	VANCE COUNTY Y COLLECTED REPORT AS OF RUN DATE	REVEN	UE UNIT/YEAR		PAGE 26 PROG# CL2237
YEAR		NUE UNIT ARGE TYPE	(A) LEVY ORIG/DISC	DISC BILLS INCL IN (A)	(B) LEVY PAID/DSCNTS	DISCOUNTS INCL IN (B)	(C) NET ABATEMENTS	B+C/A COLL %	LEVY OUTSTANDING
2002	12	FIRE DISTRICT	727.43		385.85		341.58		
	*	YEAR TOTAL	727.43		385.85		341.58	100.00	
2003	12	FIRE DISTRICT	1,378.08		786.42		591.66		
	*	YEAR TOTAL	1,378.08		786.42		591.66	100.00	
2004	12	FIRE DISTRICT TAXES	1,770.44		1,170.00		.55		599.89
	*	YEAR TOTAL	1,770.44		1,170.00		.55	66.12	599.89
2005	12	FIRE DISTRICT TAXES	5,276.33		4,690.06		1.32		584.95
	*	YEAR TOTAL	5,276.33		4,690.06		1.32	88.92	584.95
2006	12	FIRE DISTRICT TAXES	40,840.25		40,299.68		7.62		532.95
	*	YEAR TOTAL	40,840.25		40,299.68		7.62	98.70	532.95
2007	12	FIRE DISTRICT TAXES	63,154.07		62,539.28		46.40		568.39
	*	YEAR TOTAL	63,154.07		62,539.28		46.40	99.10	568.39
2008	12	FIRE DISTRICT TAXES	56,307.26		55,830.52		16.43		460.31
	*	YEAR TOTAL	56,307.26		55,830.52		16.43	99.19	460.31
2009	12	FIRE DISTRICT TAXES	48,832.57		48,129.03		41.41		662.13
	*	YEAR TOTAL	48,832.57		48,129.03		41.41	98.65	662.13
2010	12	FIRE DISTRICT TAXES	42,756.54	102.48	41,868.04		262.08		626.42
	*	YEAR TOTAL	42,756.54	102.48	41,868.04		262.08	98.54	626.42
2011	12	FIRE DISTRICT TAXES	53,858.96	284.46	52,137.00		969.29		752.67
	*	YEAR TOTAL	53,858.96	284.46	52,137.00		969.29	98.61	752.67
2012	12	FIRE DISTRICT							

	SISTERED VEHICLE UNIT: ALL		VANCE COUNTY Y COLLECTED REPORT AS OF RUN DATE	REVEN	REVENUE UNIT/YEAR						
YEAR REVENUE UNIT CHARGE TYPE	(A) LEVY ORIG/DISC	DISC BILLS INCL IN (A)	(B) LEVY PAID/DSCNTS	DISCOUNTS INCL IN (B)	(C) NET ABATEMENTS		LEVY OUTSTANDING				
TAXES	67,638.35	174.39	65,073.96		1,253.30		1,311.09				
* YEAR TOTAL	67,638.35	174.39	65,073.96		1,253.30	98.07	1,311.09				
2013 12 FIRE DISTRICT TAXES	48,243.68	202.41	45,641.23		925.97		1,676.48				
* YEAR TOTAL	48,243.68	202.41	45,641.23		925.97	96.53	1,676.48				
2014 12 FIRE DISTRICT TAXES	105.87	37.05	81.12		4.29		20.46				
* YEAR TOTAL	105.87	37.05	81.12		4.29	80.68	20.46				
** REV UNT TOT	430,889.83	800.79	418,632.19		4,461.90	98.20	7,795.74				
*** GROUP TOTAL	21,535,676.38	32,678.83	20,657,887.32		430,641.79	97.93	447,147.27				

USER CINDY

DATE 12/31/14 200 REGISTERED VEHICLE VANCE COUNTY
TIME 17:10:40 REVENUE UNIT: ALL LEVY COLLECTED REPORT AS OF RUN DATE

REVENUE UNIT/YEAR

PAGE 28 PROG# CL2237

EAR REVENUE UNIT (A) LEVY DISC BILLS (B) LEVY DISCOUNTS (C) NET B+C/A LEVY CHARGE TYPE ORIG/DISC INCL IN (A) PAID/DSCNTS INCL IN (B) ABATEMENTS COLL % OUTSTANDING YEAR REVENUE UNIT 

\*\*\*\* GRAND TOTAL 246,448,780.56 1,641,641.99 234,331,571.03 1,907,784.33 95.86 10,209,425.20

DATE 12/31/14 TIME 17:30:25 USER CINDY

## VANCE COUNTY TAX COLLECTIONS REPORT ALL RGCDS BY UNIT/YEAR DEPOSIT DATE RANGE 12/01/2014 THRU 12/31/2014 YEAR RANGE 2000 THRU 2014

PAGE 1 PROG# CL2223A

REVENUE UNIT: 00 VANCE COUNTY

YEAR	BEGINNING LEVY	ADDITIONS TO LEVY MTD	ADDITIONS YTD	DISCOUNTS AND RELEASES TO LEVY MTD	DISCOUNTS AND RELEASES YTD	ADJUSTED LEVY	COLLECTED MTD	COLLECTED YTD	ENDING BALANCE
		32,315.67	948,772.05	47,475.42	238,365.52	20,384,630.77	7,357,371.08	14,971,185.49	5,413,445.28
2014	19,674,224.24			3,021.48	20,537.06	993,127.92	41,619.76	439,948.18	553,179.74
2013					15,855.04	533,391.67	15,474.32	152,345.94	381,045.73
2012	542,486.96				14.694.83	255,063.02	4,205.54	65,397.49	189,665.53
2011	268,633.66	363.54				141,493.70	2,156.05	28,671.33	112,822.37
2010	151,574.53	2,509.56	2,783.48				2,058.40	11,573.38	63,449.86
2009	84,639.14		3,221.36					21,727.97	56,072.59
2008	83,672.92	80.04	80.04	330.81				4,346.24	54,504.49
2007	62,805.75			67.62				3,875.52	53,940.64
2006	60,901.26			145.47	3,085.10			3,271.20	53,085.63
2005	59,071.27		67.35	153.87	2,781.79	56,356.83		2,505.26	49,676.99
2004	53,632.16			29.88	1,449.91	52,182.25			6,001.05
	8.525.76			29.88	809.91	7,715.85	827.76	1,714.80	
						390.90			390.90
					24.70	2,089.62	342.65	659.90 	1,429.72
					24.70	1,367.00	82.35	601.02	765.98
2000		26 160 95	972.442.16	61,547.35	333,237.55	22,697,300.22	7,427,798.05	15,707,823.72	6,989,476.50
							1,276.49	4,564.94	
							19,637.89	163,252.63	
							20,914.38	167,817.57	
2013 1,004,031.04 565.35 9,633.94 3,021.86  2012 542,486.96 326.79 6,759.75 2,520.39 15,855.04 533,391.67 15,474.32  2011 268,633.66 363.54 1,124.19 2,738.91 14,694.83 255,063.02 4,205.54  2010 151,574.53 2,509.56 2,763.48 4,794.85 12,864.31 141,493.70 2,136.05  2009 84,639.14 3,221.36 238.77 12,837.26 75,023.24 2,058.40  2008 83,672.92 80.04 80.04 330.81 5,952.40 77,800.56 405.60  2007 62,805.75 67.62 3,955.02 58,850.73 883.34  2006 60,901.26 145.47 3,085.10 57,816.16 1,158.80  2005 59,071.27 67.35 153.87 2,781.79 56,356.83 506.52  2004 53,622.16 29.88 1,449.91 52,182.25 785.88  2003 8,525.76 29.88 809.91 7,715.85 827.76  2002 390.90 300.90  2001 2,114.32 24.70 2,089.62 342.65  2000 1,391.70 24.70 1,367.00 82.35  TOTAL 122,058,095.61 36,160.95 972,442.16 61,547.35 333,237.55 22,697,300.22 7,427,798.05 15,  TOTAL 22,058,095.61 36,160.95 972,442.16 61,547.35 333,237.55 22,697,300.22 7,427,798.05 15,  TOTAL PRIOR YEARS TAXES 70,448.712.43 15  DISCOVERTES TAXES & INTEREST & COLLECTORS FEES 70,448.712.43 15		736,638.23							
TOTA	L PRIOR YEARS TAX	ES					7,448,712.43	15,875,641.29	)
TOTA	L TAXES & INTERES								
DISC	COVERIES TAXES & I	NTEREST					7 448 712 43	15,875,641.29	
NET									
CURI	RENT YEAR PERCENTA	AGE 73.44			DMV I	NTEREST			

DATE 12/31/14 TIME 17:30:25 USER CINDY

## VANCE COUNTY TAX COLLECTIONS REPORT ALL RGCDS BY UNIT/YEAR DEPOSIT DATE RANGE 12/01/2014 THRU 12/31/2014 YEAR RANGE 2000 THRU 2014

PAGE 5 PROG# CL2223A

REVENUE UNIT: 12 FIRE DISTRICT

YEAR	BEGINNING LEVY	ADDITIONS TO LEVY MTD	ADDITIONS YTD	DISCOUNTS AND RELEASES TO LEVY MTD	DISCOUNTS AND RELEASES YTD	ADJUSTED LEVY	COLLECTED MTD	COLLECTED YTD	ENDING BALANCE
2014	644,896.45	1,378.92	30,623.20	2,113.86	9,738.62	665,781.03	208,020.30	482,304.80	183,476.23
2013	34,565.48	20.27	452.50	88.44	824.23	34,193.75	1,620.67	16,606.47	17,587.28
2013	14,959.91	14.69	88.88	54.25	357.84	14,690.95	528.64	5,810.55	8,880.40
2011	6,326.29	10.76	36.06	31.27	359.12	6,003.23	169.21	1,844.47	4,158.76
2011	3,509.14		9.11	4.35	206.31	3,311.94	121.49	785.74	2,526.20
2010	2,093.86		9.11	2.94	190.14	1,912.83	68.04	369.07	1,543.76
2009	1,421.18	2.60	2.60	5.54	151.75	1,272.03	13.20	156.76	1,115.27
2008	1,323.00			1.21	104.70	1,218.30	26.20	112.52	1,105.78
2007	1,233.94			3.56	90.71	1,143.23	30.06	110.81	1,032.42
2006	1,226.10		2.20	3.65	79.51	1,148.79	1.53	67.11	1,081.68
	1,226.10				40.67	1,166.15	26.20	80.82	1,085.33
2004	246.64				22.51	224.13	26.20	55.77	168.36
2003	240.04								
2002									
2001			31,223.66	2,309.07	12,166.11	732,066.36	210,651.74	508,304.89	223,761.47
TOTAL		1,427.24	31,223.00				46.79	158.55	
CURRI							509.76	3,492.74	
	R INTEREST & COLLEC						556.55	3,651.29	
	INTEREST & COLLEC						2,631.44	26,000.09	
	PRIOR YEARS TAXES						211,208.29	511,956.18	
TOTA	TAXES & INTEREST	& COLLECTORS F	EES				211,200.27		
DISC	OVERIES TAXES & INT	EREST					211 200 20	511,956.18	
NET							211,208.29	311,750.10	
CURR	ENT YEAR PERCENTAGE	72.44			DMV II	NTEREST			

DATE 12/31/14 TIME 17:30:26 USER CINDY

# VANCE COUNTY TAX COLLECTIONS REPORT ALL RGCDS BY UNIT/YEAR DEPOSIT DATE RANGE 12/01/2014 THRU 12/31/2014 YEAR RANGE 2000 THRU 2014

PAGE 3 PROG# CL2223B

#### ASSESSMENT CODE: SWF SOLID WASTE

			ASSESS	MENT CODE: SWF	SOLID WASIE					
		ADDITIONS TO LEVY MTD	ADDITIONS YTD	RELEASES TO LEVY MTD	RELEASES YTD	ADJUSTED LEVY	COLLECTED MTD	COLLECTED YTD	ENDING BALANCE	
EAR B	EGINNING LEVY	10 PEAL WID			28,437.50	1,987,087.50	519,791.42	1,315,373.50	671,714.00	
014	1,978,200.00	4,822.50	37,325.00	5,460.00		149,479.11	5,498.49	42,658.12	106,820.99	
013	155,356.61	315.00	2,310.00	840.00	8,187.50	85,014.89	1,844.50	20,259.04	64,755.85	
012	89,214.89		630.00	420.00	4,830.00	52,794.97	1,039.30	11,180.28	41,614.69	
011	61,169.24	105.00	315.00	420.00	8,689.27	34,357.19	512.62	4,789.46	29,567.73	
010	36,407.19		102.50	307.50	2,152.50		118.69	1,350.84	14,165.64	
2009	17,156.48		102.50	102.50	1,742.50	15,516.48	102.50	4,264.85	14,544.92	
	19,892.24	205.00	205.00	410.00	1,287.47	18,809.77	220.61	565.00	10,676.67	
2008 	12,113.07			95.00	871.40	11,241.67		538.85	12,490.43	
2007 				270.00	630.00	13,029.28	90.00		10,292.35	
2006	13,659.28		90.00	180.00	720.00	10,814.17		521.82		
2005	11,444.17			75.00	225.00	7,313.75	81.17	231.17	7,082.58	
2004	7,538.75			75.00	75.00	375.00	75.00	150.00	225.00	
2003	450.00									
2002						75.00	75.00	75.00		
2001	75.00									
2000					57,848.14	2,385,908.78	529,449.30	1,401,957.93	983,950.85	
TOTAL	2,402,676.92	5,447.50	41,080.00	8,655.00	37,040.14		9,657.88	86,584.43		
TOTAL	PRIOR YEARS									
	NT YEAR PERCENTA	GE 66.19	_							

	NCDVA-2						N	ORT	ΉC	ARC	DLIN	A DI	VISIO	N OF	- VE	TERA	NS AF	FAIF	RS						
										P	CTIV	/ITIE	SREP	ORT	ING	FORM									
	County/District:	Vance #	<b>‡</b> 6											Month	h/Yea	2015 J	ANUAF	RY							
		Corre	esponder Out	nce				ohon			e Persor	1)	Written Action Take				Taken	n (claims & development)							
Date	Name	Faxes/E-mail	Written	Other	Telephone Calls & In Person	OEF/OIF 2003-Present	Gulf War 1990-1991	Vietnam 1964 -1975	Korea 1950-1955	WWII 1941-1946	Other/Peace Time	Widow/Other	4138-development and follow-up	Compensation	DIC	Appeals - NOD; Form 9	Veteran's Pension	Widow's Pension	.VR - 21-8416	Education and Scholarships	Department of Defense	Medical	North Carolina Benefits	Presentations and briefings	Miscellaneous
	Various	ш.	1	3	4	0	2			>		_>	4 7	0		٩	>	>	Ш	ш О		2		ЦΩ	<u> </u>
30-Dec	"		1	1	2						1														<del>-</del>
31-Dec	11		5	3	8						1			2				1							
2-Jan	11		4	1	5			1			1							'							1
5-Jan	п	1	7	5	12	1	1	6		1	·			2		1						2			2
6-Jan	п		6	2	8			3	1	2				1											
7-Jan	п			1	1					_							1								一
8-Jan	п		2	2	5	1	1	1		3				2	1										1
9-Jan	П	1	1	4	5		1	1			1											1			4
12-Jan	п		8	5	13		1	2		3	1			2											4
13-Jan	п		9	2	11		1	1	1	1	1			5											3
14-Jan	11	2	2	1	3		1															1			2
15-Jan	п		1	1	2					1				1				1							1
16-Jan	п		4	1	5		1		1													1	2		1
20-Jan	п		7	5	12		2	7		3	3			2								1	1		
21-Jan	п		4	3	7	1		2		1				2											5
22-Jan	П	1	9	4	13		1			3				1				1							2
23-Jan	П		1	1	2			1			1												1		
26-Jan	11		3	1	4			2						1									1		1
27-Jan	"		2	1	3			3						2											1
																			-						
	TOTAL		77	47	125	3	12	30	3	18	9	0	0	23	1	1	1	3	0	0	0	6	5		36

## Miscellaneous

### **APPOINTMENTS** February 2, 2015

Vance County Planning Board - 3 year term
Reappoint Thomas Shaw - appointed 09/2010

Ruth Brummitt - appointed 01/2009 Alvin Johnson - appointed 08/2010

<u>Farmers Market Advisory Committee - 3 year term</u> Appoint Frank Dillahunt and Angelique Clay to fill vacant positions See attached recommendation letter

PR6MX

#### **NC STATE UNIVERSITY**

College of Agriculture and Life Sciences

Vance County Center North Carolina Cooperative Extension 305 Young Street Henderson, NC 27536

TO: Vance County Board of Commissioners,

FROM: Paul McKenzie, Agricultural Extension Agent

RE: Farmers Market Advisory Board Membership

On behalf of County Extension Director Morris White, Farmers Market Manager Tracy Madigan, and myself, I am please to make the following recommendations for appointment to the Vance County Regional Farmers Market Advisory Board:

1. Mr. Frank Dillahunt, 919 Marrow Dr., Henderson, 27536

Mr. Dillahunt has been a long-term vendor at our farmers markets for a number of years, and has been a consistent presence at the new facility. He is a long-time Vance County resident and a strong supporter of Cooperative Extension's Small Farm Programs.

2. Mrs. Angelique Clay, 194 Erica Ln, Henderson, NC 27537

Mrs. Clay is a new vendor, but was also a consistent presence at the new facility during the 2014 season, selling quality crafts and hand-made soaps. Her soaps are now officially recognized through the NC Department of Agriculture and Consumer Services' "Got to Be NC" program. In addition to being a strong vendor at the Market, Mrs. Clay also volunteered her time and energy in support of the Market, such as organizing our first annual Handcrafted Holiday Market, and promoting the market through social media.

These two excellent nominees would replace Mr. Kermit Thompson, who after many years has "retired" from being a farmers market vendor, and Mr. David Hight, whose farming responsibilities in Warren County prevent his active participation. Note that Mr. Frank Hester will continue to serve, but will shift to a "General Ag Community" spot on the board.

Thank you for considering this request as we continue to build a strong and successful Farmers Market to serve the farmers and people of Vance County and the surrounding region.